

### Retrievals from GOMOS stellar occultation measurements using characterization of modeling errors

V. F. Sofieva, J. Vira, E. Kyrölä, J. Tamminen, V. Kan, F. Dalaudier, A. Hauchecorne, Jean-Loup Bertaux, D. Fussen, F. Vanhellemont, et al.

#### ▶ To cite this version:

V. F. Sofieva, J. Vira, E. Kyrölä, J. Tamminen, V. Kan, et al.. Retrievals from GOMOS stellar occultation measurements using characterization of modeling errors. 2022. hal-00510822v1

### HAL Id: hal-00510822 https://insu.hal.science/hal-00510822v1

Preprint submitted on 31 Mar 2022 (v1), last revised 28 Dec 2015 (v2)

HAL is a multi-disciplinary open access archive for the deposit and dissemination of scientific research documents, whether they are published or not. The documents may come from teaching and research institutions in France or abroad, or from public or private research centers. L'archive ouverte pluridisciplinaire **HAL**, est destinée au dépôt et à la diffusion de documents scientifiques de niveau recherche, publiés ou non, émanant des établissements d'enseignement et de recherche français ou étrangers, des laboratoires publics ou privés.

Atmos. Meas. Tech. Discuss., 3, 579–597, 2010 www.atmos-meas-tech-discuss.net/3/579/2010/ © Author(s) 2010. This work is distributed under the Creative Commons Attribution 3.0 License.



This discussion paper is/has been under review for the journal Atmospheric Measurement Techniques (AMT). Please refer to the corresponding final paper in AMT if available.

# Retrievals from GOMOS stellar occultation measurements using characterization of modeling errors

V. F. Sofieva<sup>1</sup>, J. Vira<sup>1</sup>, E. Kyrölä<sup>1</sup>, J. Tamminen<sup>1</sup>, V. Kan<sup>2</sup>, F. Dalaudier<sup>3</sup>, A. Hauchecorne<sup>3</sup>, J.-L. Bertaux<sup>3</sup>, D. Fussen<sup>4</sup>, F. Vanhellemont<sup>4</sup>, G. Barrot<sup>5</sup>, and O. Fanton d'Andon<sup>5</sup>

Received: 14 December 2009 - Accepted: 4 February 2010 - Published: 12 February 2010

Correspondence to: V. F. Sofieva (viktoria.sofieva@fmi.fi)

Published by Copernicus Publications on behalf of the European Geosciences Union.

#### **AMTD**

3, 579-597, 2010

#### Retrievals from GOMOS stellar occultation measurements

V. F. Sofieva et al.

Title Page

Abstract

Introduction

Conclusions

References

Tables

Figures













Full Screen / Esc

Printer-friendly Version



<sup>&</sup>lt;sup>1</sup>Earth observation, Finnish Meteorological Institute, Helsinki, Finland

<sup>&</sup>lt;sup>2</sup>Organization of Russian Academy of Sciences A.M. Obukhov Institute of Atmospheric Physics RAS, Moscow, Russia

<sup>&</sup>lt;sup>3</sup>LATMOS, Université Versailles Saint-Quentin; CNRS/INSU, Verrières-le-Buisson, France <sup>4</sup>Institut d'Aeronomie Spatiale de Belgique, Brussels, Belgium

<sup>&</sup>lt;sup>5</sup>ACRI-ST, Sophia-Antipolis, France

#### **Abstract**

In this paper, we discuss the development of the inversion algorithm for the GOMOS (Global Ozone Monitoring by Occultation of Star) instrument on board the Envisat satellite. The proposed algorithm takes accurately into account the wavelength-dependent modeling errors, which are mainly due to the incomplete scintillation correction in the stratosphere. The special attention is paid to numerical efficiency of the algorithm. The developed method is tested on a large data set and its advantages are demonstrated. Its main advantage is a proper characterization of the uncertainties of the retrieved profiles of atmospheric constituents, which is of high importance for data assimilation, trend analyses and validation.

#### 1 Introduction

The scintillations of stars observed through the Earth atmosphere in occultation experiments are caused by interaction of stellar light with air density irregularities generated mainly by small-vertical-scale gravity waves and turbulence. It was shown (Polyakov et al., 2001; Sofieva et al., 2009) that the scintillation is a nuisance for reconstructing chemical composition of the atmosphere from spectral stellar occultation measurements. In case of GOMOS measurements on board Envisat, the perturbations in the stellar flux caused by scintillations are corrected by using additional scintillation measurements by the fast photometer operating in the low-absorption wavelength region 646–698 nm,  $\lambda_{\rm red}$ =672 nm (Dalaudier et al., 2001; Sofieva et al, 2009). The applied scintillation correction assumes that light rays of different color pass through the same air density vertical structures, thus the signal perturbations at different wavelengths are identical after appropriate shifting and stretching caused by chromatic refraction. This hypothesis is always satisfied in vertical (in orbital plane) occultations and it is true for scintillations generated by anisotropic irregularities, practically for all obliquities. However, this hypothesis may be violated in oblique (i.e., off orbital plane) occultations if

#### **AMTD**

3, 579-597, 2010

#### Retrievals from GOMOS stellar occultation measurements



isotropic turbulence is well developed. Sofieva et al. (2009) have shown that the applied scintillation correction removes the significant part of perturbations in the recorded stellar flux caused by scintillations, but it is not able to remove scintillations that are generated by isotropic turbulence.

The remaining perturbations due to incomplete scintillation correction are not negligible. In oblique occultations of bright stars, the modeling errors at ~20-45 km (mainly caused by scintillation) can be comparable or even exceed the instrumental noise by a factor of 2÷3 (Sofieva et al., 2009, Fig. 9). Neglecting modeling errors obviously results in underestimated uncertainties of the retrieved profiles.

The GOMOS inversion from UV-VIS spectral measurements is split into two steps (Kyrölä et al., 1993, 2009). First, atmospheric transmission spectra  $T_{\rm ext}(\lambda, h)$  ( $\lambda$  being wavelength), which are corrected for scintillation and dilution effects, are inverted into horizontal column densities N for gases and optical thickness for aerosols, for every ray perigee (tangent) height h (spectral inversion). Then, for every constituent, the collection of the horizontal column densities at successive tangent heights is inverted to vertical density profiles (vertical inversion). Each GOMOS UV-VIS transmission spectrum contains 1416 spectral values in the wavelength range 250-675 nm, and one stellar occultation comprises 70–100 spectra at different tangent altitudes in the range of ~10-140 km. Vertical profiles of ozone, NO<sub>2</sub>, NO<sub>3</sub> and aerosol optical depth are retrieved from the UV-VIS spectrometer measurements. Since aerosol extinction spectrum is not known a priori, a second-degree polynomial model is used for the description of the aerosol extinction. The aerosol number density and two parameters that determine the wavelength dependence of aerosol extinction spectra are retrieved from GOMOS data. Due to non-orthogonality of cross-sections of Rayleigh scattering by air with the considered polynomial model of aerosol extinction, the air density is not retrieved from UV-VIS measurements by GOMOS. It is taken from ECMWF analysis data corresponding to occultation locations.

The GOMOS spectral inversion, which is performed for each tangent altitude separately, relies on the standard maximum likelihood method, which is equivalent to

#### **AMTD**

3, 579-597, 2010

#### **Retrievals from GOMOS** stellar occultation measurements

V. F. Sofieva et al.

Title Page

Introduction

References

**Figures** 

Close

**Abstract** 

**Tables** 

I◀

Back





Full Screen / Esc

Printer-friendly Version

minimization of the  $\chi^2$  statistics under the assumption of a Gaussian distribution of the measurement errors:

$$\chi^2 = (T_{\text{ext}} - T_{\text{mod}}(\mathbf{N}))^T \mathbf{C}^{-1} (T_{\text{ext}} - T_{\text{mod}}(\mathbf{N})), \tag{1}$$

where  $T_{\rm ext}$  is a vector of observed transmission spectra,  $T_{\rm mod}$  is a vector of modeled transmittances, and C is the covariance matrix of transmission errors. The minimization is performed using the Levenberg-Marguardt algorithm (Press et al., 1992). If we assume that the transmission errors are due to measurement noise only, i.e., C=C<sub>noise</sub>, the inversion (Eq. 1) is very fast, as  $\mathbf{C}_{\text{noise}}$  is diagonal.

The idea of an accounting the modeling errors is very simple: the covariance matrix of the transmission errors C can be presented as a sum of two matrices (provided errors are Gaussian):

$$\mathbf{C} = \mathbf{C}_{\text{noise}} + \mathbf{C}_{\text{mod}},\tag{2}$$

where the diagonal matrix  $C_{\text{noise}}$  corresponds to the measurement noise and  $C_{\text{mod}}$ corresponds to the modeling error. The incomplete scintillation correction is the dominating source of modeling errors in the stratosphere. These modeling errors are not correlated at different tangent altitudes, thus allowing the representation (Eq. 2). The scintillation correction errors result in wavelength-dependent perturbations in the transmission spectra, therefore  $\mathbf{C}_{mod}$  is essentially non-diagonal. Hereafter, we will refer to the inclusion of modeling errors as to the "full covariance matrix (FCM)" inversion. The main problems associated with this method are defining the covariance matrix of modeling errors and the efficient numerical solution of the minimization problem (Eq. 1), as the straightforward inversion of the non-diagonal matrix **C** (of a relatively large size) reduces significantly the numerical efficiency of the retrieval.

The paper is organized as follows. Section 2 briefly describes the characterization of modeling error, which is presented in detail in (Sofieva et al., 2009). A numerically efficient implementation of the "full covariance matrix" inversion method is presented in Sect. 3. Section 4 assesses the FCM method and demonstrates its advantages. A discussion and a summary conclude the paper.

#### **AMTD**

3, 579-597, 2010

#### Retrievals from GOMOS stellar occultation measurements

V. F. Sofieva et al.

Title Page

Introduction

References

**Figures** 

Close

**Abstract** Conclusions

**Tables** 

I◀

Back



Full Screen / Esc



#### 2 Parameterization of the modeling errors

As discussed by Sofieva et al. (2009), the main source of GOMOS modeling errors in the stratosphere (at altitudes ~20–50 km) is the incomplete scintillation correction. In this section, we briefly describe the parameterization of the scintillation correction error. A more detailed discussion of this parameterization, which includes a justification based on the theory of isotropic scintillation and illustrations based on statistical analyses of GOMOS residuals, can be found in (Sofieva et al., 2009).

In the proposed parameterization, the modeling (scintillation correction) error is assumed to be a Gaussian random variable with zero mean and covariance matrix  $\mathbf{C}_{\text{mod}}$ :

$$\mathbf{C}_{\text{mod}} = \left\{ c_{ij} \right\}, c_{ij} = \sigma_i \sigma_i B_{ij}, \tag{3}$$

where indices i and j denote the spectrometer pixels corresponding to wavelengths  $\lambda_i$  and  $\lambda_j$ , and  $\sigma$  is the amplitude and B is the correlation function of off-diagonal elements. The correlation function B is approximated by

$$B(\lambda_i, \lambda_i) = B_0(\xi) = \exp(-0.4|\xi|^{1.15}) J_0(1.5\xi). \tag{4}$$

Here  $J_0$  is the Bessel function of zero order and  $\xi$  is the ratio of the chromatic separation of rays corresponding to wavelengths  $\lambda_i$  and  $\lambda_i$ ,  $\Delta_{ch}(\lambda_i,\lambda_i)\sin\alpha$ , to the Fresnel scale  $\rho_F$ 

$$\xi = \frac{\Delta_{\text{ch}}(\lambda_i, \lambda_j) \sin \alpha}{\rho_F}. \tag{5}$$

In Eq. (5),  $\alpha$  is obliquity of an occultation, i.e. the angle between the direction of line of sight motion and the local vertical at the ray perigee point;  $\alpha$ =0° in vertical (in orbital plane) occultations,  $\alpha$  >0° in oblique (off orbital plane) occultations, with the limit  $\alpha$ =90° in case of purely horizontal occultations. For an illustration of these parameters, see Fig. 4 in (Sofieva et al., 2009). An example of the correlation function of the spectrometer pixels  $B(\lambda_j, \lambda_j)$  at 30 km is shown in (Sofieva et al., 2009, Fig. 7).

The amplitude of the scintillation correction error can be approximated as:

$$\sigma(z,\lambda,\alpha) = T_{\text{ext}}\sigma_{\text{iso}}(z,\lambda,\alpha)\sqrt{(1-b_{\text{ph\_sp}}B(\lambda,\lambda_{\text{red}}))},$$

$$583$$

#### **AMTD**

3, 579-597, 2010

#### Retrievals from GOMOS stellar occultation measurements

V. F. Sofieva et al.



Abstract

Introduction

Conclusions

References

Tables

Figures













Full Screen / Esc

Printer-friendly Version



where  $\sigma_{\rm iso}(z,\lambda,\alpha)$  is rms of isotropic scintillations (relative fluctuations of intensity) in spectrometer channels, and the term  $1 - b_{ph\_sp}B(\lambda,\lambda_{red})$  takes into account the influence of scintillation correction procedure. In Eq. (6),  $\sigma_{iso}(z,\lambda,\alpha)$  is parameterized as:

$$\sigma_{\rm iso}(z,\lambda,\alpha) = \sigma_0(z) \frac{\rho(z)}{\rho_0(z)} \sqrt{\frac{v_0}{v(\alpha)}} \left(\frac{\lambda}{\lambda_{\rm red}}\right)^{-1/3}.$$
 (7)

Here  $\sigma_0(z)$  is the "standard" profile of isotropic scintillation variance in the spectrometer channels, which was estimated using red photometer data ( $\lambda_{red}$ =672 nm) from all occultations of Canopus in 2003 with obliquity  $\alpha \sim 50^{\circ}$  by the method explained in (Sofieva et al., 2007), and  $\rho_0(z)$  is the average air density profile in the considered data set. The factors in Eq. (7) give the dependence of  $\sigma_{\rm iso}$  on wavelength  $\lambda$ , obliquity  $\alpha$  (via dependence of full ray velocity v in the phase screen on  $\alpha$ ) and the mean air density  $\rho(z)$ . In Eq. (6),  $b_{ph\_sp}$  is the ratio of isotropic scintillation variances of smoothed red photometer and spectrometer signals for  $\lambda_{red}$ =672 nm, which is parameterized as:

$$b_{\text{ph\_sp}} = \exp\left(-0.105 \left(\frac{\Delta_{\text{ch}}^{\text{ph}} \sin \alpha}{\rho_F}\right)^{1.5}\right),\tag{8}$$

where  $\Delta_{ch}^{pn}$  is the vertical chromatic shift for wavelength 672±25 nm, corresponding to the width of the red photometer optical filter.  $B(\lambda, \lambda_{red})$  is the correlation coefficient between the smoothed signal of the red photometer and spectrometer channels, which is defined in the same way as the correlation of spectrometer channels, (Eq. 4). The altitude and wavelength dependence of the amplitude of the scintillation correction error is illustrated by Fig. 8 in (Sofieva et al., 2009).

The proposed parameterization adjusts "automatically" the correlation and the mean amplitude of isotropic scintillations in spectrometer channels to the different measurement conditions (obliquity, altitude).

#### **AMTD**

3, 579-597, 2010

#### Retrievals from **GOMOS** stellar occultation measurements

V. F. Sofieva et al.

Title Page

**Abstract** Conclusions **Tables** 



Introduction

References

**Figures** 









Full Screen / Esc

Printer-friendly Version



### 3 A numerically efficient implementation of the "full covariance matrix" inversion method

In this section, we discuss numerically efficient implementing the "full covariance matrix" inversion method.

Since the correlation of off-diagonal elements depends on altitude, the covariance matrix of modeling errors has to be evaluated for each altitude. This evaluation can be optimized as follows. The main parameter used in the parameterization of scintillation correction error is the ratio of the chromatic separation  $\xi$  of rays corresponding to wavelengths  $\lambda_i$  and  $\lambda_j$  to the Fresnel scale  $\rho_F$ . The chromatic shift  $\Delta_{ch}(\lambda_i,\lambda_j)$  is proportional to the difference in standard refractivity  $c(\lambda_i) - c(\lambda_i)$  (Dalaudier et al., 2001):

$$\Delta_{ch}(\lambda_i, \lambda_j) = q(\lambda, z)D(z)\left(\varepsilon(\lambda_i) - \varepsilon(\lambda_j)\right) = q(\lambda, z)D(z)\varepsilon(\lambda_0)\frac{c(\lambda_i) - c(\lambda_j)}{c(\lambda_0)},\tag{9}$$

where q is refractive attenuation (dilution), D is the distance from the ray perigee point to the observation plane,  $\varepsilon$  is a refractive angle, and  $\lambda_0$  is a reference wavelength (for GOMOS,  $\lambda_0$ =500 nm is chosen). Therefore, neglecting the chromatic dependence of q,  $q(\lambda,z)\approx q(\lambda_0,z)$ ,  $\xi$  can be factorized into the altitude-dependent and wavelength-dependent terms:

$$\xi(\lambda, \lambda', z) = \frac{qD\varepsilon(\lambda_0)\sin\alpha}{c(\lambda_0)\sqrt{D/2\pi}} \left| \frac{c(\lambda_i) - c(\lambda_j)}{(\lambda_i \lambda_j)^{1/4}} \right| = K(z)X(\lambda_i, \lambda_j), \tag{10}$$

where  $K(z) = \frac{q(z)D(z)\varepsilon(\lambda_0,z)\sin\alpha}{c(\lambda_0)\sqrt{D(z)/2\pi}}$  and  $X(\lambda_i,\lambda_j) = \left|\frac{c(\lambda_i)-c(\lambda_j)}{(\lambda_i\lambda_j)^{1/4}}\right|$ . Only the factor K(z) needs to be calculated separately for each tangent altitude, while  $X(\lambda_i,\lambda_j)$  can be pre-computed for each wavelength pair.

Once the "full" covariance matrix  $\mathbf{C} = \mathbf{C}_{\text{noise}} + \mathbf{C}_{\text{mod}}$  has been calculated, it is used in Levenberg-Marquardt iterations. At each step, the iteration involves solving the

#### **AMTD**

3, 579-597, 2010

#### Retrievals from GOMOS stellar occultation measurements

V. F. Sofieva et al.

Title Page

Abstract

Introduction

Conclusions

References

Tables

Figures

I∢







Back



Full Screen / Esc

Printer-friendly Version



linearized normal equations, which have the form:

$$(J^T \mathbf{C}^{-1} J + \gamma \mathbf{I}) \Delta \mathbf{N} = J^T \mathbf{C}^{-1} (T_{\text{ext}} - T_{\text{mod}}(\mathbf{N}^j)). \tag{11}$$

Here  $N^j$  is the current iterate of horizontal column densities with  $\Delta N = N^{j+1} - N^j$ , J is the Jacobian corresponding to  $T_{\text{mod}}(N)$  evaluated at  $N^j$ , and  $\gamma$  is the parameter chosen at each step in order to ensure convergence (Press et al., 1992).

The most straightforward way to implement the modeling error is to compute the inverse of **C** and substitute it into Eq. (11). However, this approach is numerically inefficient, and it cannot fully exploit the sparsity of **C**. The sparsity of **C** depends on altitude and on obliquity: above ~42 km and below ~20 km, the number of zero elements exceeds 90% (it is advantageous also to truncate very small elements to zero, in order to enhance sparsity of **C**). The non-linear optimization can be made efficient using numerical methods in linear algebra. One approach is described below.

The covariance matrix  $\mathbf{C}$  is positively definite and symmetric, therefore it allows the Cholesky decomposition  $\mathbf{C} = \mathbf{L} \mathbf{L}^T$ . This can be used in iterations: we define vectors  $\mathbf{u}$  and  $\mathbf{W}$  as

$$Lu = T_{\text{ext}} - T_{\text{mod}}(N^{j})$$

$$LW = J(N^{j})$$
(12)

and find them at each step. The normal equation becomes:

$$(\mathbf{W}^T \mathbf{W} + \gamma \mathbf{I}) \Delta \mathbf{N} = \mathbf{W}^T \mathbf{u} \tag{13}$$

and the objective function equals

$$\chi^2 = \mathbf{u}^\mathsf{T} \mathbf{u} \,. \tag{14}$$

The main advantage of this approach is its numerical efficiency: computing the factorization is considerably faster than computing the inverse matrix, and the Cholesky factor **L** has almost the same sparsity as **C**. Consequently, the computations required

#### **AMTD**

3, 579–597, 2010

#### Retrievals from GOMOS stellar occultation measurements

V. F. Sofieva et al.

Title Page

Abstract Introduction

Conclusions References

Tables Figures

I ◀ ▶I

Back

Full Screen / Esc

Close

Printer-friendly Version



in the iteration can be implemented with sparse linear algebra. Since **L** is lower triangular, finding W and u from Eq. (12) is not slower than multiplying by  $C^{-1}$ . Compared to the straightforward method using an explicit inverse matrix (which cannot be considered as a feasible option, of course), the Cholesky-based approach can decrease the time spent in the main computations (inverting or factorizing the covariance matrix and performing the Levenberg-Marquardt iteration) by up to 80%.

#### 4 Assessment of FCM inversion

The FCM inversion was first implemented and tested using the GOMLAB modeling environment developed at Finnish Meteorological Institute, and it was implemented later into the GOMOS prototype processor GOPR v. 7.0 (see also Sect. 4).

The effect of including modeling errors into the inversion is illustrated in Fig. 1, first for the individual occultation of Sirius at the orbit 7673. It is known that the quality of inversion can be characterized with the normalized  $\chi^2$  statistics  $\chi^2_{\text{norm}} = \frac{\chi^2}{M-P}$ , where  $\chi^2$  is defined by Eq. (1), M is the number of measurements and P is the number of retrieved parameters. If the model describes well the experimental data and the measurement errors are properly defined,  $\chi^2_{\text{norm}} \approx 1$ . If the modeling errors are ignored (i.e., the covariance matrix is taken  $\mathbf{C} = \mathbf{C}_{\text{noise}}$ ),  $\chi^2_{\text{norm}}$  can significantly exceed the value 1 in oblique occultations of bright stars; this indicates underestimation of the uncertainty of the retrieved densities. This is the case for the occultation shown in Fig. 1 (blue line). Inclusion of modeling errors reduces dramatically the  $\chi^2_{\text{norm}}$  values (Fig. 1, red line). The second immediate observation is that the retrieved horizontal column density profiles are smoother for the "full covariance matrix" inversion, especially those of NO<sub>2</sub> and NO<sub>3</sub>.

#### **AMTD**

3, 579-597, 2010

#### Retrievals from GOMOS stellar occultation measurements

V. F. Sofieva et al.

Title Page **Abstract** Introduction Conclusions References **Tables Figures** I◀ Back Close Full Screen / Esc Printer-friendly Version Interactive Discussion



The features observed for the considered occultation of Sirius are common for oblique occultations of bright stars. Figure 2 shows the  $\chi^2_{norm}$  values for four sets of successive oblique occultations of the brightest stars Sirius and Canopus. The information about these data sets is collected in Table 1. The GOMOS successive occultations of 5 a certain star are located at approximately the same latitude, and they are carried out at approximately the same local time. The values of  $\chi^2_{\text{norm}}$  dramatically decrease when modeling errors are taken into account (FCM method). They become close to the ideal value  $\chi^2_{\text{norm}}$ =1. This indicates that the parameterization of scintillation correction errors proposed in (Sofieva et al., 2009) properly describes the main source for modeling errors at altitudes ~20-50 km.

For characterization of smoothness of the retrieved horizontal column density profiles, we consider the profile fluctuations  $\delta N = N - \langle N \rangle$ . The mean profile  $\langle N \rangle$  is obtained by smoothing the original profiles with a rectangular window with the cut-off scale of 3 km. The altitude range was divided into segments of 5 km overlapping by 1 km. For each set of occultations, we computed rms of line density fluctuations  $\delta N$  inside each altitude segment. Rms fluctuations of the retrieved horizontal column density profiles are presented in Fig. 3, for retrievals without modeling error accounted in the inversion (blue lines) and for FCM inversion (red lines). The horizontal column density profiles become significantly smoother if the modeling errors are included into the inversion. The smoothing effect is associated with the correlation of measurement uncertainties, which is inherently taken into account in the FCM inversion (note that this is not regularization). The large unrealistic fluctuations in NO<sub>2</sub> and NO<sub>3</sub> profiles due to incomplete scintillation correction were noticed already in the first GOMOS data. In the current operational GOMOS retrievals (the IPF 5.0 processor), a variant of DOAS (differential optical absorption spectroscopy) method, so called Global DOAS Iterative method (Hauchecorne et al., 2005; Kyrölä et al., 2009) is applied after the spectral inversion for NO<sub>2</sub> and NO<sub>3</sub>. The application of Global DOAS iterations allows removal unphysical fluctuations in NO<sub>2</sub> and NO<sub>3</sub> profiles. The smoothness of profiles from operational retrievals are shown by green lines in Fig. 3. As observed, the smoothness of NO<sub>2</sub>

#### **AMTD**

3, 579-597, 2010

#### **Retrievals from** GOMOS stellar occultation measurements

V. F. Sofieva et al.

Title Page

Introduction

References

**Figures** 

Close





and NO<sub>3</sub> profiles in the "full covariance matrix" inversion is comparable to that obtained with the Global DOAS Iterative inversion. This highlights the importance of the correct characterization of modeling errors in the retrievals.

The proximity of  $\chi^2_{\rm norm}$  to 1 in the FCM inversion indicates that the characterization of the modeling errors is close to reality. At the same time, this ensures that the estimated accuracy of the retrieved profiles is close to reality. The GOMOS spectral inversion is followed by the vertical inversion aimed at reconstruction of local density profiles from the collection of horizontal column densities (Kyrölä et al., 2009; Sofieva et al., 2004). The vertical inversion is slightly noise-amplifying (i.e., the fluctuations existing in horizontal column density profile are enhanced after the vertical inversion) (Sofieva et al., 2004). An improved smoothness of the horizontal column density profiles obtained with FCM method is very advantageous therefore. In GOMOS processing, the Tikhonovtype regularization is applied in the vertical inversion for its stabilization (Tamminen et al., 2004; Sofieva et al., 2004). Figure 10 in Sofieva et al. (2009) shows the uncertainty estimates for the retrieved GOMOS ozone profiles, which include the characterization of scintillation correction errors. In this paper, we discuss the changes in error estimates due to including the modeling errors in the inversion. Figure 4 shows error estimates for local densities of O<sub>3</sub>, NO<sub>2</sub>, NO<sub>3</sub> and aerosols with ignored and included modeling errors in the inversion. If the modeling errors are ignored, the uncertainty of the retrieved profiles can be significantly underestimated for oblique occultations of bright stars. For such occultations, the underestimation in uncertainty can achieve up to 1-2% for ozone, 2% for NO<sub>2</sub>, 40 % for NO<sub>3</sub> and 15% for high-altitude aerosols (for aerosols below 20-25 km, the underestimation is significantly smaller, up to 7%). The altitude range of increased uncertainty corresponds to the range where the adverse influence of scintillation correction error is maximal. This range depends on constituent due to the influence of the wavelength-dependent scintillation correction error on spectral features of different constituents.

#### **AMTD**

3, 579-597, 2010

#### **Retrievals from** GOMOS stellar occultation measurements

V. F. Sofieva et al.

Title Page







For dimmer stars, the percentage of modeling errors in the total error budget is smaller, therefore the underestimation of the resulting uncertainty of the retrieved profiles is less remarkable. For vertical occultations, where the scintillation correction works nearly perfectly, including the modeling errors via FCM is not important (how-<sup>5</sup> ever, such occultations constitute a small percent of the GOMOS data).

#### Discussion and summary

25

We have discussed inclusion of the modeling errors into the GOMOS inversion. For GOMOS, the main source of modeling errors at altitudes ~20-50 km is the incomplete scintillation correction. The parameterization of scintillation correction errors proposed in (Sofieva et al., 2009), which adjusts "automatically" the magnitude and correlation of the modeling errors to different occultation geometry, allows accurate quantifying modeling errors in this altitude range. While accounting the modeling errors, the inversion procedure based on non-linear minimization has to be optimized. The numerical efficiency is of high importance in the processing of satellite data, due to their large amount.

Our paper presents the algorithm for numerically efficient processing of GOMOS data, with modeling errors taken into account. It is based on using the Cholesky factorization and the subsequent change of variables. The "full covariance matrix" inversion was successfully implemented and tested on a large data set. Compared to the inversion without modeling errors, the following changes in inversion statistics and results are observed:

1. Dramatic changes in normalized  $\chi^2$  values: from  $\chi^2_{norm} \sim 20-50$  in oblique occultations of bright stars to  $\chi^2_{norm} \sim 1-2$ , at altitudes 20–50 km. This ensures that the applied parameterization of scintillation correction errors proposed in (Sofieva et al., 2009) adequately describes the main source of modeling errors for altitudes ~20-50 km. At the same time, this allows us to expect that the uncertainties of retrieved profiles are characterized properly.

#### **AMTD**

3, 579-597, 2010

#### **Retrievals from GOMOS** stellar occultation measurements

V. F. Sofieva et al.

Title Page **Abstract** Conclusions **Tables** Back



Introduction

References

**Figures** 







Printer-friendly Version



- 2. The horizontal column density profiles are smoother if the "full covariance matrix" inversion is applied, especially for NO<sub>2</sub> and NO<sub>3</sub>. This feature is advantageous for the GOMOS processing, as the subsequent vertical inversion is slightly noiseamplifying. The smoothness of NO<sub>2</sub> and NO<sub>3</sub> profiles becomes comparable to that obtained with the Global DOAS Iterative inversion (the current operational GOMOS processing).
- 3. Significant increase of error bars (compared to the case of neglecting modeling errors) for oblique occultations of very bright stars is observed.

The main advantage of the "full covariance matrix" inversion is the proper characterization of the uncertainty of retrieved profiles. This feature is of high importance, especially for validation, data assimilation and for time series analyses. The inversion method described in our paper is already implemented in next version of the GOMOS prototype processor (GOPR v.7), and it is planned to be used for future reprocessing of GOMOS data.

Acknowledgements. The work has been supported by ESA (ESRIN ESL Contract N° 21091/07/I-OL covering the GOMOS Software maintenance and evolution and support to CAL/VAL operations, led by ACRI-ST, with FMI, LATMOS, and IASB as Expert Support Laboratories partners). The work of V. Sofieva was supported by the Academy of Finland. The work of V. Kan was supported by RFBR grant 09-05-00180.

#### References

Dalaudier, F., Kan, V., and Gurvich, A. S.: Chromatic refraction with global ozone monitoring by occultation of stars, I, Description and scintillation correction, Applied Opt., 40, 866-877, 2001.

Hauchecorne, A., Bertaux, J.-L., Dalaudier, F., et al.: First simultaneous global measurements of nighttime stratospheric NO2 and NO3 observed by Global Ozone Monitoring by Occultation of Stars (GOMOS)/Envisat in 2003, J. Geophys. Res., 110(D18), D18301, doi:10.1029/2004JD005711. 2005.

#### **AMTD**

3, 579-597, 2010

#### **Retrievals from GOMOS** stellar occultation measurements

V. F. Sofieva et al.

Introduction

References

**Figures** 

Close



- Kyrölä, E., Sihvola, E., Kotivuori, Y., Tikka, M., Tuomi, T., and Haario, H.: Inverse theory for occultation measurements: 1. Spectral inversion, J. Geophys. Res., 98, 7367–7381, 1993.
- Kyrölä, E., Tamminen, J., Sofieva, V. F., et al.: GOMOS retrieval algorithms, GOMOS special issue, 2009.
- Polyakov, A., Yu., V., Timofeev, M., Gurvich, A. S., Vorob'ev, V. V., Kan, V., and Yee, J.-H.: Effect of Stellar Scintillations on the Errors in Measuring the Ozone Content of the Atmosphere, Izv., Atm. Ocean. Phys., 37(1), 51–60, 2001 (English translation).
  - Press, W. H., Teukolsky, S. A., Vetterling, W. T., and Flannery, B. P.: Numerical Recipes in FORTRAN, The Art of Scientific Computing, Clarendon Press, Oxford, 1992.
- Sofieva, V. F., Tamminen, J., Haario, H., Kyrölä, E., and Lehtinen, M.: Ozone profile smoothness as a priori information in the inversion of limb measurements, Ann. Geophys., 22, 3411–3420, 2004,
  - http://www.ann-geophys.net/22/3411/2004/.

15

- Sofieva, V. F., Kyrölä, E., Hassinen, S., et al.: Global analysis of scintillation variance: Indication of gravity wave breaking in the polar winter upper stratosphere, Geophys. Res. Lett., 34, L03812. doi:10.1029/2006GL028132. 2007.
- Sofieva, V. F., Kan, V., Dalaudier, F., Kyrölä, E., Tamminen, J., Bertaux, J.-L., Hauchecorne, A., Fussen, D., and Vanhellemont, F.: Influence of scintillation on quality of ozone monitoring by GOMOS, Atmos. Chem. Phys., 9, 9197–9207, 2009,
- http://www.atmos-chem-phys.net/9/9197/2009/.

  Tamminen, J., Kyrölä, E., and Sofieva, V.: Does a priori information improve occultation measurements?, in: Occultations for Probing Atmosphere and Climate, edited by: Kirchengast, G., Foelshe, U., and Steiner, A., Springer Verlag, 87–98, 2004.

#### **AMTD**

3, 579–597, 2010

#### Retrievals from GOMOS stellar occultation measurements




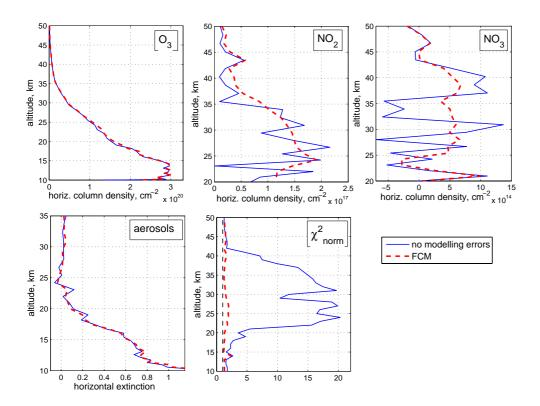
 Table 1. GOMOS occultations selected for the statistical analyses.

Set number	Star	Orbit range	Number of occultations	Obliquity, deg	Approximate latitude	Dates
1	Canopus	12926-12980	53	12	32° S	Aug 2004
2	Sirius	7622-7694	54	25	66° S	Aug 2003
3	Canopus	14 336-14 365	30	42	25° N	Nov 2004
4	Sirius	9075-9115	30	75	73° N	Nov 2003

3, 579-597, 2010

# Retrievals from GOMOS stellar occultation measurements

Title Page					
Abstract	Introduction				
Conclusions	References				
Tables	Figures				
I⁴	M				
•	•				
Back	Close				
Full Screen / Esc					
Printer-friendly Version					
Interactive Discussion					

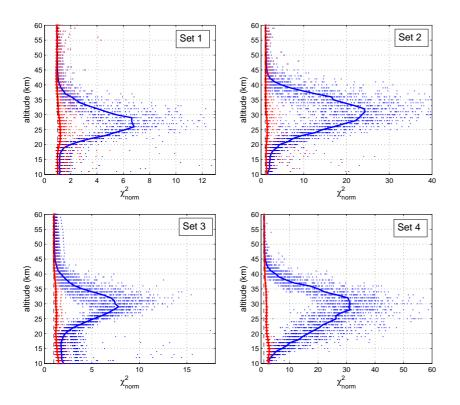


**Fig. 1.** Retrieval results for occultation of Sirius at the orbit 7673 ( $\alpha$ =23°, 19 August 2003, under ray perigee point 65° S 58° W). Blue lines: modeling errors are ignored ( $\mathbf{C}=\mathbf{C}_{\text{noise}}$ ), red lines: FCM inversion. The inversion has been performed with the GOMLAB modeling environment. The black dashed line in the subplot for  $\chi^2$  indicates  $\chi^2_{\text{norm}}=1$ .

3, 579-597, 2010

#### Retrievals from GOMOS stellar occultation measurements





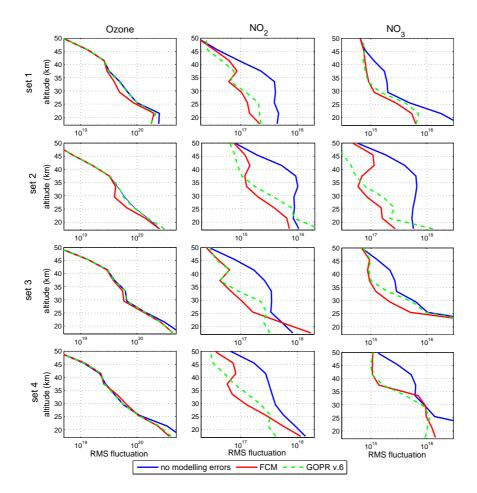
**Fig. 2.**  $\chi^2$  in retrievals. Blue: modeling errors are ignored, red: "full covariance matrix "inversion". Dots: values in individual occultations, bold lines indicate median values for the sets. The black dashed lines indicate  $\chi^2_{\text{norm}} = 1$ .

3, 579-597, 2010

# Retrievals from GOMOS stellar occultation measurements







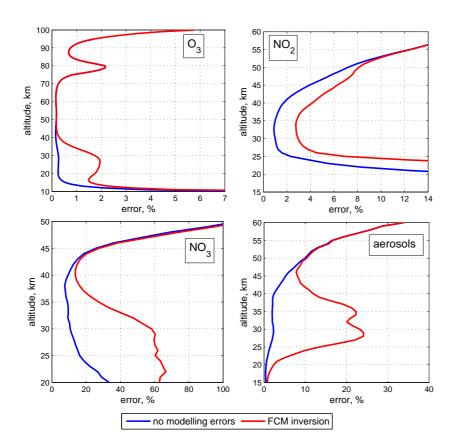
**Fig. 3.** Rms of horizontal column density fluctuations for different processing methods. Left column: ozone, middle column:  $NO_2$ , right column:  $NO_3$ . The rows correspond to the data sets (Table 1), which are indicated in the figure.

3, 579-597, 2010

#### Retrievals from GOMOS stellar occultation measurements

V. F. Sofieva et al.





**Fig. 4.** Error estimates of local densities, for cases of ignored modeling errors and FCM inversion. The measurements from the set 2 (Table 1) were used for the analysis.

3, 579-597, 2010

#### Retrievals from GOMOS stellar occultation measurements

V. F. Sofieva et al.

