

Effect of organic amendments on the mobility of trace elements in phytoremediated techno-soils: role of the humic substances

Nour Hattab, Maryline Soubrand-Colin, Régis Guégan, Mikael Motelica-Heino, Xavier Bourrat, O. Faure, J.L. Bouchardon

▶ To cite this version:

Nour Hattab, Maryline Soubrand-Colin, Régis Guégan, Mikael Motelica-Heino, Xavier Bourrat, et al.. Effect of organic amendments on the mobility of trace elements in phytoremediated techno-soils: role of the humic substances. Environmental Science and Pollution Research, 2014, 21 (17), pp.10470-10480. $10.1007/\mathrm{s}11356\text{-}014\text{-}2959\text{-}8$. insu-01019304

HAL Id: insu-01019304 https://insu.hal.science/insu-01019304

Submitted on 18 Mar 2016

HAL is a multi-disciplinary open access archive for the deposit and dissemination of scientific research documents, whether they are published or not. The documents may come from teaching and research institutions in France or abroad, or from public or private research centers. L'archive ouverte pluridisciplinaire **HAL**, est destinée au dépôt et à la diffusion de documents scientifiques de niveau recherche, publiés ou non, émanant des établissements d'enseignement et de recherche français ou étrangers, des laboratoires publics ou privés.



Effect of organic amendments on the mobility of trace elements in phytoremediated techno-soils: role of the humic substances

N. Hattab^{1,2*}, M. Soubrand³, R. Guégan¹, M. Motelica-Heino¹, X. Bourrat⁴, O. Faure⁵ and J.L. Bouchardon⁵

- ¹ISTO. UMR 6113 CNRS University of Orléans, France.
- ²Laboratory of Soil Science, Faculty of Agriculture, University of Damascus, Damascus, Syria
- ³University of Limoges, GRESE EA 4330. 123 avenue Albert Thomas. 87060 Limoges. France
 - ⁴BRGM, French Geological Survey, 3 avenue Claude Guillemin, BP 36009, 45060 Orléans cedex 2
 - ⁵Laboratoire des Procédés en Milieux Granulaires. UMR 5148 CNRS Ecole des Mines de St-Etienne. St-Etienne. France

Abstract

The efficiency of aided phytostabilization using organic amendments such as ramial chipped wood (RCW) and composted sewage sludge (CSS) was studied on contaminated techno-soils, on nine experimental plots. The objective was to characterize the role of fulvic (FA) and humic acids (HA) on the mobilization of trace elements, specifically As, Cu, Mo, Pb and Zn.

Results showed that the addition of CSS increased the total organic carbon and nitrogen content more than with RCW and as a result, the C/N ratio in the CSS soil was higher than in the RCW and non-amended (NE) soil, reflecting the high decomposition of soil organic matter in the CSS soil compared with the other soils. The RCW and CSS amendments increased the hydrogen index values and the oxygen index values compared with the NE soil, especially for the soil treated with CSS which contained more aliphatic than aromatic compounds. The addition of CSS to the techno-soil significantly increased the percentage of C_{org} associated with the HA fractions compared with the RCW and NE soils. The soil amended with CSS showed the highest E_4/E_6 ratio and the lowest E_2/E_3 ratio of FA. Zn and As were more abundant in the FA fraction than in the HA fraction, whereas Pb, Cu and Mo were more associated to HA than to FA in the treated and untreated soils, which may explain the difference in their mobility and availability.

Key words: Contaminated techno-soil, Trace element, Humic acid, Fulvic acid, Mobility.

1. Introduction

32

44

45

³³ 46

⁴² ⁴³ 50

53

54

57

21 402223 41

35

Techno-soil is a soil "whose properties and function are dominated by technical human activity as evidenced by either a substantial presence of artifact" (WRB, 2006). Moreover, all techno-soils are not necessary contaminated by inorganic or organic contaminants. The pollution of anthropogenic soils with a high concentration of trace elements is more problematic than for other types of soils as the properties of these techno-soils change over time, making handling more difficult (Kelly et al. 1996). Moreover they present a real risk for human health and especially for children's health (De Burbure et al. 2006).

The contamination of a techno-soil with trace elements requires special soil-management techniques to limit the trace element solubility and thus plant availability. Among remediation techniques, phytoremediation has attracted attention as it is a low-cost and ecologically sustainable alternative to physicochemical methods, can be applied to large areas, and is accepted by local populations (Mench et al. 2010). Aided phytostabilization is a phytoremediation technique that is recognized as a potentially costeffective and ecologically sound approach to the containment of trace element-polluted soils and mine tailings. Its principal objective is to reduce the mobility, ecotoxicity, and dispersion of metals/metalloids through the environment (Mendez and Maier, 2008; Ginocchio et al. 2007; Mench et al. 2010). Aided phytostabilisation requires the incorporation of both plant species and organic or inorganic amendments that are appropriate for the type of contamination in order to immobilize trace elements such as metals/metalloids and reduce their availability in these soils (Mendez and Maier 2008; Berti and Cunningham 2000) and to restore the physical, chemical and biological properties of contaminated soils (Mench et al. 2000; Bolan et al. 2003; Pérez de Mora et al. 2005; Raicevic et al. 2005; Kumpiene et al. 2006, 2008). Several mineral and organic amendments such as lime, coal fly ashes, phosphates, red muds, compost, biosolids, iron grit and Fe/Mn/Al oxides can improve phytostabilization and the production of plant-based feedstock through the decrease in the solubility, leaching and bioavailability of trace elements (Lombi et al. 2002; Bolan et al. 2003; Brown et al. 2004; Geebelen et al. 2003; Basta et al. 2004; Kumpiene et al. 2008; Mench et al. 2010). This reduction is achieved via various complex processes, e.g. adsorption onto mineral surfaces, formation of stable compounds with organic ligands, surface precipitation and ion exchange (Kumpiene et al. 2008; Ahmad et al. 2011).

49 80

81

The addition of organic matter amendments such as compost, manure or various organic wastes with the plants is a common practice for the remediation of contaminated soils. The effect of organic matter amendments on trace element bioavailability depends on the nature of the organic matter, its microbial degradability, salt content and effects on soil pH and redox potential as well as on the particular soil type and metals concerned (Walker et al. 2003, 2004). Organic amendments may contain a high proportion of humified organic matter, which has a large capacity to interact with metal ions and mobilize or immobilize trace elements through the formation of more or less stable complexes. The formation of these insoluble metal compounds reduces their mobility through the soil profile and the pool available for biota (Geebelen et al. 2003). The characteristics of humus fractions have proven useful in the interpretation of organic matter dynamics in soil. There is an extensive literature on the characterization of humic substances (Abbt-Braun and Frimmel, 1999; Gondar et al. 2005; Shirshova et al. 2006) and on the binding of metals to HS, mainly concerning laboratory experiments with humic or fulvic fractions purified from water or soil (Vaca-Paulín et al. 2006; Gondar et al. 2006; Doig and Liber 2007; Evangelou et al. 2007). The ability of HS to react with trace elements has long been recognized (Wu et al. 2002; Clemente and Bernal, 2006; Evangelou et al. 2007). Humic substances have the capacity to control the behavior of trace elements in the environment. However the reactions between trace elements and humic substances are highly complex and depend on the trace element itself, the humic material and pH. There are two possible outcomes of humic-metal binding: (i) metal ions may form soluble organic complexes with the potential to contaminate groundwater and to retain the metal in soil solution; and (ii) insoluble complexes can form and result in a reduction in bioavailability and consequently, in the ecotoxicity of the metals (Logan et al. 1997).

In the present work we assess the role of humic substances (Humic acid and Fulvic acid) extracted from two different organic soil amendments - composted sewage sludge and fresh ramial chipped wood - and from a untreated soil on the mobility of several trace elements in metallurgical techno-soils treated by aided phytostabilisation.

2. Materials and methods

2.1. Site description and experimental design

The studied site is a metallurgical landfill (Industeel-Loire; 45°32' N; 4°38'E) located near Lyon.

 France. It is located behind a steel and iron factory which is still in operating. The site was used from about 1850 to 2001 to dispose of foundry waste, slag, fire-bricks, and other by-products from the industrial process, such as more or less hydrated lime. It extends over nearly 15 ha and is 8 to 10 m thick. The soil ("foundry technosol" type) is highly contaminated with iron (Fe) and different metals used in various alloys: mainly molybdenum (Mo), arsenic (As), copper (Cu), lead (Pb) and zinc (Zn). This site is part of a French network of contaminated sites ("SAFIR" network. http://www.safir-network.com) and is partly dedicated to research into contaminant transfer, the biological impact of pollution and remediation technologies.

In this context, the efficiency of aided phytostabilization using organic amendments was studied on nine 50 m² (5 m X 10 m) experimental plots. Plots were prepared in December 2009 by shallow ploughing (10 to 15 cm depth) and they were enriched using the following materials: (1) ramial chipped wood (RCW) applied on approx. 500 m³/ha (3 plots), (2) composted sewage sludge (CSS) applied on approx. 120t DM/ha (3 plots) and (3) no organic enrichment (NE) (3 plots). An extensive pedo-geochemical characterization of the different plots was performed in March 2010, i.e. four months after preparation of the plots.

The soils were air-dried and sieved to < 2mm. The main pedological characteristics of the soils studied (taken at 0-20 cm depth), and their chemical composition are given in table 1. The soil pH was measured in 1:2.5 soil: water suspension using a glass electrode pH meter (NF ISO 10390 procedure (AFNOR, 1994)). Total organic carbon (TOC) was determined in the soil samples by Rock-Eval pyrolysis. Total N contents were determined using a Fisons Instruments (Crawley. UK) elemental analyzer model EA 1108. The cation exchange capacity (CEC) was determined by the Metson method at pH=7. Particle size distribution of the <2 mm fraction was determined by sieving and using the pipette method. Extraction of the major and metallic elements was performed using hydrofluoric (HF) and perchloric (HClO₄) acids, according to the NF X 31-147 procedure. The contents of major and metallic elements in various extracts were measured by inductively coupled plasma optical emission spectrometry (ICP-OES) using a Horiba Jobin-Yvon apparatus.

2.2. Characterization of soil organic matter by Rock-Eval pyrolysis

Rock-Eval pyrolysis (Vinci Technologies, Rock-Eval 6 Turbo, France) is used to identify the type and maturity of organic matter (Béhar et al. 2001; Disnar et al. 2003; Sebag et al. 2006). This technique can be applied to soils (Di Giovanni et al. 1998). The analysis comprised 2 steps. First, pyrolysis under nitrogen

24 ²⁵**123** 26 ²⁷₂₈**124**

²⁹ 30**125** 31

32**126** 33

34127

³⁶128 38 39**129**

40 41130 42

43131 44

⁴⁵132 46 ⁴⁷₄₈133

49 50**134** 51

52**135** 53

⁵⁴136 55 56

⁵⁹60**138**

adsorption of hydrocarbon is maintained at 200 °C for 5 min. Then cracking occurs between 200 and 650 °C at 30 °C min⁻¹.

In summary, the four basic parameters obtained by pyrolysis are as follows: S_1 = the amount of free hydrocarbons in the sample (in milligrams of hydrocarbon per gram of sample); S_2 = the amount of hydrocarbons generated through thermal cracking of nonvolatile organic matter; S_3 = the amount of CO_2 (in milligrams CO₂ per gram of sample) produced during pyrolysis of kerogen. S₃ is an indication of the amount of oxygen in the kerogen and is used to calculate the oxygen index; T_{max} = the temperature at which the maximum release of hydrocarbons from cracking of kerogen occurs during pyrolysis (T_{max} is an indication of the stage of maturation of the organic matter).

The type and maturity of organic matter in our soils was characterized from Rock Eval pyrolysis data using the following parameters: $HI = hydrogen index (HI = [100 \times S_2]/TOC)$. This parameter is used to characterize the origin of organic matter. Marine organisms and algae, in general, are composed of lipid- and protein-rich organic matter, where the ratio of H to C is higher than in the carbohydrate-rich constituents of land plants. OI = oxygen index (OI = $[100 \times S_3]/TOC$) is a parameter that correlates with the ratio of O to C, which is high for polysaccharide-rich remains of land plants and inert organic material (residual organic matter) encountered as background in marine sediments. OI values range from near 0 to ~150.

Total organic carbon (TOC) was determined in the soil samples by Rock-Eval pyrolysis. This instrument uses a ramped temperature pyrolysis technique in which a small amount of sample (70 -100 mg) is heated in an inert atmosphere (helium or nitrogen) and also combusted with air to obtain several key geochemical parameters such as the total organic carbon (TOC).

In the present work a small amount of sample (70 -100 mg) is heated with a precision over 0.5 mg in an inert atmosphere (helium or nitrogen) and also combusted with air to obtain several key geochemical parameters. Only the TOC and HI vs OI were considered as the main parameters, following the original work by Van Krevelen (1950).

2.3. Extraction and characterization of humic substances (HS)

One hundred grams of each soil sample was extracted with 500 ml of 0.5 N NaOH (Schnitzer and Schuppli 1989). The humic and fulvic acids used were extracted following the procedure given in Holtzclaw

6₇142 8₉143

²⁶₂₇**151**

157

et al. (1976). The mixture was stirred for 17 h under N_2 gas. Humic acids were precipitated with 6 M HCl (pH= 1) and separated by centrifugation (3000 rpm, 15 min). The TOC of each solution was determined by hot catalytic combustion (Teckmar – Dohrman Phoenix 8000).

Total metal contents in FA and in the mixture of FA+HA were determined by HR-ICP-MS (Element 2. Thermofischer. Waltham. USA) using a Twinna bar cyclonic spray chamber with a Micromist nebulizer (Glass Expansion, Melbourne, Australia) for As, Cu, Mo, Pb and Zn.

The ultraviolet-visible (UV-vis) is an instrumental technique used to identify the functional groups present in organic compounds by measuring their absorption of infrared radiation over a range of frequencies. The absorption pattern is then compared to the infrared spectra of known substances for identification. The ultraviolet-visible (UV-vis) absorption spectra of separated FA and HA were recorded by a Jasco V-530 spectrophotometer. The E_4/E_6 ratios were calculated as the ratio of absorbance at 465 and at 665 nm according to Chen et al. (1977). The E_2/E_3 ratios were calculated as the ratio of absorbance at 280 and at 365 nm. The SUVA index was calculated by dividing the UV absorbance measured at λ = 254 nm by the TOC concentration (Weishaar et al. 2003).

Infrared characterizations in the region of $400 - 4000 \text{ cm}^{-1}$ were undertaken in transmission mode for several samples in classical pellet form. The preparation of the pellets was as follows: the sample was finely ground in an agate mortar and 1 to 1.5 mg of the resulting powder was mixed with KBr, previously dried at 120 °C for 24 h. to make a 150 mg pellet. The mixture was homogenized and pressed in an evaluable die to prepare a 13 mm diameter pellet. The operating conditions were 256 scans, 2 cm⁻¹ resolution over the $400 - 4000 \text{ cm}^{-1}$ range without ambient H_2O and CO_2 correction.

2.4. Statistical analyses

All statistical analyses were performed using StatSoft Statistica (version 6). All analytical determinations were performed in three replicates for each plot. Differences were considered statistically significant at p < 0.05.

3. Results and discussion

3.1. Physico-chemical properties

53 54**189**

55 56 57

63 64 65

165

2166

The physico-chemical properties of these samples are presented in Table 1. The studied soils are alkaline (pH between 9.08 to 9.34), sandy and with CEC ranging from 5.63 to 6.77 cmol/kg. As expected, application of the organic amendments slightly modified the physico-chemical properties of the soil (Larney and Angers, 2012). A significant decrease in pH and an increase in the CEC are observed. In the case of carbonated soils, Séré et al. (2010) showed that the application of organic amendments as compost can lead to a decrease in pH by soil decarbonization. The increase in CEC can be explained by the increase in the TOC measured in treated soils (p=0.00037) compared with untreated soil (NE). Soil amended with RCW and CSS contained 2.2 and 3.5 fold more total organic carbon respectively than the NE soil. TOC in the soil treated with RCW was less than that measured in the CSS soil. This could be due to microbial decomposition of carbon and its subsequent release as CO₂ (Basiramakenga and Simard, 1998). Moreover, Soumare et al. (2003) showed that an increase in the concentration of organic matter is related to the decomposition of organic amendments in soil, and ramial chipped wood decomposes more slowly than compost sewage sludge. RCW and CSS added to the soil significantly increased the total nitrogen by 1.6 and 7 fold respectively compared with the NE soil (p=0.0047) (Table 1). This result agrees well with that found by Vaca-Paulin et al. (2006), who reported that the addition of compost and sewage sludge increased the total nitrogen in the soil threefold compared with the control soil. Our results are also in good agreement with those of Kaschl et al. (2002) who investigated the effect of compost added to a calcareous soil on the physicochemical characteristics of the soil. They found a positive correlation between the addition of compost and soil organic carbon contents. Crecchio et al. (2001) also reported that amendment with municipal compost increased the total C and N in the soil significantly compared with the other treated and control soils. RCW added to the soil increased the C/N ratio by 1.4 fold, whereas the addition of CSS reduced the C/N ratio by 1.9 fold compared with the NE soil. The decrease in the C/N ratio in the CSS soil reflects the high microbial activity, which leads to a high decomposition of organic matter (Hsu and Lo, 2001; Amir et al. 2005) and a greater degree of humification.

б

200

⁵¹₅₂**202**

203 204

205

Table 1: The main pedological characteristics and chemical composition of the studied soils. For each treatment, data are the mean of 30 measures (10 samples per plot).

| | | | Treatment | |
|--------------------------------|---|----------------|----------------|----------------|
| | | RCW | CSS | NE |
| 7 | Texture | sandy | sandy | sandy |
| nica rs | pН | 9.08±0.07 | 9.07±0.12 | 9.34±0.18 |
| her | C _{org} (g.kg ⁻¹) | 19.7±0.34 | 31.4±0.34 | 8.9±0.24 |
| physico-chemical parameters | N (g.kg-1) | 0.9±0.03 | 3.9±0.13 | 0.6±0.01 |
| ıysid pa | C/N | 22.67±4.31 | 8.45±2.01 | 15.76± 4.73 |
| hd | CEC (Cmol/kg) | 5.63±1.10 | 6.77±0.15 | 5.77±0.55 |
| | | | | |
| nts | P ₂ O5 (g.kg ⁻¹) | 0.03±0.00 | 0.25±0.04 | 0.02±0.00 |
| me | K ₂ O (g.kg ⁻¹) | 0.29±0.05 | 0.59±0.07 | 0.09±0.07 |
| ele | CaO (g.kg ⁻¹) | 18.88±6.71 | 20.70±1.13 | 24.67±2.17 |
| Major elements | MgO (g.kg ⁻¹) | 2.66±0.44 | 1.29±0.09 | 2.79±0.44 |
| Ma | Na ₂ O (g.kg ⁻¹) | 0.08±0.07 | 0.14±0.02 | 0.14±0.03 |
| | | | | |
| ts | Zn (mg.kg ⁻¹) | 1719.00±777.78 | 1348.33±560.02 | 1326.00±739.13 |
| nen | Pb (mg.kg ⁻¹) | 688.33±453.8 | 623.00±246.43 | 839.00±390.20 |
| eler. | Mo (mg.kg ⁻¹) | 523.66±142.30 | 652.66±69.28 | 682.33±124.44 |
| trace elements | Cu (mg.kg ⁻¹) | 399.00±84.01 | 410.33±78.23 | 523.00±160.36 |
| tre | As (mg.kg ⁻¹) | 76.66±22.47 | 73.00±11.78 | 91.33±15.54 |

Ramial chipped wood (RCW), composted sewage sludge (CSS), non-amended soil (NE)

3.2. Organic geochemistry

Rock Eval analyses of the treated (RCW and CSS) and untreated soil (NE) was conducted in order to recognize the origin and the evolution of the MO contained in each soil. Examination of the results obtained leads to the following conclusions: (1) the TOC content in treated soils was significantly higher than that measured in the untreated one (Table. 1); (2) the same behavior was marked for the hydrogen index (HI) where RCW and CSS presented 63% and 75% of HI more than the NE soil. However, addition of organic amendment to the soil increased slightly soil Oxygen Index (OI) by 23% and 13% in soil amended with RCW and CSS respectively (Table 2). The HI values presented by the soil amended with CSS were nearly 2 fold higher than that presented by RCW, whereas RCW presented 1.8 fold of OI higher than that present by the soil amended with the CSS (Table. 2). This result is in agreement with the low organic content in the untreated soil (low TOC) and thereafter the expression of the nature of the two organic amendments in the

⁵⁹60**226**

 RCW and CSS respective values: their addition in the soil increases the TOC and the IH index (RCW). Thereafter a very strong correlation was observed between TOC and HI measured in the 3 types of soils (r= 0.94). Our results are in agreement with that reported by Walter et al. (1982) who found very good correlation between TOC content and the kerogen hydrogen index.

Table 2: Rock-Eval Pyrolysis. Total Organic Carbon (TOC. %). Hydrogen Index (HI, mg.g⁻¹). Oxygen Index (OI, mg.g⁻¹)

| Soil | TOC (%) | HI (mg.g ⁻¹) | OI (mg.g ⁻¹) | HI/OI |
|------|----------------|--------------------------|--------------------------|-------|
| RCW | 1.97ab±0.34*** | 181.41ab±15.08*** | 188.86a±23.84 NS | 0.965 |
| CSS | 3.14a±0.34*** | 264.54a±11.50*** | 165.52a±7.58 NS | 1.600 |
| NE | 0.89b±0.24*** | 66.01b±13.43*** | 143.67a±28.99 NS | 0.459 |

0.01<(*)P <0.05, 0.01>(**) p >0.001, (***) p< 0.0001, (NS) insignificant difference, ramial chipped wood (RCW), composted sewage sludge (CSS), non-amended soil (NE)

The relation between the hydrogen and oxygen index values is shown on Fig.1, which plots the origin of the organic matter in the three types of soil studied here on the well-known Van Krevelen diagram. This diagram consists of three lines highlighting the natural origin of the organic matter in the soil (Tissot and Welte 1984; Espitalié et al. 1977; Hassen et al. 2009). Lines I and II correspond to organic material of microbial or planktonic origin, line III corresponds to the OM of higher continental plants.

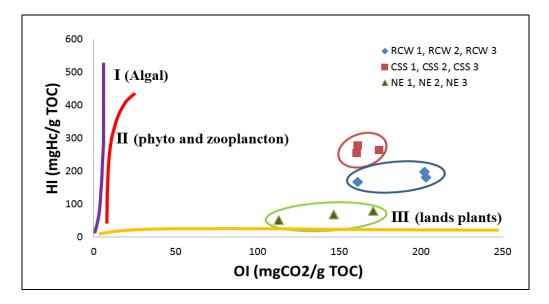


Figure 1: Origin of the organic matter in the three types of soils: RCW (blue diamond), CSS (red square) and NE (green triangle) as a function of the hydrogen and oxygen indices.

It can be clearly seen from Fig. 1 that the points representing the treated and untreated soils studied here plot along lineage III, indicating the terrestrial origin of the organic matter in the untreated soil. It also shows that the values obtained in the amended soils are highly dependent on that of the amendment itself.

20 21**236**

22 23**237**

²⁵**238** 26

²⁹ 30**240**

31 32**241**

33 34**242**

³⁶243

38 39**244**

40 41**245**

42 43**246**

44 ⁴⁵**247** 46

47 48**248**

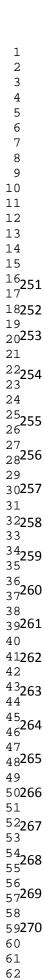
49 50**249**

51 52**250**

63 64 65 Ramial-chipped wood (RCW) has a higher OI because of the presence of wood cellulose. As the original kerogen of the non-treated soil is not abundant and also because its OI is low, RCW soil has the highest OI, close to that of wood. Due to its origin, composted sewage sludge (CSS) has a higher HI because it is richer in aliphatic groups than wood. The soil amended with CSS therefore has a higher HI value than the others soils.

3.3. Characterization of the humic fraction

Humic substances (HS) (fulvic and humic acids) extracted from the control and amended soils accounted for 7.0 to 12.9 % of the soil organic C (C-HS/C_{org}). The addition of composted sewage sludge significantly increased the proportion of Corg associated with HS compared to control soil. Usman et al. (2004) explained this result by the high proportion of easily biodegradable organic components in sewage sludge. In contrast, ramial chipped wood residues have a high lignin concentration, inducing a slower rate of decomposition of these residues compared to sludge. Amendment with RCW had no effect on the proportion of HS (N'dayegamiye and Angers 1993). The proportion of FA extracted to soil organic carbon (C-FA/C_{org}) ranged from 3.7 to 4.4 % (Figure 2.a) and the organic amendments (RCW and CSS) added to the soil had no significant effect on the percentage of organic carbon associated with the FA fractions. The HA fractions represent from 2.7 % to 9.1 % of the SOC (C-HA/C_{org}). Moreover, the addition of CSS to the soil significantly increased (p<0.001) the percentage of C_{org} associated with the HA fractions compared with the RCW and NE soils. The increase in the organic carbon fraction in the form of humic acid despite the drastic extraction procedures used suggests that part of the organic carbon from organic amendments (CSS) has been incorporated into the humic acid fraction. The maturity and stability of organic matter are expressed by the C-HA/C-FA ratio and shown in figure 2.b. A significant increase in the C-HA/C-FA ratio for CSS soil (p<0.0001), by 3.9 fold compared to RCW and NE soils was observed which is not the case for the RCWtype amendment. These results indicate a higher degree of humification of organic matter in the CSS soil compared to RCW and NE soils (Hsu and Lo 2001).



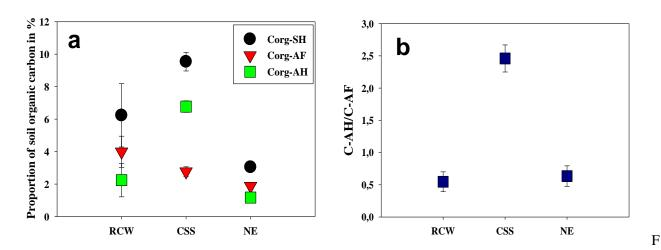


Figure 2: **a**) proportion in % of total organic carbon between HS, HA and FA; **b**) C-HA/C-FA ratio measured in the three soils. Values are: Box: Median; Whisker: Error bars (n=9)

3.4. UV-visible spectroscopy results

The absorbance ratio E_2/E_3 is considered in the literature as an indicator of the size of the organic molecules and their hydrophilicity (Thomsen et al. 2002). The addition of CSS significantly decreased the E_2/E_3 ratio (P<0.0001), whereas in soil amended with RCW the E_2/E_3 ratio of FA increased weakly compared with NE soil (Table 3). This means that the organic particle size of the RCW and NE soils was larger than that of CSS, and that the hydrophobic properties in the RCW and NE soils were lower than that in CSS soil (Guo and Chorover 2003).

Typically, the E_4/E_6 ratio is considered to be inversely related to: the particle size (Chen et al. 1977), the molecular weight (Christl et al. 2000), and the degree of condensation of the aromatic network in HS macromolecules (Senesi and Loffredo 1999). Table 3 shows that the addition of CSS to the soil increased the E_4/E_6 ratio by 30% in comparison with the NE soil whereas in soil amended with RCW, the E_4/E_6 ratio decreased by 19% compared with the NE soil. Our results show that CSS soil has a low degree of aromatic condensation, indicating the presence of low-molecular-weight organic acids (Senesi and Loffredo 1999; Chen et al. 1977; Christl et al. 2000; Thomsen et al. 2002). Finally, it can be seen that the highest E_4/E_6 ratio and the lowest E_2/E_3 ratio of fulvic acids were extracted from the soil amended with CSS, indicating that this soil contains more hydrophilic and aliphatic compounds and fewer condensed and aromatic structures than RCW and NE soils.

63 64 65

Table 3: E_2/E_3 . E_4/E_6 and $SUVA_{254}$ Values calculated for fulvic acid (FA) fraction by UV-Visible spectroscopy

| | E ₂ /E ₃ | E ₄ /E ₆ |
|----------|--------------------------------|--------------------------------|
| RCW (FA) | 5.44 a ±0.41*** | 5.12 NS±1.56 |
| CSS (FA) | 2.40 ab ±0.21*** | 9.06 NS ±1.53 |
| NE (FA) | 4.41 b±0.67*** | 6.33 NS ±3.18 |

0.01<(*)P <0.05, 0.01>(**) p >0.001, (***) p<0.0001, (NS) insignificant difference, fulvic acid (FA), ramial chipped wood (RCW), composted sewage sludge (CSS), non-amended soil (NE)

3.5. FTIR

FTIR has been widely used for the characterization of HS extracted from soils. Even if the interpretation of the analysis may be difficult due to the overlapping of spectral features of the two fractions, the assignment of the absorption bands, determined by several studies, highlights certain differences once soils have been amended with RCW and CSS. The FTIR spectra of HAs and FAs show typical absorption bands relative to the organic groups of the polyfonctionality of humic susbtances (Piccolo and Stevenson 1982; Baes and Bloom 1989; Vaca Paulin et al. 2005). The most important features are: (i) the two peaks of variable intensity at 2918–2926 and 2850–2855 cm⁻¹ due to aliphatic C-H stretching; (ii) the strong peak centered between 1615 and 1624 cm⁻¹ mostly attributed to structural vibrations of aromatic C=C and antisymmetrical stretching of COO-groups; (iii) the medium intensity absorption centered between 1398 and 1450 cm⁻¹, mostly due to aliphatic C-H bending and symmetrical COO- stretching; and (iv) absorption at 1030 and 1090 cm⁻¹ associated with C-O stretching of alcohols. The aliphatic group absorptions are often associated with weak peaks of aliphatic CH chains centered at about 770-778 cm⁻¹ as both spectra show. Moreover, the weak absorption bands at 1220 and 1260 cm⁻¹, due to the C-O stretching of carboxylic groups, phenols and/or aromatic ethers appear more intense for HS and more particularly in a soil treated by RCW. The sharp bands at 1375 cm⁻¹ present on all the spectra are attributed to residual inorganic salts resulting from the extraction of organic matter. The wide bands centered around 1100 cm⁻¹ are attributed to inorganic Si-O vibrations of clay impurities co-precipitated with both FAs and HAs and not eliminated by the purification process (Figure. 3)

The most significant differences in absorption bands were found for the humic fractions. The FTIR spectra of soils treated with RCW and CSS show a more pronounced absorption band at 1720 cm-1 than the

 raw or standard one, indicating a larger content in carboxylic groups. The pH values of the untreated and treated soils confirm that this band (shoulder around 1720 cm⁻¹) results from COOH groups. The introduction of amendments decreases soil pH and consequently increases such bands. This is further confirmed by the concomitant appearance of two new bands in the 1620 and 1380 cm⁻¹ regions ascribed to COO⁻ ions resulting from the conversion of HAs to their salts. Another difference in the spectra of HA fractions is the appearance of weak absorption bands at 1520 cm⁻¹ for amended soils, relative to N-H vibration of amide groups. The identification of these bands suggests the presence of complex structural components with a high molecular weight and high humification.

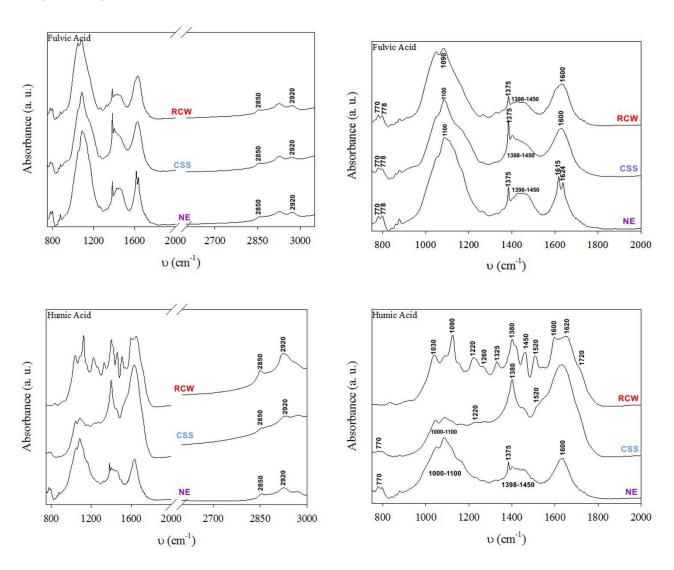


Figure 3: FTIR analysis of the treated (RCW and CSS) and untreated soils (NE). Typical absorption vibration bands of both humic and fulvic substances were labeled and assigned in the main text. The two amendments contribute to the formation of high molecular weight and humification substances which are highlighted with additional bands for the extracted humic acids.

3.6. Effect of organic amendments on trace element dynamics

¹⁷316

319

320

321

³⁰₃₁322

3 3**323**

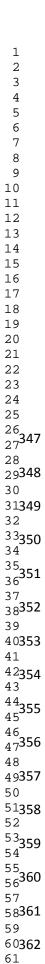
³⁷**325**

³⁹40³²⁶

324

The ecological effects of trace elements (TE), metals and metalloids, in soils are closely related to the concentration and speciation of the elements in the soil (Bruemmer et al. 1986). Whatever the elements, their contents are considerably higher than natural background (Baize, 2000) (Table 1), which confirms the high level of polymetallic contamination in the soils. Moreover, the addition of CSS and RCW to the soil has no significant effect on the total metal concentrations compared with the NE soil.

The contents of As, Cu, Mo, Pb and Zn associated to HS extracted from all soils are presented in Figure 4. Cu, Pb and Zn were extracted from the fractions bound to organic constituents by NaOH in higher amounts than Mo and As. Our results show that RCW added to the soil significantly increased the concentration of extractable Zn, Pb and Cu by 4. 9 and 2 fold and slightly increased the extractable arsenic by 1.3 fold in the solution, whereas it decreased the extractable fraction of Mo by 0.8 fold compared with the NE soil. The effect of CSS added to the soil on the concentration of extractable trace elements was less than that shown by RCW: the addition of CSS increased the extractable Zn, Pb, Mo and As by 2. 1.8. 1.2 and 1.3 fold and decreased Cu by 1.3 fold compared with the NE soil. In general we can note that organic amendments (RCW and CSS) added to the soil increased the extractable trace elements especially in the case of RCW amendment in comparison with the NE soil.



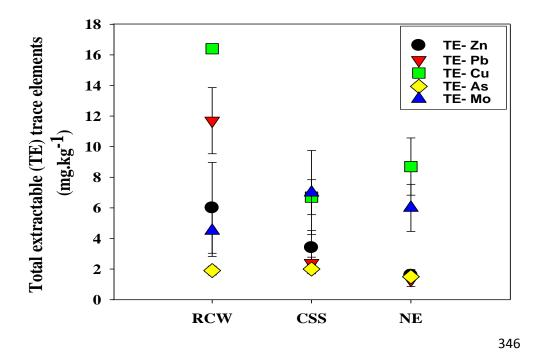


Figure 4: Total extractable Zn, Pb, Cu, As and Mo (from the NaOH extract) in mg.kg⁻¹

Humic substances constitute a large fraction of soil organic matter (SOM) and their binding capacities affect the mobility of TE in soils. Fulvic acids are the most mobile fraction and a major component of dissolved organic matter (DOM) in soil (Stevenson, 1994). Therefore, the presence of soluble organic matter (as fulvic acids) may be responsible for the solubilization of TE in soils whereas insoluble organic matter (such as humic acids) may contribute to TE immobilization in soils. Indeed, fulvic acid is characterized by smaller molecular size fractions and a high ability to form complexes with trace metals that are more mobile than those formed with humic acid (Stevenson, 1982). As Hsu and Lo point out (2001), knowledge about the distribution of TE between HA and FA fractions is essential for understanding and predicting the mobility of TE in contaminated soils after organic amendments. The distribution of TE in FA and HA fractions show a large variability depending on the chemical elements and the treatment (Figure 5).

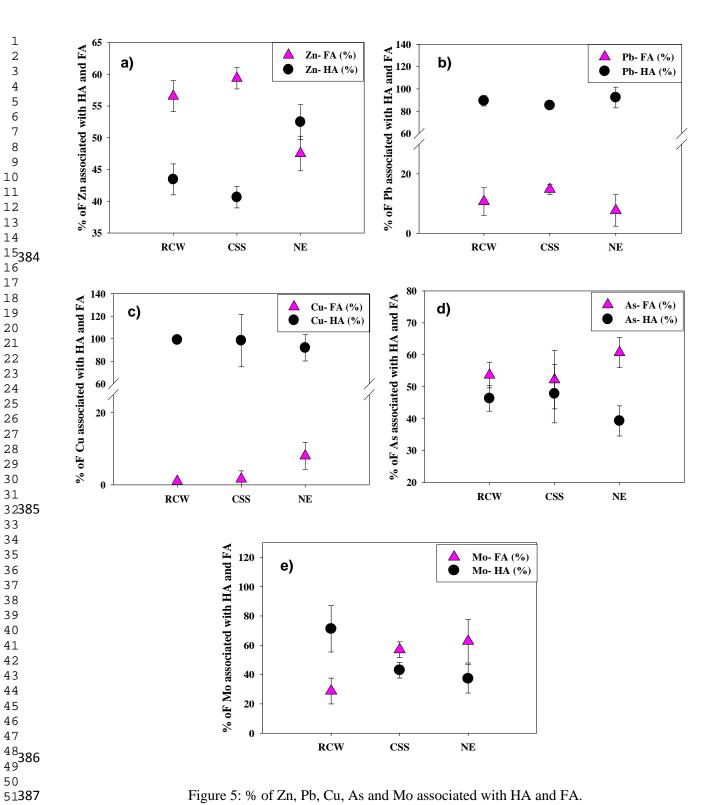
Figure 5.a shows that Zn in the amended soils is more abundant in the fulvic acid fraction than in the humic acid fraction. The proportion of Zn bound to FA was about 23 % and 32 % higher than that bound to HA in the soils treated with RCW and CSS respectively. Almas et al. (2000) and Usman et al. (2004) found that the addition of sewage sludge increased the solubility of Zn due to the formation of soluble organo-

³³378

of trace metals between humic and fulvic fractions in natural soils. They found that Zn associated more with fulvic acid than with humic acid. Boruvka and Drabek (2004) also found that 95.7% of Zn bound to Fulvic acid compared to humic acid, whereas over 75% of Pb and Cu fractions bound to HA in treated and untreated soils, e.g. in soil amended with CSS, 80 % of Cu associated with HA compared with 20 % associated with FA (Fig. 5.b.c). He et al (1995) also found that more Cu in the compost was recovered in HA than in FA. In a study of the irrigation of Mediterranean sandy soil by treated wastewater, Tarchouna Gharbi et al. (2010) demonstrated that copper had a high affinity for the HA fraction. Concerning Pb and Cu, our results do not agree with those reported by Donisa et al. (2003) or Boruvka and Drabek (2004), who investigated the distribution of trace elements between the dissolved organic fraction and found that Pb and Cu were more abundant in fulvic acid than in humic acid. Hsu and Lo (2001) isolated the HS from several separated swine manures (SSW) to investigate the effect of HS on the leachability and availability of trace elements. They found that more than 98% of Cu and Zn complexed with FA.

metallic complexes. Our results concerning Zn agree with Donisa et al. (2003), who studied the distribution

Arsenic is more abundant in the fulvic fraction than in the humic fraction for all soils. The proportion of arsenic associated with fulvic acid was 13%, 8% and 35% higher than that associated with HA in the soils treated with RCW, CSS and NE respectively (Fig. 5.d). Mo is about 60% more abundant in humic acid than in fulvic acid in the soil treated with RCW and about 25% and 60% less abundant in HA than in FA in the soil treated with CSS and NE respectively (Fig. 5.e). This result can be explained by the capacity of RCW soil to provide a greater quantity of organic carbon in the form of fulvic acid than CSS soil.



11

Figure 5: % of Zn, Pb, Cu, As and Mo associated with HA and FA.

4. Conclusion

34406 Ack

410

⁴⁰409

412

⁴⁹413 ⁵¹414

415

416 ⁵⁸**417**

418

 In aided phytostabilization, the additions of organic amendments of various natures (ramial chipped wood and and composted sewage sludge) were utilized: (i) for improve the physical, chemical and biological properties of contaminated soils and (ii) to immobilize the trace elements and reduce their availability in contaminated soils. This study showed that the quantity and quality of soil organic matter were modified according to the type of organic amendments. Although the two amendments significantly increase the content of SOM, only composted sewage sludge (CSS) increased the proportions of humic acids in soil highlighting that added organic matter was more mature and stable in the time. In treated and untreated soils, humid acids are the main organic fraction associated to Pb, Cu and Mo and contribute to their immobilization in soil. However, formation of a large amount of soluble Zn-and As-fulvic acids complexes can result in their mobilization in the soil profile, and then play an important role in term of contamination risks. Moreover, whatever the type of organic amendments, an increase in the proportion of zinc associated with fulvic acid is highlighted indicating a high risk of Zn leaching at short and long term.

Acknowledgements

This work was financially supported by ADEME (Projects Physafimm), Department of Brownfield's and Polluted Sites, Angers, France. The authors would like to thank the anonymous reviewers for their valuable comments and suggestions to improve the manuscript.

References

- Abbt-Braun G, Frimmel FH (1999) Basic characterization of Norwegian NOM samples—similarities and differences. Environ. Int; 25 (2/3), 161–180.
- Ahmad HR, Ghafoor A, Corwin DL, Aziz MA, Saifullah SM (2011) Organic and inorganic amendments affect soil concentration and accumulation of cadmium and lead in wheat in calcareous alkaline soils. Commun Soil Sci Plant Anal; 42:111–122.
- Almas, A.R., Bride MB, Singh BR (2000) Solubility and lability of cadmium and zinc in two soils treated with organic matter. Soil Sci; 165, 250-259.

| 419 | Amir S, Hafidi M, Merlina G, Revel JC (2005) Sequential extraction of heavy metals during composting of |
|------------------------|---|
| 1 2 420 3 | sewage sludge, Chemosphere; 59: 801–810. |

Baes A U, Bloom P R(1989) Diffuse reflectance and trans- mission Fourier transform infrared (DRIFT) spectroscopy of humic and fulvic acids. Soil Sci. Soc. Am. J; 53: 695-700. 8 9**423**

10

28

30

32 ³³434

34 ³⁵₃₆**435**

37 38**436**

39 40437

41 ⁴²438

43 44 45

46 47**440**

49441 50 51442

55 56**444**

57 58445

59

63 64 65

60446 61 62

48

52 ⁵³443

11424

- Baize D. (2000) Teneurs totales en « métaux lourds » dans les sols français. Résultats généraux du programme Aspitet. Le Courrier de l'environnement de l'INRA; 39: 39-54.
- 13425 Basiramakenga R, Simard RR (1998) Low molecular weight aliphatic acid contents of composted manure. ¹⁵₁₆426 Journal of Environmental Quality; 27: 557–561.
- 17 18**427** Basta NT, McGowen SL (2004) Evaluation of chemical immobilization treatments for reducing heavy metal 19 transport in a smelter-contaminated soil. Environ Pollut; 127: 73-82. 20428 21
- 22**429** Béhar F, Beaumont V, De B Penteado HL (2001) Rock-Eval 6 Technology: performances and developments. 23 ²⁴**430** Oil & Gas Science and Technology – Revue de l'Institut Français du Pétrole; 56: 111-134.
- ²⁶₂₇**431** Berti W W R, Cunningham S D (2000) "Phytostabilization of metals," in Phytoremediation of Toxic Metals—Using Plants to Clean Up the Environment, I. Raskin and B. D. Ensley, Eds., pp. 71–88, John 29**432** 31**433** Wiley & Sons, New York, NY, USA.
 - Bolan NS, Duraisamy VP (2003) Role of inorganic and organic soil amendments on immobilisation and phytoavailability of heavy metals: a review involving specific case studies. Australian Journal of Soil Research; 41: 533-555.
 - Boruvka L, Drabek, O (2004) Heavy metal distribution between fractions of humic substances in heavily polluted soils. Plant Soil Environ; 50: 339-45.
 - Brown S, Chaney R, Hallfrisch J, Ryan JA, Berti WR (2004) In situ treatments to reduce the phyto and bioavailability of lead, zinc and cadmium. Journal of Environmental Quality 2004; 33: 522-531.
 - Bruemmer GW, Gerth J, Herms U (1986) Heavy metal species, mobility and availability in soils., J. Plant Nutr. Soil Sc; 149: (4), 382-398.
 - Bulgariu L, Bulgariu D, Robu B, Macovenu M (2007) The impact of urbane soils pollution with heavy metals (cadmiu and lead) - case study: industrial zone. Iasi city, Annals of West University of Timisoara, series Chemistry.
 - Chen Y, Senesi N, Schnitzer M (1997) Information provided on humic substances by E4/E6 ratios. Soil. Sci.

| 447 | Soc. Am. J; 41: 352–358. |
|--|--|
| 1 2 448 3 | Christl I, Knicker H, Kögel-Knabner I, Kretzschmar R (2000) Chemical heterogeneity of humic substances: |
| ⁴ 449 5 | characterization of size fractions obtained by hollow-fibre ultrafiltration. European Journal of Soil |
| 6 7 450 | Science 2000; 51: 617–625. |
| 8 9 451 | Clemente R, Bernal MP (2006) Fractionation of heavy metals and distribution of organic carbon in two |
| 10 11 452 | contaminated soils amended with humic acids. Chemosphere; 64: 1264–1273. |
| 12 13 453 14 | Crecchio C, Curci M, Mininni R, Ricciuti P, Ruggiero P (2001) Short-term effects of municipal solid waste |
| 15 15 16 | compost amendments on soil carbon and nitrogen content, some enzyme activities and genetic |
| 17 18 455 | diversity. Biol. Fertil. Soils; 34: 311–318. |
| 19 20 456 | De Burbure C, Buchet JP, Leroyer A, Nisse C, Haguenoer JM, Mutti A, et al (2006) Renal and neurologic |
| 21 22 457 | effects of cadmium, lead, mercury, and arsenic in children: evidence of early effects and multiple |
| 23 24 458 25 | interactions at environmental exposure levels. Environ Health Perspect 114:584–90. |
| ²⁶ ₂₇ 459 | Di Giovanni C, Disnar JR, Campy M, Bichet V, Guillet B (1998) Geochemical characterization of soil |
| 28 29 460 | organic matter and variability of a post glacial detrital organic supply (Chaillexon lake, France). Earth |
| 30 31 461 | Surface Processes and Landforms 23: 1057-1069. |
| 32 33 462 34 | Disnar JR, Guillet B, Keravis D, Di Giovanni C, Sebag D (2003) Soil organic matter (SOM) characterization |
| 35 36 463 | by Rock-Eval pyrolysis: scope and limitations. Organic Geochemistry 34: 327-343. |
| ³⁷ 38 464 | Doig LE, Liber K (2007) Nickel speciation in the presence of different sources and fractions of dissolved |
| 39 40 465 | organic matter. Ecotox. Environ. Safe 66: 169–177. |
| 41 42 466 43 | Donisa C, Mocanu R, Steinnes E (2003) Distribution of some major and minor elements between fulvic and |
| 44 45 | humic acid fractions in natural soils. Geoderma 111: (1–2), 75–84. |
| 46 47 <mark>468</mark> | Espitalié J, Laporte JL, Madec M, Marquis F, Leplat P, Paulet J, Boutefeu A (1997) Méthode rapide de |
| 48 49 469 | caractérisation des roches mères, de leur potentiel pétrolier et de leur degré d'évolution, Rev. Inst. Fr. |
| 50 51 470 | Petrol. 32: pp. 23–42. |
| 52 ⁵³ 471 54 | Evangelou MWH, Ebel M, Schaeffer A (2007) Chelate assisted phytoextraction of heavy metals from soil. |
| 55 56 472 | Effect, mechanism, toxicity, and fate of chelating agents. Chemosphere 68: 989–1003. |
| 57 58 473 | Florea N, Munteanu I (2003) Sistemul Român de Taxonomie a Solurilor (SRTS- 2003), Ed. ESTFALIA, |

 Bucuresti.

| 475 | Geebelen W, Adriano DC, Van Der Lelie D, Mench M, Carleer R, Clijsters H, Vangronsveld J (2003) |
|-------------------------------|---|
| 1 2 476 3 | Selected bioavailability assays to test the efficacy of amendment-induced immobilization of lead in |
| ⁴ 477 5 | soils. Plant and Soil 249: 12: 217-228. |
| ⁶ 478 | Ginocchio R, Santibáñez C, León-Lobos P, Brown S, Baker A J M (2007) "Sustainable rehabilitation of |
| 8 9 479 | copper mine tailings in Chile through phytostabilization: more than plants," in Proceedings of the 2nd |
| 10 11 480 | International Seminar on Mine Closure, A. Fourie, M. Tibbet, and J. Wiertz, Eds., pp. 465-474, |
| 12 13 481 | Australian Centre for Geomechanics, Santiago, Chile. |
| 14 15 482 16 | Gondar D, Lopez R, Fiol S, Antelo JM, Arce F (2005) Characterization and acid-base properties of fulvic |
| 17 18 483 | and humic acids isolated from two horizons of an ombrotrophic peat bog. Geoderma 126: 367–374. |
| 19 20 484 | Gondar D, Lopez R, Fiol S, Antelo JM, Arce F (2006) Cadmium, lead, and copper binding to humic acid and |
| 21 22 485 | fulvic acid extracted from an ombrotrophic peat bog. Geoderma 35: 196–203. |
| 23 24 486 25 | Guo M, Chorover J (2003) Transport and fractionation of dissolved organic matter in soil columns. Soil Sci |
| 25 26 27 487 | 168: 108–118. |
| 28 29 488 | Hassen A B, Jean-Claude Trichet J, Disnar JR, Belayouni H (2009) New data on the organic matter |
| 30 31 489 | associated to phosphatic ores of the Ras-Draâ deposit (Tunisia). Comptes Rendus Geoscience |
| 32 33490 | 341:319-326. |
| 34 | 341 .319-320. |
| ³⁵ 491 36 | He X, Logan T, Traina S (1995) Physical and chemical characteristics of selected U.S. municipal solid waste |
| 38 492 39 | composts. J. Environ. Qual 24: 543–552. |
| 40 493 41 | Holtzclaw KM, Sposito G, Bradeford GR (1976) Analytical properties of the soluble, metal-complexing |
| 42 494 43 | fractions in sludge-soil mixtures: IV. Determination of carboxyl groups in fulvic acid. Soil Sci. Soc. |
| 44 45 | Am. J. 43:318-323. |
| 46 47 <mark>496</mark> | Hsu JH, Lo SL (2001) Effect of composting on characterization and leaching of copper, manganese, and zinc |
| 48 49 497 | from swine manure. Environ. Pollut 114: 119–127. |
| 50 51 498 | IUSS Working Group WRB. World reference basis for soil resources (2006), World Soil Resources Reports, |
| 52 ⁵³ 499 54 | no. 103, FAO, Rome, 128 p. |
| 55 56 ⁵⁰⁰ | Kaschl A, Romheld V, Chen Y (2002) The influence of soluble organic matter from municipal solid waste |
| | |

compost on trace metal leaching in calcareous soils. The Science of Total Environnement 291: 45-57.

Kelly J, Thornton J, Simpson PR (1996) Urban geochemistry: a study of the heavy metal content of soils in

501

502

| 503 | traditionally industrial and non-industrial areas of Britain, Appl. Geochem 11: 363-370. |
|--|--|
| 1 2 504 3 | Kumpiene J, Lagerkvist A, Maurice C (2008) Stabilization of As, Cr, Cu, Pb and Zn in soil using |
| ⁴ 505 | amendments: a review. Waste Management 28: 215–225. |
| ⁶ 506 | Kumpiene J, Ore S, Renella G, Mench M, Lagerkvist A, Maurice C (2006) Assessment of zerovalent iron for |
| 8 9 507 | stabilization of chromium, copper, and arsenic in soil. Environmental Pollution 144: 62-69. |
| 10 11 508 12 | Larney, Angers (2012) Rôle des amendements organiques dans la restauration des sols : une revue de la |
| 13 509 | ittérature. Can. J. Soil Sci 92: 19–38. |
| ¹⁵ 510 | Logan EM, Pulford ID, Cook GT, MacKenzie AB (1997) Complexation of Cu ²⁺ and Pb ²⁺ by peat and humic |
| 17 18 511 | acid. Eur. J. Soil Sci 48: 685–696. |
| 19 20 512 21 | Lombi E, Zhao FJ, Wieshammer G, Zhang G, McGrath, SP (2002) In situ fixation of metals in soils using |
| 22 513 23 | bauxite residue: biological effects. Environmental Pollution 118: 445- 452. |
| ²⁴ 514 | Mench M, Bert V, Schwitzguébel JP, Lepp n, Schröder P, Gawronski S, Vangronsveld J (2010) Successes |
| ²⁶ ₂₇ 515 | and limitations of phytotechnologies at field scale: Outcomes, assessment and outlook from COST |
| 28 29 516 30 | Action 859. Journal Soils Sediments 10: 1039-1070. |
| 31 517 32 | Mench M, Manceau A, Vangronsveld J, Clijsters H, Mocquot B (2000) Capacity of soil amendments in |
| ³³ 518 34 | lowering the phytoavailability of sludge-borne zinc. Agronomie 20: 383-397. |
| ³⁵ ₃₆ 519 | Mendez MO, Maier RM (2008) "Phytoremediation of mine tailings in temperate and arid environments," |
| 37 38 520 39 | Reviews in Environmental Science and Biotechnology 7: 47–59. |
| 40 521 41 | N'dayegamiye, Angers (1993) Organic matter characteristics and water-stable aggregation of a sandy loam |
| ⁴² 522 43 | soil after 9 years of wood-residue applications. Canadian Journal of Soil Science 73(1): 115-122. |
| 44 45 | Pérez de Mora A, Ortega-Calvo JJ, Cabrera E, Madejón F (2005) Changes in enzyme activities and microbial |
| 46 47 524 48 | biomass after "in situ" remediation of a heavy metal-contaminated soil. |
| 49 525 50 | Piccolo A, Stevenson F J. Geoderma (1982) Infrared spectra of Cu ²⁺ , Pb ²⁺ and Ca ²⁺ complexes of soil humic |
| 51 526 52 | substances. Geoderm 27, 195-208 |
| ⁵³ 527 | Raicevic S, Kaludjerovic-Radoicic T, Zouboulis AI (2005) In situ stabilization of toxic metals in polluted |
| ⁵⁵ 528 56 | soils using phosphates: theoretical prediction and experimental verification. Journal of Hazardous |

Schnitzer M, Schuppli P (1989) Method for the sequential extraction of organic matter from soils and soil

Materials 117: 41-53.

529

530

| 531 | fractions. Soil Science Society of America Journal 53: 1418–1424. |
|--|---|
| 1 2 532 3 | Sebag D, Copard Y, Di Giovanni C, Durand A, Laignel B, Ogier S, Lallier-Verges E (2006) Palynofacies as |
| ⁴ 533 | useful tool to study origins and tranfers of particulate organic matter in recent terrestrial environments: |
| ⁶ 534 | Synopsis and prospects. Earth-Science Reviews 79: 241-259. |
| 8 9 535 | Senesi N, Loffredo E (1999) The chemistry of soil organic matter. In: Sparks, D.L. (Ed.), Soil Physical |
| 10 11 536 | Chemistry, 2nd ed. CRC Press, Boca Raton 239–370. |
| 12 13 537 14 | Séré G, Schwartz C, Ouvrard S, Renat JC, Watteau F, Villemin G, Morel J L (2010) Early edogenic |
| ¹⁵ 538 | evolution of constructed Technosols. J. Soils Sediments 10: 1246- 1254. |
| 17 18 539 | Shirshova LT, Ghabbour EA, Davies G (2006) Spectroscopic characterization of humic acid fractions |
| 19 20 540 | isolated from soil using different extraction procedures. Geoderma 133: 204–216. |
| 21 22 541 | Soumare MD, Mnkeni PNS, Khouma M (2003) Effects of ramial chipped wood and litter compost of |
| 23 2 4542 25 | Casuarina equisetifolia tomato growth and soil properties in Niayes, Senegal tiré du livre Managing |
| ²⁶ ₂₇ 543 | Nutrient Cycles to Sustain Soil Fertility in Sub-Saharan Africa edited by A. Bationo 385-400. |
| 28 29 544 | Stevenson F J (1982) Humus Chemistry. Genesis, Composition, Reactions. John Wiley and Sons, New York |
| 30 31 545 | P 443. |
| 32 ³³ 546 34 | Stevenson F J (1994) Humus Chemistry – Genesis, Composition, Reactions. 2nd edn., John Wiley and Sons, |
| ³⁵ 547 | New York, NY, USA. |
| ³⁷ 38 548 | Tarchouna Gharbi L, Merdy P, Lucas Y (2010) Effects of long-term irrigation with treated wastewater. Part |
| 39 40 549 | II: Role of organic carbon on Cu, Pb and Cr behaviour. Applied Geochemistry 25 (11): 1711-1721. |
| 41 42 550 43 | Thomsen M, Dobel S, Lassen P, Carlsen L, Bügel Mogensen B, Erik Hansen P (2002) Reverse quantitative |
| 44 45 551 | structure-activity relationship for modelling the sorption of esfenvalerate to dissolved organic matter: |
| 46 47552 | A multivariate approach. Chemosphere 49(10): 1317-1325. |
| 48 49 553 | Thornton J (1991) Metal contamination of soils in urban areas, In P.Bullock, P.J.Gregory (Eds.): Soils in |
| 50 51 554 52 | Urban Environment, Blackwell, Oxford pp. 47-75. |
| ⁵³ 555 | Tissot BP, Welte DH (1984) Petroleum formation and occurence. A new approach to oil and gas exploration |
| ⁵⁵ 556 | (2nd ed.), Springer Verlag, Berlin 699. |
| 57 58 557 | Usman A R A, Kuzyakov Y, Stahr K (2004) Dynamics of Organic C Mineralization and the Mobile Fraction |
| 59 60 558 | of Heavy Metals in a Calcareous Soil Incubated with Organic Wastes. Water, Air, and Soil Pollution |
| 61 62 63 | 23 |
| 64 65 | |
| - | |

| 559 1 | 158 (1): 401-418. |
|--|--|
| 2 560 3 | Vaca-Paulin R, Esteller-Alberich MV, Lugo-de la Fuente J, Zavaleta- Mancera H.A (2006) Effect of sewage |
| ⁴ 561 | 26: 71–81. |
| ⁶ 562 | van Krevelen W (1950) "Graphical-statistical method for the study of structure and reaction processes of |
| 8 9 563 | coal", Fuel, 29: 269-84. |
| 10 11 564 12 | Walker DJ, Clemente R, Bernal MP (2004) Contrasting effects of manure and compost on soil pH, heavy |
| 13565 14 | metal availability and growth of Chenopodium album L. in a soil contaminated by pyritic mine waste. |
| ¹⁵ 566 | Chemosphere 57: 215-224. |
| 17 18 567 | Walker DJ, Clemente R, Roig A, Bernal MP (2003) The effect of soil amendments on heavy metal |
| 19 20 568 | bioavailability in two contaminated Mediterranean soils. Environ Pollution 22: 303-312. |
| 21 22 569 23 | Walter E, Dean Michael, Arthur A, Dorrik A V (1982) Origin and geochemistry of cretaceous deep-sea black |
| ²⁴ 570 | shales and multicolored claystones, with emphasis on deep sea drilling project site 530, southern |
| ²⁶ ₂₇ 571 | angola basin1 (book). |
| 28 29 572 30 | Weishaar J, Aiken GR, Bergamaschi BA, Fram MS, Fujij R, Mopper K (2003) Evaluation of specific |
| 31 573 32 | ultraviolet absorbance as an indicator of the chemical composition and reactivity of dissolved organic |
| ³³ 574 | carbon. Environmental Science & Technology 37: 4702–4708. |
| ³⁵ 575 | Wu J, West LJ, Stewart DI (2002) Effect of humic substances on Cu(II) solubility in kaolin-sand soil. J. |
| 37 38 576 | Hazard. Mater 94: 223–238. |
| 39 40 577 | |
| 41 42 578 43 | |
| ⁴⁴ 579 | |
| 45 46 | |
| 47 | |
| 48 49 | |
| 50 | |
| 51 | |
| 52 53 | |
| 54 | |
| 55 | |
| 56 | |
| 57 58 | |
| 58 59 | |
| 60 | |
| 61 | |
| 62 | 24 |
| 63 64 | |
| 64 65 | |
| | |