

# Cobalt and marine redox evolution

Elizabeth Swanner, Noah Planavasky, Stefan Lalonde, Leslie Robbins, Andrey Bekker, Olivier J. Rouxel, Mak A. Saito, Andreas Kappler, Stephen J. Mojzsis, Kurt O. Konhauser

## ► To cite this version:

Elizabeth Swanner, Noah Planavasky, Stefan Lalonde, Leslie Robbins, Andrey Bekker, et al.. Cobalt and marine redox evolution. Earth and Planetary Science Letters, 2014, 390, pp.253-263. 10.1016/j.epsl.2014.01.001 . insu-01024353

# HAL Id: insu-01024353 https://insu.hal.science/insu-01024353

Submitted on 8 Mar 2021

**HAL** is a multi-disciplinary open access archive for the deposit and dissemination of scientific research documents, whether they are published or not. The documents may come from teaching and research institutions in France or abroad, or from public or private research centers. L'archive ouverte pluridisciplinaire **HAL**, est destinée au dépôt et à la diffusion de documents scientifiques de niveau recherche, publiés ou non, émanant des établissements d'enseignement et de recherche français ou étrangers, des laboratoires publics ou privés. Earth and Planetary Science Letters

March 2014, Volume 390, Pages 253–263 http://dx.doi.org/10.1016/j.epsl.2014.01.001 © 2014 Elsevier B.V. All rights reserved.

## Cobalt and marine redox evolution

Elizabeth D. Swanner<sup>a, \*</sup>, Noah J. Planavsky<sup>b</sup>, Stefan V. Lalonde<sup>c</sup>, Leslie J. Robbins<sup>d</sup>, Andrey Bekker<sup>e</sup>, Olivier J. Rouxel<sup>f</sup>, Mak A. Saito<sup>g</sup>, Andreas Kappler<sup>a</sup>, Stephen J. Mojzsis<sup>h, i, j</sup>, Kurt O. Konhauser<sup>d</sup>

- <sup>a</sup> Eberhard-Karls University Tübingen, Sigwartstrasse 10, 72076 Tübingen, Germany
- <sup>b</sup> Yale University, New Haven, CT 06520, USA
- <sup>c</sup> European Institute for Marine Studies, Technopôle Brest-Iroise, 29280 Plouzané, France
- <sup>d</sup> University of Alberta, Edmonton, Alberta, T6G 2E3, Canada
- <sup>e</sup> University of Manitoba, Winnipeg, Manitoba, R3T 2N2, Canada
- <sup>f</sup> IFREMER, Centre de Brest, Technopôle Brest-Iroise, 29280 Plouzané, France
- <sup>g</sup> Woods Hole Oceanographic Institution, Woods Hole, MA 02543, USA

<sup>h</sup> Ecole Normale Supérieure de Lyon and Université Claude Bernard Lyon 1, CNRS UMR 5276, 2 rue Raphaël Dubois, 69622 Villeurbanne, France

<sup>1</sup> Hungarian Academy of Sciences, Institute for Geological and Geochemical Research, 45 Budaörsi Street, H-1112 Budapest, Hungary

<sup>1</sup> University of Colorado, UCB 399, 2200 Colorado Avenue, Boulder, CO 80309-0399, USA

\*: Corresponding author : Elizabeth D. Swanner, tel.: +49 (0) 7071 29 73061 ; email address : <u>elizabeth.swanner@ifg.uni-tuebingen.de</u>

#### Abstract:

Cobalt (Co) is a bio-essential trace element and limiting nutrient in some regions of the modern oceans. It has been proposed that Co was more abundant in poorly ventilated Precambrian oceans based on the greater utilization of Co by anaerobic microbes relative to plants and animals. However, there are few empirical or theoretical constraints on the history of seawater Co concentrations. Herein, we present a survey of authigenic Co in marine sediments (iron formations, authigenic pyrite and bulk euxinic shales) with the goal of tracking changes in the marine Co reservoir throughout Earth's history. We further provide an overview of the modern marine Co cycle, which we use as a platform to evaluate how changes in the redox state of Earth's surface were likely to have affected marine Co concentrations. Based on sedimentary Co contents and our understanding of marine Co sources and sinks, we propose that from ca. 2.8 to 1.8 Ga the large volume of hydrothermal fluids circulating through abundant submarine ultramafic rocks along with a predominantly anoxic ocean with a low capacity for Co burial resulted in a large dissolved marine Co reservoir. We tentatively propose that there was a decrease in marine Co concentrations after ca. 1.8 Ga resulting from waning hydrothermal Co sources and the expansion of sulfide Co burial flux. Changes in the Co reservoir due to deep-water ventilation in the Neoproterozoic, if they occurred, are not resolvable with the current dataset. Rather, Co enrichments in Phanerozoic euxinic shales deposited during ocean anoxic events (OAE) indicate Co mobilization from expanded anoxic sediments and enhanced hydrothermal sources. A new record of marine Co concentrations provides a platform from which we can reevaluate the role that environmental Co concentrations played in shaping biological Co utilization throughout Earth's history.

**Highlights :** ► Authigenic iron oxides and pyrite record marine Co concentrations. ► The Precambrian marine Co reservoir was greatest from 2.8–1.84 Ga. ► Sedimentary Co enhancements are linked to anoxia and hydrothermal activity. ► A Neoproterozoic drop in the marine Co reservoir with ventilation is not resolvable. ► The marine Co reservoir broadly corresponds to acquisition of Co-binding proteins.

Keywords: cobal ; trace element proxies ; ocean redox ; shale ; iron formation ; pyrite

**Abbreviations :** Co, cobalt ; Fe, iron ; Mn, manganese ; IF, iron formation ; OMZ, oxygen minimum zone ; OAE, oceanic anoxic event ; MAR, mass accumulation rate

#### 64 **1. Introduction**

65 The availability of bio-essential trace elements such as Fe, Mo, Zn, Co, Ni, and Cu 66 underpins the emergence, long-term evolution, and activity of life on our planet. The 67 record of trace element utilization imprinted in modern organisms is commonly thought 68 to reflect metal availability in seawater when key metalloproteins evolved (Dupont et al., 2006; Fraústo da Silva and Williams, 2001; Zerkle et al., 2005). The availability and 69 70 removal of trace elements within aqueous habitats for life reflects the compositional 71 evolution of the Earth's crust, but is also controlled by redox changes driven by 72 metabolic innovation (Anbar, 2008). Temporal patterns in the concentrations and 73 isotopic variations of trace elements in ancient sediments can serve as proxies for major 74 changes in redox conditions in the oceans and atmosphere over geologic timescales 75 (Anbar, 2008; Konhauser et al., 2009; Scott et al., 2008; Scott et al., 2012), and can 76 provide a means to test the idea that environmental availability controlled the 77 evolutionary history of metal utilization. However, empirical records of metal variation 78 through time have only been described for a few trace elements. For some elements 79 (e.g., Mo), the geochemical and biological records roughly converge on and support the 80 interpretation of limited availability and biological utilization for early organisms (David 81 and Alm, 2011; Scott et al., 2008). For other metals, the records do not match so well. 82 For instance, Zn is an especially important yet relatively late adoption in eukaryotic 83 metal-binding protein domains. As such, it was believed that Zn was relatively scarce in 84 seawater until the Neoproterozoic when the oceans became fully oxygenated (Dupont 85 et al., 2006). Yet, surprisingly, Zn abundance in the oceans appears to have been 86 relatively constant throughout much of Earth's history (Scott et al., 2012), and Zn

87 bioavailability may have been limited by the formation of soluble complexes with 88 organics or sulfide (Robbins et al., 2013). Similarly, Ni concentrations were elevated in 89 Archean seawater (Kamber, 2010: Konhauser et al., 2009), yet the proteomic record 90 suggests increasing post-Archean biological Ni utilization (e.g. David and Alm, 2011). 91 Genomic reconstructions support the early biological utilization of Co (David and Alm, 92 2011; Dupont et al., 2006), perhaps reflecting an ancient abundance of dissolved 93 marine Co relative to the modern oceans. However, this model has not yet been tested 94 against the geological record.

95 Cobalt is a bio-essential metal for life, forming amongst others, the central cobalt-96 corrin complex of cobalamin (vitamin B<sub>12</sub>). Eukaryotes use Co primarily as cobalamin in, 97 for example, methionine synthesis. Bacteria and archaea additionally use cobalamin in 98 enzymes for anaerobic metabolisms, including fermentation, dehalogenation, and one-99 carbon compound electron transfers (Banerjee and Ragsdale, 2003). Direct binding of 100 Co also occurs in enzymes such as nitrile hydratase, used in amide metabolism. Cobalt 101 can also substitute for Zn in carbonic anhydrase, an enzyme responsible for 102 interconversion of CO<sub>2</sub> and bicarbonate in some phytoplankton, suggesting that marine 103 Co availability is important in regulating the global carbon cycle (Morel et al., 1994).

104 Cobalt concentrations in modern seawater vary from 3 to 120 pM (Saito and Moffett, 105 2002), with variations dependent on interactions with other metals, biota and organic 106 matter. Cobalt shows nutrient-like behavior with surface minimum concentrations due to 107 biological uptake by phytoplankton (Saito et al., 2010; Saito and Moffett, 2002). Yet 108 strong Co ligands complex nearly all of the dissolved Co in some oligotrophic waters 109 (Noble et al., 2008; Saito, 2004; Saito and Moffett, 2001; Saito et al., 2005), although

110 some portion of this complexed Co pool is likely bioavailable (Saito, 2004; Saito and 111 Moffett, 2001). In coastal and deep waters, Co behaves as a scavenged-type element 112 (Moffett and Ho, 1996; Saito, 2004), becoming oxidized and adsorbed to Mn(III,IV) 113 oxides as they precipitate (Murray and Dillard, 1979). Co scavenging is thought to be 114 catalyzed by Mn(II)-oxidizing bacteria (Moffett and Ho, 1996; Murray et al., 2007).

115 Previous estimates of marine Co concentrations through Earth's history were based 116 on thermodynamic considerations and assumptions regarding evolving marine redox 117 and chemical composition (Saito et al., 2003), and did not consider how some key 118 sources and sinks changed through time. Furthermore, equilibrium mineral precipitation 119 models neglect kinetic control over precipitation. In this study, we use the sedimentary 120 record of Co to track first-order changes in the marine Co reservoir through time, along 121 with estimated magnitudes of the modern sources and sinks to infer the causes for Co 122 reservoir change. We also suggest that the contents of Co of authigenic marine pyrite 123 can be used as a proxy for marine Co concentrations.

124

125

#### 2. Behavior of Co in marine environments

The formation of authigenic marine phases is subject to thermodynamic control, based on the abundance and speciation of ions, redox, and pH conditions. However, kinetically-driven scavenging reactions also influence the composition of marine precipitates. As a basis for the discussion below, Eh-pH diagrams detailing Co speciation were generated with the Act2 module of Geochemists' Workbench using the Minteq thermodynamic database from 2005. Cobalt(II) was set to 100 nM, Fe(II) and Mn(II) to 50 µM, bicarbonate to 5 mM, silica to 2.2 mM (saturation with amorphous

silica; Konhauser et al., 2007) in seawater ionic strength; physical constraints were
25°C and 1 atmosphere ambient pressure. Cobalt does not form carbonate compounds,
and Co(OH)<sub>3</sub> precipitates are only possible at very high Eh-pH conditions (Fig. 1).
Cobalt(II) is oxidized to Co(III) in the same Eh-pH space where Mn(II) oxidation occurs,
accounting for the oxidation of Co(II) and adsorption of Co(III) to precipitated Mn(III,IV)
oxides (Murray and Dillard, 1979; Takahashi et al., 2007). Iron(II) is oxidized to Fe(III) at
a lower redox potential than Co(II) and Mn(II) at marine pH (~8).

140 Adsorption of Co(II) and Co(III) to surface sites on Fe(III) (oxyhydr)oxides (Musić et 141 al., 1979) and Mn(III,IV) oxides (Takahashi et al., 2007), respectively, is an important 142 pathway for scavenging of Co under oxic conditions (Koschinsky and Hein, 2003; 143 Stockdale et al., 2010; Takahashi et al., 2007). Soluble Co maxima occur below the O<sub>2</sub>-144 H<sub>2</sub>S chemocline in modern euxinic basins in conjunction with both the soluble Fe and 145 Mn peaks (Dryssen and Kremling, 1990; Öztürk, 1995; Viollier et al., 1995), which 146 indicates that Co is released by reductive dissolution of both Mn(III,IV) oxides and 147 Fe(III) (oxyhydr)oxides. Both poorly crystalline and crystalline Fe(III) (oxyhydr)oxide 148 surfaces efficiently scavenge Co(II) in waters with pH above ~7 (Borggaard, 1987; 149 Gunnarsson et al., 2000; Musić et al., 1979; Dzombak and Morel, 1990), likely as 150 bidentate inner-sphere complexes (Beak et al., 2011), while Co(III) is substituted for Mn 151 in Mn(III/IV) oxides (Manceau et al., 1997). Correlation between Co and Fe in 152 hydrothermal sediments collected from Endeavor Segment, Juan de Fuca (Fig. 2; data 153 from Hrishceva and Scott, 2007) implies a common delivery path for both metals and is 154 consistent with an Fe(III) (oxyhydr)oxide Co shuttle.

155 Sorption of Co(II) to ferrihydrite, likely the dominant Co scavenging pathway in

156 Fe(II)-rich seawater (e.g. Konhauser et al., 2009), was investigated with MINTEQ using 157 constants and site densities previously determined for ferrihydrite (Dzombak and Morel, 158 1990). Activities of dissolved components were corrected using the Davies equation, 159 and modeling utilized 100 pM initial Co(II), 0.56M NaCl electrolyte to simulate seawater, 160 and 1 g/L free ferrihydrite mineral (a constant concentration of surface sites during 161 steady-state production of ferrihydrite). We compared Co sorption with and without Co 162 ligands at modern (ca. 40 pM; Saito, 2004; Saito and Moffett, 2001) and high (400 pM) 163 concentrations to investigate whether Co ligands prevent sorption of Co(II) to surface 164 sites of ferrihydrite. The amount of Co(II) sorbed was unaffected at marine pH with 40 165 pM ligands, but Co(II) sorption to ferrihydrite was negligible when ligand concentrations 166 were 400 pM (Fig. 3). We note that this model utilizes data for ligands specific to Co(II), 167 but Co(III)-ligand complexes are likely extremely inert (Saito et al., 2005), and should 168 further decrease the pool of Co available for metal sorption. We also did not examine 169 the effects of inorganic species(e.g. Si), which can compete with metals for surface 170 binding sites on ferrihydrite (Konhauser et al., 2007; Konhauser et al., 2009). As 171 illustrated by those studies, the presence of Si should lower the amount of metal bound for any given dissolved Co concentration. 172

173 In oligotrophic surface waters, Co concentrations are controlled by phytoplankton 174 uptake and binding to organic ligands (Saito and Moffett, 2001, 2002) rather than by the 175 scavenging reactions with Mn that occur in coastal and deep waters (Moffett and Ho, 176 1996). Cobalt concentrations in phytoplankton are similar to abundances of Cd and Cu 177 and enriched by as much as 10x over Mo (Ho et al., 2003). Organic material can also 178 sorb trace elements and transfer them to sediments (Broecker and Peng, 1982;

Krauskopf, 1956), although this process is not as quantitatively significant for Co as it is
for other metals (e.g., Cd, Zn; Algeo and Maynard, 2004; Yee and Fein, 2003).

181 The formation of sulfide minerals governs the concentrations of Co in anoxic and 182 sulfidic waters. Cobalt sulfide is more soluble than sulfides of some other biologically 183 important elements (e.g. Cu, Zn; Saito et al., 2003), and dissolved Co concentrations 184 below the chemocline of sulfidic waters can exceed average ocean concentrations by 185 several orders of magnitude (Dryssen and Kremling, 1990; Viollier et al., 1995). 186 Previous calculations suggested that the formation of Co-sulfide should scavenge 187 dissolved Co from sulfidic waters (Dryssen and Kremling, 1990; Kremling, 1983), but 188 little evidence exists for this particulate Co phase (Saito et al., 2003). However, field 189 observations show that some Co remains dissolved in sulfidic waters, while less soluble 190 metals (e.g., Cu, Cd) are rapidly removed (Öztürk, 1995; Viollier et al., 1995). The 191 exchange of the bisulfide ion with water molecules hydrating dissolved Co(II) is slower 192 than with those hydrating Fe(II), likely contributing to the persistence of dissolved Co(II) 193 in sulfidic waters (Morse and Luther III, 1999). For most sulfidic marine systems, this 194 means that while FeS is more soluble than CoS (e.g. Saito et al., 2003), FeS formation 195 is kinetically favored, and Co is incorporated into FeS rather than precipitating as CoS 196 (Huerta-Diaz and Morse, 1992; Morse and Arakaki, 1993).

197 The concentration of metals, including Co, in sulfidic waters is also buffered by the 198 formation of soluble metal-sulfide complexes (Daskalakis and Helz, 1992), although this 199 seems to be more important for metals such as Cd, Zn, and Cu that form stronger 200 sulfide complexes. However, above 1 µM total sulfide, soluble Co-sulfide complexes will 201 reduce the dissolved Co(II) pool (Saito et al., 2003). Regardless of the initial phase of

aqueous precipitate, Co ultimately substitutes into pyrite during sedimentary diagenesis
(Huerta-Diaz and Morse, 1992; Stockdale et al., 2010).

204

205

#### **3.** Marine Co sources and sinks

The concentration of elements in seawater reflects a balance between delivery and removal of elements via precipitation and adsorption processes (e.g. Broecker, 1971; Krauskopf, 1956). To quantitatively interpret changes in the marine Co reservoir, as recorded by sediments deposited under different redox conditions, we detail below estimates of the fluxes of dissolved Co to seawater, and mass accumulation rates (MAR) for sediments deposited under oxic, anoxic and euxinic conditions (**Table 1**).

212

#### 213 3.1 Marine Co sources

214 The amount of Co present in the crust ultimately governs the amount of Co delivered 215 to the oceans through fluid-rock interaction. Minerals with higher Fe, Mg, and Cr 216 contents are also enriched in Co (Carr and Turekian, 1961), specifically olivine and 217 pyroxene present in ultramafic rocks (Glassley and Piper, 1978). Dissolved Co is 218 delivered to seawater via rivers and hydrothermal fluids that source Co predominantly from mafic and ultramafic rocks. The estimated riverine flux of Co is 5.5x10<sup>12</sup> g kyr<sup>-1</sup> 219 220 (Table 1; Gaillardet et al., 2003). Cobalt fluxes from the continents were likely higher 221 prior to 2.5 Ga due to their more mafic compositions, after which average Co 222 concentrations in the continental crust dropped from 22 to 15 ppm (Condie, 1993). Dust 223 can add dissolved Co to surface waters, but this process is likely to be minor and 224 geographically and seasonally restricted (Shelley et al., 2012).

225 Although recent work has highlighted the role of hydrothermal fluids in supplying 226 scavenged-type elements to the ocean reservoir (e.g. Fe; Saito et al., 2013; Tagliabue 227 et al., 2010), initial measurements have found little evidence for Co fluxes from 228 hydrothermal systems to seawater (Noble et al., 2012; Noble et al., 2008). However, 229 hydrothermal fluids contain Co in concentrations often several orders of magnitude 230 above average seawater (Metz and Trefry, 2000), implying that delivery of hydrothermal 231 Co to open oceans is limited by efficient, near-field scavenging reactions in oxic 232 seawater (German et al., 1991). Using the fluid flow volume through high- and low-233 temperature hydrothermal systems as estimated from the oceanic Mg budget by 234 Elderfield and Schultz (1996), we calculated Co fluxes out of both types of systems as 235 described by Reinhard et al. (2013). The Co anomaly for high-temperature systems 236 utilized the difference between concentrations within the Plume vent on the Juan de Fuca Ridge (200 nmol kg<sup>-1</sup> at 246°C) and bottom waters (0.02 nmol kg<sup>-1</sup>; Metz and 237 238 Trefry, 2000). The Co anomaly for low-temperature systems was based on Co data from site 1027 on the Juan de Fuca Ridge (0.7 nm kg<sup>-1</sup> at 64°C) relative to bottom 239 waters (0.03 nmol kg<sup>-1</sup>; Wheat et al., 2003). We estimate a total hydrothermal Co flux of 240 1.2x10<sup>11</sup> g Co kyr<sup>-1</sup>; 2.4% of total the total Co flux (**Table 1**). We recognize that the net 241 242 fluxes of most hydrothermally derived metals to the open ocean remain poorly 243 constrained; metals released from hydrothermal vents are readily incorporated into 244 sulfide or oxide precipitates within plumes, thereby diminishing dispersion. However, 245 nanoparticulate sulfides or organic ligands may stabilize and transport trace elements 246 away from vents (Sander and Koschinsky, 2011; Toner et al., 2009; Yucel et al., 2011), 247 increasing trace element, and probably Co, fluxes to the global ocean. We therefore

anticipate that global fluxes of Co from hydrothermal systems will be refined in the nearfuture (e.g. GEOTRACES).

250

251 3.2 Oxic sedimentary Co sinks

252 In sediments where oxygen penetrates at least 1 cm, authigenic Fe(III) (oxyhydr)oxides, Mn(III/IV) oxides and associated Co are permanently buried 253 254 (Brumsack, 1989; Froelich et al., 1979). Any Fe(II) and Mn(II) released during 255 dissimilatory microbial reduction is reoxidized and immobilized before diffusing out of 256 sediments. Deposition of phytoplankton biomass may also add Co to oxic sediments 257 (Saito, 2004). Regardless of the pathway for authigenic Co delivery to sediments, Co 258 released during early diagenesis is immobilized by scavenging with Fe(III) 259 (oxyhydr)oxides and Mn(III/IV) oxides. Cobalt fluxes to oxic continental margin and 260 hydrothermal sediments are likely higher than those in the deep sea (Douglas and 261 Adeney, 2000; Koschinsky and Hein, 2003), but these fluxes are not well-constrained. Therefore, we use an estimate of 2.3-5 µg Co cm<sup>-3</sup> kyr<sup>-1</sup> (Krishnaswami, 1976) from 262 263 deep-sea pelagic sediments for an average authigenic oxic Co MAR.

264

#### 265 3.3 Euxinic sedimentary Co sinks

Modern sulfidic (sulfide in porewaters) or euxinic (sulfide in bottom waters) environments include basins where authigenic Fe(III) (oxyhydr)oxides and Mn(III/IV) oxides are reductively dissolved below the  $O_2$ -H<sub>2</sub>S transition zone, releasing associated Co (Dryssen and Kremling, 1990; Öztürk, 1995; Viollier et al., 1995). To estimate an

euxinic Co MAR, we subtracted the average terrigenous Co/AI ratio (198 µg g<sup>-1</sup>) from 270 the Co/AI ratio of euxinic sediments (204  $\mu$ g g<sup>-1</sup>; within errors) from the perennially 271 272 euxinic Cariaco basin near Venezuela (Piper and Dean, 2002). Utilizing an average 273 sedimentation rate, density, and porosity for euxinic Cariaco sediments (Lyons et al., 2003), our estimated euxinic Co MAR is 5 µg Co cm<sup>-3</sup> kyr<sup>-1</sup> (**Table 1**). We acknowledge 274 275 that there are large errors in this estimate, and higher euxinic Co MAR are observed in 276 restricted basins (Brumsack, 1989; Hetzel et al., 2009). Although Co is likely enriched 277 above detrital levels in euxinic sediments, there is almost an order of magnitude lower 278 enrichment than metals that form strong sulfide complexes (e.g., Mo), which can be 279 enriched up to 100x above concentrations in oxic sediments (Algeo and Maynard, 2004). Cobalt MAR in euxinic sediments below open marine conditions (5 µg Co cm<sup>-3</sup> 280 kyr<sup>-1</sup>) are similar to Co MAR in oxic marine sediments (2.3 to 5 µg Co cm<sup>-3</sup> kyr<sup>-1</sup>), in 281 282 contrast to Mo (see Scott et al., 2008), demonstrating that expansion of euxinic 283 sediments at the expense of oxic sediments, or vice versa, should not result in major 284 changes to the Co reservoir.

285

#### 286 3.4 Anoxic sedimentary Co sinks

In anoxic marine sediments lacking dissolved sulfide, Fe(III) (oxyhydr)oxides and Mn(III/IV) oxides are subject to dissimilatory microbial reduction. Fluxes of Co(II) and Mn(II) have been observed out of sediments underlying oxygen- and sulfide-poor bottom water (Brumsack, 1989; Saito, 2004), and plumes of dissolved Co mobilized from anoxic sediments have been observed over oxygen minimum zones (OMZs; Noble et al., 2012), demonstrating the mobility of Co under anoxic conditions. While

293 remobilization under anoxic conditions is an important source of Co in some coastal 294 environment, this process does not represent an exogenous supply of Co, and so we 295 have not included reducing sediments as a source in flux estimates. Because Co is 296 readily mobilized from anoxic sediments, there is no significant flux of Co to anoxic 297 sediments, and Co in anoxic sediments solely reflects what is added with detrital 298 minerals (Brumsack, 1989; van der Weijden et al., 2006). Thus, a decrease in the extent 299 of anoxic sediments at the expense of oxic or euxinic sediments will decrease the size 300 of dissolved Co reservoir, while expansion of anoxic sediments should increase the size 301 of the reservoir.

302 Generally speaking, sediments deposited under an anoxic but non-sulfidic water 303 column, which are often referred to as ferruginous sediments, are also unlikely to 304 permanently remove Co. Rare in the modern but common in the Precambrian, 305 ferruginous sediments are characterized by overlying water column with anoxic 306 conditions with Fe(II) as the main redox buffer (Planavsky et al., 2011). These redox 307 conditions also allowed for the deposition of iron formations (IF), which are likely to be a 308 significant Co sink (Fig. 4). However, IFs reflect stabilization of Fe(III) (oxyhydr)oxides 309 under anoxic conditions where there was anomalously high local Fe(III) fluxes. 310 Furthermore, most oxide facies IF are found in deep water settings, and oxides are 311 preserved due to a lack of sufficient organic carbon to drive complete Fe(III) reduction 312 (Konhauser et al., 2005). Therefore, IF likely have higher capacities for Co burial (with 313 authigenic Fe(III) (oxyhydr)oxides) than modern anoxic sediments, although IFs 314 represent a small fraction of overall marine ferruginous settings.

315

#### 316 4. Archives of Marine Co concentrations

We propose that sedimentary Co concentrations can serve as an archive of marine Co concentrations. We use this premise to evaluate how key sources and sinks for Co have varied through time. This compilation also informs the evolution of marine redox conditions. We focus on two types of sedimentary archives: those in which Co was sequestered by authigenic Fe(III) (oxyhydr)oxides (IF database), or by iron sulfides (sedimentary pyrite and euxinic shale databases).

323

#### 324 4.1 Iron formations as a Co archive

325

326 Iron(III) (oxyhydr)oxides, generally thought to be the precursor phases to most IF, 327 have extremely large and reactive surfaces that extensively adsorb cations, including 328 Co(II), at marine pH (Dzombak and Morel, 1990). Therefore, we propose that the record 329 of authigenic Co enrichment in IF can be used to evaluate large-scale changes in 330 marine Co concentrations through time. Similar chemical principles justified using Ni, P, 331 Cr and Zn enrichments in IF to track changes in seawater concentrations of these 332 elements (Konhauser et al., 2011; Konhauser et al., 2009; Planavsky et al., 2010b; 333 Robbins et al., 2013). Precambrian IF are chemical precipitates with minor detrital input. 334 Authigenic, but diagentically and metamorphically altered, Fe-rich (hematite, magnetite, 335 siderite) and Si-rich (quartz) phases dominate the mineralogy of IF, and so their trace 336 element composition is often inferred to reflect input of these elements from authigenic 337 vs. detrital phases. Post-depositional alteration of the primary trace element seawater signatures is generally minimal unless IF have experienced hydrothermal alteration or 338 339 near surface weathering (Bau and Moeller, 1993).

340 Historically, Precambrian IF are divided into Algoma-type, which have a spatially 341 limited extent and formed in proximity to volcanic and hydrothermal settings, and 342 Superior-type, which are more extensive and where deposited under marine conditions 343 on a continental shelf or an isolated basin. Both deposits are represented in our dataset 344 and we assign each IF as being Algoma- or Superior-type for simplicity; in reality there 345 is a gradation between these IF types (see Bekker et al., 2010). Large, basin-scale IF 346 deposition experienced a hiatus in the Middle Proterozoic, and a return to IF deposition 347 in the Neoproterozoic was followed by permanent cessation of IF deposition. The lack of 348 IF in intervening intervals is evident in our compilation. We further utilize exhalite 349 deposits and oolitic ironstones to extend the record of Co burial with authigenic Fe oxide 350 facies into the Phanerozoic.

We utilize an expanded dataset of Konhauser et al. (2011; 2009), comprising published values as well as new data acquired by bulk analysis and *in situ* LA-ICP-MS. **Supplementary Table 1** reports Co, Al, Ti, Fe, Mn, and S concentrations (where available) for the 1353 Co data points used in this study. The supplementary information also includes references for the published data and the descriptions of iron formations analyzed in this study.

357

#### 358 4.2 Pyrite as a Co archive

The partitioning of Co into iron sulfide phases is dependent on Co and Fe concentrations, but importantly for our purposes, it appears to be largely independent of the amount of hydrogen sulfide (Morse and Arakaki, 1993). In most sulfidic environments, dissolved  $Fe^{2+}$  concentrations are near levels predicted from equilibrium

with the amorphous Fe-S phase mackinawite (e.g. Helz et al., 2011). Finally, silicate phases react with sulfide 10<sup>8</sup>X more slowly than Fe(III) (oxyhydr)oxide minerals (Canfield et al., 1992), so Co in detrital minerals should not contribute to Co concentrations in pyrite. Therefore, it is reasonable to assume that the degree of authigenic Co enrichment in sediments deposited below euxinic waters should, to a first order, reflect the dissolved Co concentrations in the water column.

369 In order to use trace element concentrations within pyrite as proxies for seawater 370 concentrations during sediment deposition, it is essential that (1) pyrites formed within 371 the sediments that host them, and (2) the metal inventory of pyrite was not overprinted 372 by secondary alteration processes. In the absence of free oxygen in the Archean 373 atmosphere, detrital pyrite was delivered to marine sediments (Rasmussen and Buick, 374 1999). Therefore, only sulfides with early diagenetic textures (e.g. nodules or 375 disseminated grains) From shales with abundant organic carbon and sulfur and were 376 included in this study (Rouxel et al., 2005), although not all of the sediments included in 377 this study have been definitively demonstrated to have been deposited under euxinic 378 conditions. Post-depositional disturbances to metal content were screened by selecting 379 samples with no obvious sign of alteration (Rouxel et al., 2005; Rouxel et al., 2006)

Individual pyrite grains from black shales were digested and trace element data were acquired by Thermo Element2 HR-ICP-MS at Woods Hole Oceanographic Institution as described by Rouxel et al. (2005). A basic description of each sample, as well as the geological setting and age constrains for the host rock, are reported by Rouxel et al. (2005). Previously unreported samples include Devonian-age black shales from the Illinois basin, pyrite nodules from the ca. 1.8 Ga Gunflint Formation of Kakabeca Falls in

386 Ontario, Canada, and pyrite from the ca. 2.7 Ga Manjeri Formation of the Belingwe Belt, 387 Zimbabwe. Cobalt concentrations are reported in **Supplementary Table 2**. Trace 388 element compositions of pyrite from modern anoxic sediments are taken from Huerta-389 Diaz and Morse (1992) and reference cited therein.

390

#### 391 4.3 Bulk euxinic shales as a Co archive

392 Cobalt is enriched in sediments deposited under euxinic conditions (Algeo and 393 Maynard, 2004), and the shales used in this study have Mo contents >25 ppm, 394 consistent with euxinia (Scott and Lyons, 2012). Authigenic Co was distinguished from 395 detrital Co via normalization to a conservative element, in this case AI. This approach is 396 justified as the Co/AI ratio of fine-grained material derived from continents has varied 397 little through time (Condie, 1993), and is similar amongst several compilations (Condie, 398 1993; Kamber et al., 2005; Wedephol, 1971). The Co and Al values for euxinic 399 sediments used in this study have all been previously published (see **Supplementary** 400 references). Because it is not always straightforward to distinguish detrital from 401 authigenic trace elements in shales (e.g. Van der Weijden, 2002), we emphasize that 402 the IF and pyrite datasets are likely to be the most robust indicators of the marine 403 reservoir.

404

#### 405 4.4 Statistical analysis of Co datasets

When grouped by ages that correspond to global events (described below), Co concentrations were log-normally distributed. The statistical differences between average time-binned values were compared using an unpaired t-test of log

409 concentration values. The *p* values for these comparisons are reported in **Table 2.** The 410 mean and one standard deviation (SD) of log concentration values were then back-411 transformed to concentration values, and these are reported as mean ( $\mu$ g g<sup>-1</sup>) ·/ SD in 412 accordance with the multiplicative nature of a log-normal distribution (Limpert et al., 413 2001).

- 414
- 415 **5. Evolution of the marine Co reservoir**

#### 416 5.1 Reconstructing changes in Co sources and sinks through Earth history

417 The datasets of Co in IF, pyrite and shale reveal time-resolved patterns in the 418 delivery of Co to marine sediments, and thereby indicate first-order changes to the 419 marine Co reservoir through time (**Fig. 4**). The average Co/Ti ( $\mu$ g g<sup>-1</sup>) of IF ≥2.80 Ga 420 (79.85 ·/ 1.72) are significantly lower than IF deposited between 2.75 to 1.88 Ga (150.57 421 / 2.67). Average values then significantly drop in IF, exhalite, and oolitic ironstones 422 deposited between 1.72 Ga and modern times (62.25 / 1.84; Table 2), despite that 423 exhalites are prime records of locally derived hydrothermal Co. There is also a 424 significant difference between the average concentrations of Co (ppm) in pyrites from 425 shales deposited between 2.8 and 1.84 Ga (7.34 / 1.77) and those deposited from 1.8 426 to 0.3 Ga (3.87 / 1.96; **Table 2**), signifying a concordance of the IF and shale pyrite Co 427 records, and likely global-scale trends in marine Co concentrations.

Higher seawater Co concentrations in the interval between 2.8 and 1.84 Ga reflect
pervasive anoxia and a higher hydrothermal Co flux to the marine reservoir during the
emplacement of oceanic crust, likely due in part to several mantle plume events at this

431 time (Barley et al., 2005; Rasmussen et al., 2012). These events also likely supplied the 432 Fe for major IF deposited from 2.5 to 2.4 Ga, and again between 2.0 and 1.8 Ga (Barley 433 et al., 1997; Rasmussen et al., 2012). In hydrothermal systems, the supply of Co tracks 434 that of Fe (Douville et al., 2002) because the solubility of both elements is enhanced at 435 higher temperature and Cl<sup>-</sup> concentrations (Metz and Trefry, 2000). Archean-aged 436 hydrothermal systems are thought to have experienced higher heat flow, enhancing the 437 supply of Fe (Isley, 1995), and likely Co to seawater. Higher Co concentrations from 438 Archean hydrothermal fluids are also more likely due to the prevalence of ultramafic 439 oceanic crust (Arndt, 1983). Compositional control on Co concentrations in 440 hydrothermal fluids is indicated in the ultramafic Rainbow vent field on the Mid-Atlantic 441 Ridge, where Co concentrations reach up to 13 µM Co (Douville et al., 2002), an enrichment of at least 10<sup>5</sup> above seawater concentrations. Persistent anoxia would 442 443 have allowed the dispersion of dissolved Co plumes without trapping near source by 444 oxidative scavenging (Noble et al., 2012). These factors indicate an increased 445 proportion of hydrothermal Co fluxes relative to continental Co fluxes in comparison to 446 modern Co inputs (Table 1).

The Co concentrations in younger than 1.84 Ga IF are comparable to those prior to 2.8 Ga (**Table 2**), potentially indicating that weathering of mafic to ultramafic Neoarchean continental crust is not an essential aspect of the large enrichments. This is in contrast to Ni, whose supply to oceans from weathering of emergent oceanic plateaus waned after 2.7-2.6 Ga (Kamber, 2010; Konhauser et al., 2009). Although Co and Ni have generally similar low-temperature geochemical behavior, they are decoupled during high-temperature hydrothermal alteration. Nickel is not as efficiently

454 leached as Co, resulting in low hydrothermal Ni fluxes (Douville et al., 2002). 455 Furthermore, Co-chloride complexes are more stable than Cu-, and, probably, Ni-456 chloride complexes, resulting in higher Co solubility at low temperatures (Metz and 457 Trefry, 2000). The increase in marine sediment Co concentrations after ca. 2.8 Ga may 458 be driven by changes in the riverine flux of Co from the continents due to increased, 459 permanent, subaerial exposure. Other authors have suggested the emergence of 460 continents between 2.9 and 2.7 Ga (e.g. Pons et al., 2013 and references within). 461 However, the crustal growth rate slows and Co concentrations drop at 2.5 Ga, from 22-462 25 ppm to 15 ppm (Condie, 1993), in the midst of the highest sedimentary Co 463 concentrations (Fig. 4 and 5).

464 We propose that the drop in Co concentrations in marine sediments that occurs after 465 1.84 Ga, and reflects a cessation of hydrothermal activity and the emplacement of large 466 igneous provinces (Rasmussen et al., 2012). As supply of hydrothermal Fe and 467 deposition of massive IF waned in the late Paleoproterozoic, so too did the 468 hydrothermal Co flux, shifting towards modern conditions in which continentally-derived 469 Co dominates Co influx (**Table 1**). Hydrothermal supply to the oceans reached modern 470 levels by 0.7-0.8 Ga (Derry and Jacobsen, 1988), with episodic larger mantle inputs re-471 occurring throughout the Proterozoic and Phanerozoic (Peng et al., 2011; Veizer et al., 472 1983). Additional Middle Proterozoic samples would be needed to test whether later 473 mantle plume events resulted in a return to globally high marine Co concentrations.

The drop in seawater Co concentrations after 1.88 Ga occurs at a time when the extent of euxinic environments in the oceans increased (Poulton et al., 2004) at the expense of ferruginous sediments. Without well-constrained depositional rates for IF, it

477 is impossible to estimate Co MAR from ferruginous settings, although our IF dataset 478 attests to the fact that Co is effectively buried under ferruginous conditions. 479 Nevertheless, given that IFs are rare marine sediments, the contribution of ferruginous 480 sediments to overall Co removal in the oceans was likely low. Further, as stressed 481 above, the Co sink associated with ferruginous settings will be lower than for oxic 482 sediments; although Fe(III) (oxyhydr)oxides sorb Co, Mn(III/IV) oxides, which form at 483 higher Eh, are much more effective at scavenging Co from seawater (Stockdale et al., 484 2010). Therefore, expansion of euxinic settings to less than 10% of seafloor area in the 485 Middle Proterozoic (Reinhard et al., 2013), are unlikely to explain the drop in the Co 486 reservoir size (cf. Saito et al., 2003) without invoking a waning hydrothermal Co source. 487 Significant areal expansion of oxic and euxinic sediments might explain the drop in the 488 Co reservoir, but oxic conditions suitable for Co scavenging were likely confined to 489 Middle Proterozoic surface waters (Planavsky et al., 2010a), and sediments deposited 490 under oxic conditions were of limited extent (Reinhard et al., 2013).

491 The logarithmic range of Co concentrations in sediments, even those from the same 492 formation, is a phenomenon that has been observed for other trace elements (e.g. Zn; 493 Robbins et al., 2013; Scott et al., 2012). This variability is likely primary, based on 494 similar phenomena in modern authigenic sediments (Fig. 2 and 4). For Co, this may 495 reflect temporal variability in marine Co concentrations, which is expected because Co 496 is a non-conservative element within the oceans and has an extremely short residence 497 time in seawater, 280 years by our estimate (Table 1; 40-120 years; Saito and Moffett, 498 2002). Due to its short residence time, marine Co concentrations respond quickly to 499 perturbations in sources or sinks, such as the development of OMZ that fluctuate on

500 decadal time scales (Noble et al., 2012; Stramma et al., 2008). The highest IF Co/Ti (nearly 160,000  $\mu$ g g<sup>-1</sup>) and pyrite Co (nearly 2000 ppm) are found in the 2.32 Ga 501 502 Timeball Hill Formation and the underlying Rooihoogte formations. Post-depositional hydrothermal overprint is not likely responsible for elevated Co concentrations because 503 504 they do not correspond to high Pb or Cu, concentrations (data not shown), which would 505 suggest mineralization. Some of this variation may be primary, and representative of 506 temporally or spatially variable Co concentrations within the basin. However, some 507 variability could be tied to re-distribution between Fe-phases during diagenesis. Despite 508 these variations, the robust statistical differences in time-binned averages (Table 2) 509 validate that shifts in sedimentary Co map onto global events, and hence, indicate 510 reservoir changes.

Although there are no significant changes in the average Co concentrations from 511 512 Middle Proterozoic to Phanerozoic in any of the sedimentary records (**Table 2**), there is 513 significant variability in Phanerozoic euxinic shales (Fig. 5), many of which were 514 deposited during ocean anoxic events (OAE), which reflect transient rather than 515 pervasive anoxic conditions. The average Co/Al ratios from euxinic black shales 516 deposited during the Cretaceous OAE-2A at Demerera Rise are ~2X larger than euxinic 517 sediments deposited before or after (their Fig. 9; Hetzel et al., 2009). This is 518 dramatically different from other redox-sensitive metals such as Mo and V, whose 519 restricted supply was exhausted during the OAE, leading to depletions of Mo and V 520 during the peak of the OAE relative to sediments deposited before and after. Cobalt is 521 mobilized from anoxic sediments (Noble et al., 2012), and therefore increased Co burial 522 in euxinic sediments might reflect this greater reservoir during anoxic events, and in fact

523 be a proxy for low-oxygen conditions (Saito et al., 2010). OAE Co enrichments may also 524 be linked to, or augmented by a hydrothermal Co pulse (e.g. Brumsack, 2006). 525 Importantly, there is independent evidence for increased hydrothermal input from a 526 sharp shift toward less radiogenic (hydrothermally-derived) initial Os isotope values 527 during the onset of the OAE (Turgeon and Creaser, 2008). Furthermore, other authors 528 have also documented sedimentary Co increases during OAE intervals linked to 529 hydrothermal activity (Orth et al., 1993; Snow et al., 2005). Therefore, the OAE Co 530 records are consistent with the notions developed above that anoxia and hydrothermal 531 activity play a critical role in the global marine Co cycle, and that marine Co 532 concentrations respond on shorter timescales than conservative elements such as Mo.

533 Surprisingly, we find little evidence for a change in the marine Co reservoir with the 534 deep ocean oxygenation, potentially beginning as early as 635 Ma (Sahoo et al., 2012). The average Co/AI ( $\mu q q^{-1}$ ) for Proterozoic euxinic shales (11.51 / 1.73) is not 535 significantly different from Phanerozoic-aged shales (9.33 ·/ 1.97), although we 536 537 emphasize that Phanerozoic shales are dominated by OAE samples, and likely reflect 538 transient anoxia. There is also no statistical support for changes in IF or shale pyrite Co 539 concentrations during similar time intervals (data not shown). We note however, that a 540 paucity of datapoints from the Middle Proterozoic for all three databases hinders 541 interpretation of changes to the Co reservoir with deep ocean oxygenation. The highest 542 Phanerozoic Co concentrations occur in exhalites, which demonstrate that near-source 543 scavenging reactions prevent hydrothermal Co dispersal under oxic conditions, and 544 therefore Phanerozoic exhalites likely reflect only local Co concentrations. Non-OAE 545 euxinic shale pyrites would likely best track changes in the Co reservoir associated with

ocean oxygenation. Because expanding oxic sediments at the expense of anoxic should
enhance Co removal, and Neoproterozoic hydrothermal activity is likely similar to
modern (Derry and Jacobsen, 1988), ocean ventilation should have further decreased
the Co reservoir size.

- 550
- 551

#### 5.3 Marine Cobalt reservoir size and biological evolution

552 Our empirical record of the marine Co reservoir affords an opportunity to discuss 553 hypotheses of Co utilization in biology, and to consider how Co-utilization in aquatic 554 organisms fit to these hypotheses. The biological utilization of metalloproteins may 555 reflect the availability of elements in the environment in which the protein first appeared 556 (e.g. Nisbet and Fowler, 1996). Genomic analyses of all three domains of life indicate 557 that Co-binding proteins originated after 3.3 Ga (David and Alm, 2011). Given the 558 uncertainties in this age stated by the authors (>250 My), it is feasible that origin of 559 many Co-binding proteins coincides with the enhanced marine Co availability we 560 observe after 2.8 Ga, generally supporting the availability hypothesis. However, Co is 561 chemically suited to catalyze reactions involving hydrogen rather than oxygen (Fraústo 562 da Silva and Williams, 2001), and any preferential Co utilization by early organisms may 563 simply reflect the abundance of reduced energy sources such as methane, carbon 564 monoxide, and hydrogen on the early Earth (Zerkle et al., 2005). Because higher Co 565 availability is linked to periods in Earth's history when the oceans were anoxic, had on 566 average lower Co burial rates, higher Co mobility, and probably longer Co residence 567 times, environmental availability and catalytic suitability may both be reflected in the 568 utilization of Co in organisms or proteins that evolved early.

569 Consistent with a greater utilization of Co by early organisms, bacteria and archaea 570 have a greater number of genes that encode for Co-binding proteins (Zhang and 571 Gladyshev, 2010), and their genomes encode a larger proportion of Co-binding proteins 572 than eukarya (Dupont et al., 2006). In contrast, a lack of encoded Co-binding proteins in 573 eukarya should indicate evolution predominantly after 1.8 Ga. This is broadly consistent 574 with initial diversification of eukaryotes in the middle to late Proterozoic (Knoll et al., 575 2007). The persistence of the cobalamin-requiring gene *metH* in eukaryotic 576 phytoplankton, involved in biosynthesis of the essential amino acid methionine, 577 suggests that lower marine Co concentrations were not a sufficient selection pressure to 578 drive loss of the *metH* gene in favor of a cobalamin-independent but less efficient gene 579 (Bertrand et al., 2013), or that key Co-binding proteins were maintained and few new 580 Co-binding proteins were acquired during genome expansion. Alternately, the 581 persistence of *metH* in eukaryotic phytoplankton may reflect a later acquisition (Croft et 582 al., 2005), and it often occurs in eukaryotic phytoplankton that already contained the 583 cobalamin-independent gene (Helliwell et al., 2011). Thus, eukaryotic *metH* persistence 584 may be related to its efficiency rather than Co availability.

Enzymes that directly bind Co rather than cobalamin also offer insight into how metal availability regulates enzyme utilization. Both diatoms and eukaryotic algae can substitute Co (or Cd) for Zn in the carbonic anhydrase enzyme that interconverts  $CO_2$ and bicarbonate when Zn concentrations are limiting (Morel et al., 1994; Saito and Goepfert, 2008). Such substitution may be a strategy for coastal algae to deal with intense metal drawdown during algal blooms (Saito and Goepfert, 2008), but also indicates that expression of metal-binding proteins encoded at the genomic level are

592 affected by temporally and spatially variable metal concentrations. The trends in Co 593 sedimentary records presented here reflect geological control over element delivery and 594 burial: short-term and spatial variability will therefore not be resolvable with our dataset. 595 Furthermore, the amount of metal-binding protein expressed (i.e. the metallome) should 596 fluctuate with physical and chemical conditions and the physiological state of the cell 597 (Bertrand et al., 2013; Saito et al., 2011). Proteomic records are therefore an important 598 complement to the genome in understanding why utilization of metal-binding proteins persist, are lost or acquired as metal concentrations change. 599

600 Finally, although genomic utilization may reflect availability of metals during 601 evolution, it can also indicate later adaptations to changing metal abundances. For 602 instance marine cyanobacteria have an absolute requirement for Co that cannot be met 603 by other metals (Saito et al., 2002; Sunda and Huntsman, 1995), which again may 604 reflect evolution in largely anoxic or sulfidic oceans with greater Co availability (Saito et 605 al., 2003), yet thrive in the oxic oceans where Co concentrations are often less than 40 606 pM. Cobalt utilization may have persisted in cyanobacteria as Co availability declined 607 due to the acquisition of Co-binding ligands (Saito and Moffett, 2001; Saito et al., 2005). 608 The hypothesis that availability dictates utilization implies that the earliest life lacked 609 strategies for acquisition of metals (Nisbet and Fowler, 1996). However, it is clear that 610 modern organisms possess strategies to deal with limitation. Thus, the evolutionary 611 history of metal-acquisition genes may be an important consideration when comparing 612 metal availability to biological utilization, and many of these proteins are still being 613 identified (Zhang and Gladyshev, 2010).

614

#### 615 6. Conclusions

616 Trace elements are proxies for tracking marine redox evolution, but most studies 617 have focused on metals that partition strongly into anoxic or sulfidic sediments (e.g., 618 Mo). For Co, and Fe and Mn, which have short residence times in the modern ocean, 619 marine concentrations respond dynamically to changes in delivery and removal. High 620 seawater Co concentrations from ~2.8-1.84 Ga, recorded by IF and authigenic pyrites, 621 resulted from widespread anoxia and enhanced hydrothermal activity and are probably 622 linked to Fe fluxes that resulted in the deposition of IF. The marine Co reservoir 623 decreased after ~1.84 Ga due to waning hydrothermal Co delivery. The expansion of 624 euxinic sediments at the expense of anoxic sediments, which are a negligible sink for 625 Co, may have also contributed to the Middle Proterozoic Co reservoir decrease. 626 Variability of Phanerozoic IF and euxinic shale Co concentrations are linked to localized 627 hydrothermal activity and/or transient anoxic conditions, and as such obscure any global 628 changes in the marine Co reservoir associated with deep-water oxidation. Our study of 629 the concentrations of Co in marine sediments through time reveals a more nuanced 630 view of the marine Co reservoir through Earth's history than is possible with theoretical 631 models based on thermodynamic equilibrium (e.g. Saito et al., 2003). This emerging 632 view of the evolution of the marine Co reservoir through time provides a framework for 633 interpreting Co availability influenced the acquisition and utilization of Co in biology.

634

*Acknowledgements* EDS acknowledges support of the National Science Foundation
(NSF) IRFPand a Deutsche Forschungsgemeinschaft grant. NJP acknowledges support
of the National Science Foundation EAR-PF and NSF ELT program. SVL gratefully

638 acknowledges postdoctoral fellowship support from NSERC and LabexMER. Discovery 639 Grants and CGS-M from NSERC supported KOK, AB, and LJR, respectively. OR 640 received support from Europole Mer and IFREMER. SJM was supported by the NASA 641 Exobiology Program, NASA's Astrobiology Institute Fund for International Cooperation, 642 the University of Colorado Center for Astrobiology, J.W. Fulbright Foundation, University 643 of Colorado's Office of the Vice Chancellor for Research, and a sabbatical stay at the 644 Centre de Recherches Pétrographiques et Géochimiques (CRPG-Nancy). This 645 manuscript benefitted from helpful discussions with Martin Wille.

#### 647 **REFERENCES**

- Algeo, T.J., Maynard, J.B., 2004. Trace-element behavior and redox facies in core
  shales of Upper Pennsylvanian Kansas-type cyclothems. Chemical Geology 206, 289318.
- Anbar, A.D., 2008. Elements and Evolution. Science 322, 1481-1483.
- 652 Arndt, N.T., 1983. Role of a thin, komatiite-rich oceanic crust in the Archean plate-653 tectonic process. Geology 11, 372-375.
- Banerjee, R., Ragsdale, S.W., 2003. The many faces of Vitamin B12: catalysis by cobalamin-dependent enzymes. Annual Review of Biochemistry 72, 209-247.
- Barley, M.E., Bekker, A., Krapež, B., 2005. Late Archean to Early Paleoproterozoic
  global tectonics, environmental change and the rise of atmospheric oxygen. Earth and
  Planetary Science Letters 238, 156-171.
- Barley, M.E., Pickard, A.L., Sylvester, P.J., 1997. Emplacement of a large igneous
  province as a possible cause of banded iron formation 2.45 billion years ago. Nature
  385, 55-58.
- 662 Bau, M., Moeller, P., 1993. Rare earth element systematics of the chemically 663 precipitated component in Early Precambrian iron formations and the evolution of the 664 terrestrial atmosphere-hydrosphere-lithosphere system. Geochimica et Cosmochimica 665 Acta 57, 2239-2249.
- Beak, D.G., Kirby, J.K., Hettiarachchi, G.M., Wendling, L.A., McLaughlin, M.J.,
  Khatiwada, R., 2011. Cobalt Distribution and Speciation: Effect of Aging, Intermittent
  Submergence, In Situ Rice Roots. Journal of Environmental Quality 40, 679-695.
- Bekker, A., Slack, J.F., Planavsky, N., Krapez, B., Hofmann, A., Konhauser, K.O.,
  Rouxel, O.J., 2010. Iron Formation: The Sedimentary Product of a Complex Interplay
  among Mantle, Tectonic, Oceanic, and Biospheric Processes. Economic Geology 105,
  467-508.
- Bertrand, E.M., Moran, D.M., McIlvin, M.R., Hoffman, J.M., Allen, A.E., Saito, M.A.,
  2013. Methionine synthase interreplacement in diatom cultures and communities:
  Implications for the persistence of B12 use by eukaryotic phytoplankton. Limnol.
  Oceanogr. 58, 1431-1450.
- 677 Broecker, W.S., 1971. A kinetic model for the chemical composition of sea water. 678 Quaternary Research 1, 188-207.
- Broecker, W.S., Peng, T.-H., 1982. Tracers in the Sea. Lamont-Doherty Geological
  Observatory, Columbia University, Palisades, New York.

- 681 Brumsack, H.-J., 1989. Geochemistry of recent TOC-rich sediments from the Gulf of 682 California and the Black Sea. Geologische Rundschau 78, 851-882.
- 683 Brumsack, H.-J., 2006. The trace metal content of recent organic carbon-rich 684 sediments: Implications for Cretaceous black shale formation. Palaeogeography, 685 Palaeoclimatology, Palaeoecology 232, 344-361.
- 686 Canfield, D.E., Raiswell, R., Bottrell, S., 1992. The reactivity of sedimentary iron 687 minerals toward sulfide. American Journal of Science 292, 659-683.
- 688 Carr, M.H., Turekian, K.K., 1961. The geochemistry of cobalt. Geochimica et 689 Cosmochimica Acta 23, 9-60.
- 690 Condie, K.C., 1993. Chemical composition and evolution of the upper continental crust: 691 Contrasting results from surface samples and shales. Chemical Geology 104, 1-37.
- 692 Croft, M.T., Lawrence, A.D., Raux-Deery, E., Warren, M.J., Smith, A.G., 2005. Algae 693 acquire vitamin B12 through a symbiotic relationship with bacteria. Nature 438, 90-93.
- Daskalakis, K.D., Helz, G.R., 1992. Solubility of CdS (Greenockite) in sulfidic waters at
  25C. Environmental Science & Technology 26, 2462-2468.
- David, L.A., Alm, E.J., 2011. Rapid evolutionary innovation during an Archaean genetic
  expansion. Nature 469, 93-96.
- 698 Derry, L.A., Jacobsen, S.B., 1988. The Nd and Sr isotopic evolution of Proterozoic 699 seawater. Geophysical Research Letters 15, 397-400.
- Douglas, G.B., Adeney, J.A., 2000. Diagenetic cycling of trace elements in the bottom
  sediments of the Swan River Estuary, Western Australia. Applied Geochemistry 15,
  551-566.
- Douville, E., Charlou, J.L., Oelkers, E.H., Bienvenu, P., Jove Colon, C.F., Donval, J.P.,
  Fouquet, Y., Prieur, D., Appriou, P., 2002. The rainbow vent fluids (36°14'N, MAR): the
  influence of ultramafic rocks and phase separation on trace metal content in MidAtlantic Ridge hydrothermal fluids. Chemical Geology 184, 37-48.
- Dryssen, D., Kremling, K., 1990. Increasing hydrogen sulfide concentration and tracemetal behavior in the anoxic Baltic waters. Marine Chemistry 30, 193-204.
- Dupont, C.L., Yang, S., Palenik, B., Bourne, P.E., 2006. Modern proteomes contain
  putative imprints of ancient shifts in trace metal geochemistry. Proceedings of the
  National Academy of Sciences 103, 17822-17827.
- Dzombak, D.A., Morel, F.M.M., 1990. Surface Complexation Modeling: Hydrous Ferric
  Oxide. John Wiley & Sons, Inc.

- Elderfield, H., Schultz, A., 1996. Mid-ocean ridge hydrothermal fluxes and the chemical
  composition of the ocean. Annual Review of Earth and Planetary Sciences 24, 191-224.
- 716 Fraústo da Silva, J.J.R., Williams, R.J.P., 2001. The biological chemistry of the 717 elements, 2nd
- 718 ed. Oxford University Press, New York.
- Froelich, P.N., Klinkhammer, G.P., Bender, M.L., Luedtke, N.A., Heath, G.R., Cullen, D.,
  Dauphin, P., Hammond, D., Hartman, B., Maynard, V., 1979. Early oxidation of organic
  matter in pelagic sediments of the eastern equatorial Atlantic: suboxic diagenesis.
  Geochimica et Cosmochimica Acta 43, 1075-1090.
- Gaillardet, J., Viers, J., Dupre, B., 2003. 5.09 Trace elements in river waters, in: Drever,
  J.I. (Ed.), Surface and Ground Water, Weathering, and Soils. Elsevier, pp. 225-272.
- 725 German, C.R., Campbell, A.C., Edmond, J.M., 1991. Hydrothermal scavenging at the
- Mid-Atlantic Ridge: Modification of trace element dissolved fluxes. Earth and Planetary
   Science Letters 107, 101-114.
- Glassley, W.E., Piper, D.Z., 1978. Cobalt and scandium partitioning versus iron content
  for crystalline phases in ultramafic nodules. Earth and Planetary Science Letters 39,
  173-178.
- Helliwell, K.E., Wheeler, G.L., Leptos, K.C., Goldstein, R.E., Smith, A.G., 2011. Insights
  into the Evolution of Vitamin B12 Auxotrophy from Sequenced Algal Genomes.
  Molecular Biology and Evolution 28, 2921-2933.
- Helz, G.R., Bura-Nakić, E., Mikac, N., Ciglenečki, I., 2011. New model for molybdenum
  behavior in euxinic waters. Chemical Geology 284, 323-332.
- Hetzel, A., Böttcher, M.E., Wortmann, U.G., Brumsack, H.-J.r., 2009. Paleo-redox
  conditions during OAE 2 reflected in Demerara Rise sediment geochemistry (ODP Leg
  207). Palaeogeography, Palaeoclimatology, Palaeoecology 273, 302-328.
- Ho, T.-Y., Quigg, A., Finkel, Z.V., Milligan, A.J., Wyman, K., Falkowski, P.G., Morel,
  F.M.M., 2003. The elemental composition of some marine phytoplankton. Journal of
  Phycology 39, 1145-1159.
- Hrishceva, E., Scott, S.D., 2007. Geochemistry and morphology of metalliferous
  sediments and oxyhydroxides from the Endeavour segment, Juan de Fuca Ridge.
  Geochimica et Cosmochimica Acta 71, 3476-3497.
- Huerta-Diaz, M.A., Morse, J.W., 1992. Pyritization of trace metals in anoxic marine
  sediments. Geochimica et Cosmochimica Acta 56, 2681-2702.
- 747 Isley, A.E., 1995. Hydrothermal plumes and the delivery of iron to Banded Iron748 Formations. Journal of Geology 103, 169-185.

Kamber, B.S., 2010. Archean mafic–ultramafic volcanic landmasses and their effect on
 ocean–atmosphere chemistry. Chemical Geology 274, 19-28.

Kamber, B.S., Greig, A., Collerson, K.D., 2005. A new estimate for the composition of
weathered young upper continental crust from alluvial sediments, Queensland,
Australia. Geochimica et Cosmochimica Acta 69, 1041-1058.

Knoll, A.H., Summons, R.E., Waldbauer, J.R., Zumberge, J.E., 2007. The geological
succession of primary producers in the oceans., in: Falkowski, P.G., Knoll, A.H. (Eds.),
Evolution of Primary Producers in the Sea. Elsevier, Boston, pp. 133-163.

- Konhauser, K.O., Lalonde, S.V., Amskold, L., Holland, H.D., 2007. Was There Really anArchean Phosphate Crisis? Science 315, 1234.
- Konhauser, K.O., Lalonde, S.V., Planavsky, N.J., Pecoits, E., Lyons, T.W., Mojzsis,
  S.J., Rouxel, O.J., Barley, M.E., Rosiere, C., Fralick, P.W., Kump, L.R., Bekker, A.,
  2011. Aerobic bacterial pyrite oxidation and acid rock drainage during the Great
  Oxidation Event. Nature 478, 369-373.
- Konhauser, K.O., Newman, D.K., Kappler, A., 2005. The potential significance of
  microbial Fe(III) reduction during deposition of Precambrian banded iron formations.
  Geobiology 3, 167-177.
- Konhauser, K.O., Pecoits, E., Lalonde, S.V., Papineau, D., Nisbet, E.G., Barley, M.E.,
  Arndt, N.T., Zahnle, K., Kamber, B.S., 2009. Oceanic nickel depletion and a
  methanogen famine before the Great Oxidation Event. Nature 458, 750-753.
- Koschinsky, A., Hein, J.R., 2003. Uptake of elements from seawater by ferromanganese
  crusts: solid-phase associations and seawater speciation. Marine Geology 198, 331351.
- Krauskopf, K.B., 1956. Factors controlling the concentrations of thirteen rare metals insea-water. Geochimica et Cosmochimica Acta 9, 1-32.
- Kremling, K., 1983. The behavior of Zn, Cd, Cu, Ni, Co, Fe, and Mn in anoxic balticwaters. Marine Chemistry 13, 87-108.
- Krishnaswami, S., 1976. Authigenic transition elements in Pacific pelagic clays.Geochimica et Cosmochimica Acta 40, 425-434.
- Limpert, E., Stahel, W.A., Abbt, M., 2001. Log-normal Distributions across the Sciences:Keys and Clues. BioScience 51, 341-352.
- Lyons, T.W., Werne, J.P., Hollander, D.J., Murray, R.W., 2003. Contrasting sulfur
  geochemistry and Fe/AI and Mo/AI ratios across the last oxic-to-anoxic transition in the
  Cariaco Basin, Venezuela. Chemical Geology 195, 131-157.

- Manceau, A., Drits, V.A., Silvester, E., Bartoli, C., Lanson, B., 1997. Structural
  mechanism of Co2+ oxidation by the phyllomanganate buserite. American Mineralogist
  82, 1150-1175.
- Metz, S., Trefry, J.H., 2000. Chemical and mineralogical influences on concentrations of
   trace metals in hydrothermal fluids. Geochimica et Cosmochimica Acta 64, 2267-2279.
- Moffett, J.W., Ho, J., 1996. Oxidation of cobalt and manganese in seawater via a
  common microbially catalyzed pathway. Geochimica et Cosmochimica Acta 60, 34153424.
- Morel, F.M.M., Reinfelder, J.R., Roberts, S.B., Chamberlain, C.P., Lee, J.G., Yee, D.,
  1994. Zinc and carbon co-limitation of marine phytoplankton. Nature 369, 740-742.
- Morse, J.W., Arakaki, T., 1993. Adsorption and coprecipitation of divalent metals with mackinawite (FeS). Geochimica et Cosmochimica Acta 57, 3635-3640.
- Morse, J.W., Luther III, G.W., 1999. Chemical influences on trace metal-sulfide interactions in anoxic sediments. Geochimica et Cosmochimica Acta 63, 3373-3378.
- Murray, J.W., Dillard, J.G., 1979. The oxidation of cobalt(II) adsorbed on manganesedioxide. Geochimica et Cosmochimica Acta 43, 781-787.
- Murray, K.J., Webb, S.M., Bargar, J.R., Tebo, B.M., 2007. Indirect Oxidation of Co(II) in
   the Presence of the Marine Mn(II)-Oxidizing Bacterium Bacillus sp. Strain SG-1. Applied
   and Environmental Microbiology 73, 6905-6909.
- Musić, S., Gessner, M., Wolf, R.H.H., 1979. Sorption of small amounts of cobalt(II) on iron(III) oxide. Microchimica Acta 71, 105-112.
- Nisbet, E.G., Fowler, C.M.R., 1996. The hydrothermal imprint on life: did heat-shock
  proteins, metalloproteins and photosynthesis begin around hydrothermal vents?
  Geological Society, London, Special Publications 118, 239-251.
- Noble, A.E., Lamborg, C.H., Ohnemus, D.C., Lam, P.J., Goepfert, T.J., Measures, C.I.,
  Frame, C.H., Casciotti, K.L., DiTullio, G.R., Jennings, J., Saito, M.A., 2012. Basin-scale
  inputs of cobalt, iron, and manganese from the Benguela-Angola front to the South
  Atlantic Ocean. Limnol. Oceanogr. 57, 989-1010.
- Noble, A.E., Saito, M.A., Maiti, K., Benitez-Nelson, C.R., 2008. Cobalt, manganese, and
  iron near the Hawaiian Islands: A potential concentrating mechanism for cobalt within a
  cyclonic eddy and implications for the hybrid-type trace metals. Deep-Sea Research II
  55, 1473-1490.
- 815 Orth, C.J., Attrep Jr, M., Quintana, L.R., Elder, W.P., Kauffman, E.G., Diner, R., Villamil, 816 T., 1993. Elemental abundance anomalies in the late Cenomanian extinction interval: a
- 817 search for the source(s). Earth and Planetary Science Letters 117, 189-204.

- 818 Öztürk, M., 1995. Trends of trace metal (Mn, Fe, Co, Ni, Cu, Zn, Cd and Pb) 819 distributions at the oxic-anoxic interface in sulfidic water of the Drammensjord. Marine 820 Chemistry 48, 329-342.
- Peng, P., Bleeker, W., Ernst, R.E., Söderlund, U., McNicoll, V., 2011. U–Pb baddeleyite
  ages, distribution and geochemistry of 925 Ma mafic dykes and 900 Ma
  sills in the North China craton: Evidence for a Neoproterozoic mantle plume. Lithos 127,
  210-221.
- Piper, D.Z., Dean, W.E., 2002. Trace element deposition in the Cariaco Basin,
  Venezuala shelf, under sulfate-reducing conditions a history of the local hydrography
  and global climate, 20 ka to the present, USGS Professional Paper, p. 45 pp.
- Planavsky, N., Bekker, A., Rouxel, O.J., Kamber, B., Hofmann, A., Knudsen, A., Lyons,
  T.W., 2010a. Rare Earth Element and yttrium compositions of Archean and
  Paleoproterozoic Fe formations revisited: New perspectives on the significance and
  mechanisms of deposition. Geochimica et Cosmochimica Acta 74, 6387-6405.
- Planavsky, N.J., McGoldrick, P., Scott, C.T., Li, C., Reinhard, C.T., Kelly, A.E., Chu, X.,
  Bekker, A., Love, G.D., Lyons, T.W., 2011. Widespread iron-rich conditions in the midProterozoic ocean. Nature 477, 448-451.
- Planavsky, N.J., Rouxel, O.J., Bekker, A., Lalonde, S.V., Konhauser, K.O., Reinhard,
  C.T., Lyons, T.W., 2010b. The evolution of the marine phosphate reservoir. Nature 467,
  1088-1090.
- Pons, M.L., Fujii, T., Rosing, M., Quitté, G., Télouk, P., Albarède, F., 2013. A Zn isotope
  perspective on the rise of continents. Geobiology 11, 201-214.
- Poulton, S.W., Fralick, P.W., Canfield, D.E., 2004. The transition to a sulphidic ocean ~1.84 billion years ago. Nature 431, 173-177.
- Rasmussen, B., Buick, R., 1999. Redox state of the Archean atmosphere: Evidence
  from detrital heavy minerals in ca. 3250–2750 Ma sandstones from the Pilbara Craton,
  Australia. Geology 27, 115-118.
- Rasmussen, B., Fletcher, I.R., Bekker, A., Muhling, J.R., Gregory, C.J., Thorne, A.M.,
  2012. Deposition of 1.88-billion-year-old iron formations as a consequence of rapid
  crustal growth. Nature 484, 498-501.
- Reinhard, C.T., Planavsky, N.J., Robbins, L.J., Partin, C.A., Gill, B.C., Lalonde, S.V.,
  Bekker, A., Konhauser, K.O., Lyons, T.W., 2013. Proterozoic ocean redox and
  biogeochemical stasis. Proceedings of the National Academy of Sciences.
- Robbins, L.J., Lalonde, S.V., Saito, M.A., Planavsky, N.J., Mloszewska, A.M., Pecoits,
  E., Scott, C., Dupont, C.L., Kappler, A., Konhauser, K.O., 2013. Authigenic iron oxide
  proxies for marine zinc over geological time and implications for marine eukaryotic
  metallome evolution. Geobiology 11, 295-306.

- Rouxel, O.J., Bekker, A., Edwards, K.J., 2005. Iron Isotope Constraints on the Archean and Paleoproterozoic Ocean Redox State. Science 307, 1088-1091.
- Rouxel, O.J., Bekker, A., Edwards, K.J., 2006. Response to Comment on "Iron Isotope
  Constraints on the Archean and Paleoproterozoic Ocean Redox State. Science 311.
- Sahoo, S.K., Planavsky, N.J., Kendall, B., Wang, X., Shi, X., Scott, C., Anbar, A.D.,
  Lyons, T.W., Jiang, G., 2012. Ocean oxygenation in the wake of the Marinoan
  glaciation. Nature 489, 546-549.
- Saito, M.A., Bertrand, E.M., Dutkiewicz, S., Bulygin, V.V., Moran, D.M., Monteiro, F.M.,
  Follows, M.J., Valois, F.W., Waterbury, J.B., 2011. Iron conservation by reduction of
  metalloenzyme inventories in the marine diazotroph Crocosphaera watsonii.
  Proceedings of the National Academy of Sciences 108, 2184-2189.
- Saito, M.A., Goepfer, T.J., Noble, A.E., Bertrand, E.M., Sedwick, P.N., DiTullio, G.R.,
  2010. A seasonal study of dissolved cobalt in the Ross Sea, Antarctica: micronutrient
  behavior, absence of scavenging, and relationships with Zn, Cd, and P. Biogeosciences
  7, 4059-4082.
- Saito, M.A., Goepfert, T.J., 2008. Zinc-cobalt colimitation of Phaeocystis antarctica.
  Limnol. Oceanogr. 53, 266-275.
- Saito, M.A., Moffett, J.W., 2001. Complexation of cobalt by natural organic ligands in the
  Sargasso Sea as determined by a new high-sensitivity electrochemical cobalt speciation
  method suitable for open ocean work. Marine Chemistry 75, 49-68.
- Saito, M.A., Moffett, J.W., 2002. Temporal and spatial variability of cobalt in the Atlantic
  Ocean. Geochimica et Cosmochimica Acta 66, 1943-1953.
- 877 Saito, M.A., Moffett, J.W., Chisholm, S.W., Waterbury, J.B., 2002. Cobalt limitation and 878 uptake in *Prochlorococcus*. Limnology and Oceanography 47, 1629-1636.
- Saito, M.A., Moffett, J. W. and G. R. DiTullio, 2004. Cobalt and nickel in the Peru
  upwelling region: A major flux of labile cobalt utilized as a micronutrient. Global
  Biogeochemical Cycles 18.
- Saito, M.A., Noble, A.E., Tagliabue, A., Goepfert, T.J., Lamborg, C.H., Jenkins, W.J.,
  2013. Slow-spreading submarine ridges in the South Atlantic as a significant oceanic
  iron source. Nature Geosci 6, 775-779.
- Saito, M.A., Rocap, G., Moffett, J.W., 2005. Production of cobalt binding ligands in a
   *Synechococcus* feature at the Costa Rica upwelling dome. Limnology and
   Oceanography 50, 279-290.
- 888 Saito, M.A., Sigman, D.M., Morel, F.M.M., 2003. The bioinorganic chemistry of the 889 ancient ocean: the co-evolution of the cyanobacterial metal requirements and

- biogeochemical cycles at the Archean-Paleoproterozoic boundary? Inorganica ChimicaActa 356, 308-318.
- 892 Sander, S.G., Koschinsky, A., 2011. Metal flux from hydrothermal vents increased by 893 organic complexation. Nature Geoscience 4, 145-150.
- 894 Scott, C., Lyons, T.W., 2012. Contrasting molybdenum cycling and isotopic properties in 895 euxinic versus non-euxinic sediments and sedimentary rocks: Refining the 896 paleoproxies. Chemical Geology 324-325, 19-27.
- Scott, C., Lyons, T.W., Bekker, A., Shen, Y., Poulton, S.W., Chu, X., Anbar, A.D., 2008.
  Tracing the stepwise oxygenation of the Proterozoic ocean. Nature 452, 456-459.
- Scott, C., Planavsky, N.J., Dupont, C.L., Kendall, B., Gill, B.C., Robbins, L.J., Husband,
  K.F., Arnold, G.L., Wing, B.A., Poulton, S.W., Bekker, A., Anbar, A.D., Konhauser, K.O.,
  Lyons, T.W., 2012. Bioavalability of zinc in marine systems through time. Nature
  Geoscience 6, 125-128.
- Shelley, R.U., Sedwick, P.N., Bibby, T.S., Cabedo-Sanz, P., Church, T.M., Johnson,
  R.J., Macey, A.I., Marsay, C.M., Sholkovitz, E.R., Ussher, S.J., Worsfold, P.J., Lohan,
  M.C., 2012. Controls on dissolved cobalt in surface waters of the Sargasso Sea:
  Comparisons with iron and aluminum. Global Biogeochem. Cycles 26.
- Snow, L.J., Duncan, R.A., Bralower, T.J., 2005. Trace element abundances in the Rock
  Canyon Anticline, Pueblo, Colorado, marine sedimentary section and their relationship
  to Caribbean plateau construction and oxygen anoxic event 2. Paleoceanography 20,
  PA3005.
- 911 Stockdale, A., Davison, W., Zhang, H., Hamilton-Taylor, J., 2010. The association of 912 cobalt with iron and manganese (oxyhydr)oxides in marine sediment. Aquatic 913 Geochemistry 16, 575-585.
- 914 Stramma, L., Johnson, G.C., Sprintall, J., Mohrholz, V., 2008. Expanding Oxygen-915 Minimum Zones in the Tropical Oceans. Science 320, 655-658.
- Sunda, W.G., Huntsman, S.A., 1995. Cobalt and Zinc Interreplacement in Marine
  Phytoplankton: Biological and Geochemical Implications. Limnology and Oceanography
  40, 1404-1417.
- Tagliabue, A., Bopp, L., Dutay, J.-C., Bowie, A.R., Chever, F., Jean-Baptiste, P.,
  Bucciarelli, E., Lannuzel, D., Remenyi, T., Sarthou, G., Aumont, O., Gehlen, M.,
  Jeandel, C., 2010. Hydrothermal contribution to the oceanic dissolved iron inventory.
  Nature Geosci 3, 252-256.
- Takahashi, Y., Manceau, A., Geoffroy, N., Marcus, M.A., Usui, A., 2007. Chemical and
  structural control of the partitioning of Co, Ce, and Pb in marine ferromanganese oxides.
  Geochimica et Cosmochimica Acta 71, 984-1008.

- 926 Toner, B.M., Fakra, S.C., Manganini, S.J., Santelli, C.M., Marcus, M.A., Moffett, J.W.,
- Rouxel, O., German, C.R., Edwards, K.J., 2009. Preservation of iron(II) by carbon-rich
   matrices in a hydrothermal plume. Nature Geosciences 2, 197-201.
- 929 Turgeon, S.C., Creaser, R.A., 2008. Cretaceous oceanic anoxic event 2 triggered by a 930 massive magmatic episode. Nature 454, 323-326.
- Van der Weijden, C.H., 2002. Pitfalls of normalization of marine geochemical data usinga common divisor. Marine Geology 184, 167-187.
- van der Weijden, C.H., Reichart, G.-J., van Os, B.J.H., 2006. Sedimentary trace
  element records over the last 200 kyr from within and below the northern Arabian Sea
  oxygen minimum zone. Marine Geology 231, 69-88.
- 936 Veizer, J., Compston, W., Clauer, N., Schidlowski, M., 1983. 87Sr86Sr in Late
  937 Proterozoic carbonates: evidence for a "mantle" event at ~900 Ma ago. Geochimica et
  938 Cosmochimica Acta 47, 295-302.
- Viollier, E., Jézéquel, D., Michard, G., Pèpe, M., Sarazin, G., Albéric, P., 1995.
  Geochemical study of a crater lake (Pavin Lake, France): trace-element behaviour in
  the monimolimnion. Chemical Geology 125, 61-72.
- Wedephol, K.H., 1971. Environmental influences on the chemical composition of shales
  and clays, in: Ahrens, L.H., Press, F., Runcorn, S.K., Urey, H.C. (Eds.), Physics and
  Chemistry of the Earth. Pergamom Press, Oxford, United Kingdom, pp. 307-333.
- Wheat, C.G., Jannasch, H.W., Kastner, M., Plant, J.N., DeCarlo, E.H., 2003. Seawater
  transport and reaction in upper oceanic basaltic basement: chemical data from
  continuous monitoring of sealed boreholes in a ridge flank environment. Earth and
  Planetary Science Letters 216, 549-564.
- Yee, N., Fein, J.B., 2003. Quantifying Metal Adsorption onto Bacteria Mixtures: A Test and Application of the Surface Complexation Model. Geomicrobiology Journal 20, 43.
- Yucel, M., Gartman, A., Chan, C.S., Luther, G.W., 2011. Hydrothermal vents as a
  kinetically stable source of iron-sulphide-bearing nanoparticles to the ocean. Nature
  Geoscience 4, 367-371.
- 254 Zerkle, A.L., House, C.H., Brantley, S.L., 2005. Biogeochemical signatures through time 255 as inferred from whole microbial genomes. American Journal of Science 305, 467-502.
- Zhang, Y., Gladyshev, V.N., 2010. General Trends in Trace Element Utilization
  Revealed by Comparative Genomic Analyses of Co, Cu, Mo, Ni, and Se. The Journal of
  Biological Chemistry 285, 3393-3405.
- 959
- 960

#### 961 Figures and Tables

Fig. 1. a. Speciation diagram of Co (white) and Fe in varying Eh-pH conditions. Co<sup>2+</sup> is
stable under marine Eh and pH conditions (i.e. 7-8) inferred for the Precambrian ocean.
In the absence of carbonate, Fe<sup>2+</sup> is soluble. b. Speciation diagram of Co (white) and
Mn, showing the similar redox potential for Mn(II) and Co(II) oxidation, which are both
higher than that of Fe(II) oxidation.

Fig. 2. Co-precipitation of Co with Fe (oxyhydr)oxides can be inferred based on a
correlation coefficient of 0.763 from previously published data from hydrothermal
sediments at the Endeavor Segment, Juan de Fuca Ridge (Hrishceva and Scott, 2007).

**Fig. 3.** Sorption of  $Co^{2+}$  to strong >(s) and weak >(w) surface sites on ferrihydrite in seawater when **a.** no organic Co-ligands are present, **b.** modern (40 pM) concentrations of organic ligands (dashed line) are present, and **c.** for an extreme case of 400 pM of organic ligands.

**Fig. 4**. The Co/Ti of IF (symbols) and of evolving continental crust (black line; Condie, 1993). Data points are from bulk (squares) and laser-ablation (circles) analyses of Precambrian Superior-type IF (red) and Algoma-type IF (black). Also included are Phanerozoic shallow-marine ironstones (blue) and hydrothermal and exhalative deposits (green). Data points with >0.5 wt% Mn have been excluded from this compilation.

Fig. 5. Cobalt concentrations in pyrite (circles) from modern (open) and ancient (filled)
euxinic shales, and bulk euxinic shales (squares). For reference, the crustal evolution
trend (solid line) is included, based on the Restoration Model of Condie (1993). Modern

983 pyrite Co concentrations from coastal sediments reflect high concentrations of trace984 metals delivered from rivers and petroleum reservoirs (Huerta-Diaz and Morse, 1992).

	Table 1. Modern Cobalt	Budget	
	Sources		
	Riverine Flux	5.5 x 10 <sup>12</sup>	g kyr <sup>-1</sup>
	Hydrothermal Flux	1.3 x 10 <sup>11</sup>	g kyr <sup>-1</sup>
	Oceanic Reservoir	10	
	Mass	1.6 x 10 <sup>12</sup>	g
	Residence Time	0.28	kyr
	Sinks		
	Oxic MAR	2.3-5	µg Co cm⁻² kyr⁻¹
	Euxinic MAR	5	µg Co cm⁻² kyr⁻¹
986			
987			
907			
988			
989			
990			
991			
992			
993			
994			
995			

**Table 2.** Statistical differences between Cobalt concentrations in sediments by age bin.

Iron Formations

Age Bin	Mean Co/Al (µg g⁻¹)	*/ SD	p-value*
≥ 2.80 Ga	79.85	1.72	
2.75 to 1.88 Ga	150.57	2.67	<0.0001
≤ 1.72 Ga	62.25	1.84	<0.0001

Euxinic Shale Pyrite

Age Bin	Mean Co (ppm)	*/ SD	p-value*
2.80 to 1.84 Ga	7.34	1.77	
1.80 to 0.30 Ga	3.87	1.96	<0.0001

Euxinic Shale

Age Bin	Mean Co/Ti (µg g⁻¹)	*/ SD	p-value*
≥ 0.695 Ga	11.51	1.73	
≤ 0.531 Ga	9.33	1.97	0.0842
		1.41	

\**p-values* refer to comparison between the age bin indicated and the preceding age bin.

996

### 997 Supplementary Figures and Tables

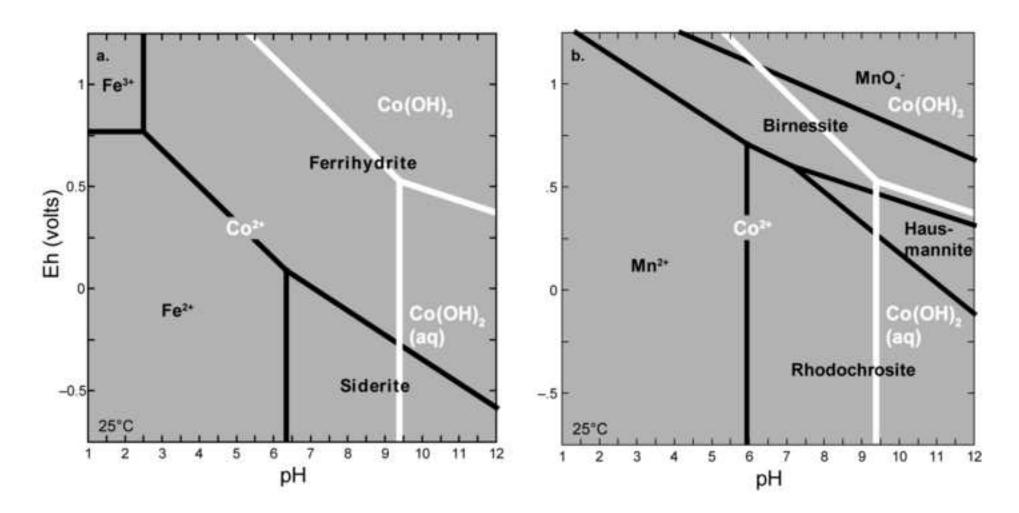
998 **Supplementary Table 1.** Co, Ti, Fe, and Mn concentrations and the source of the data

999 for the iron-formation samples used in this study.

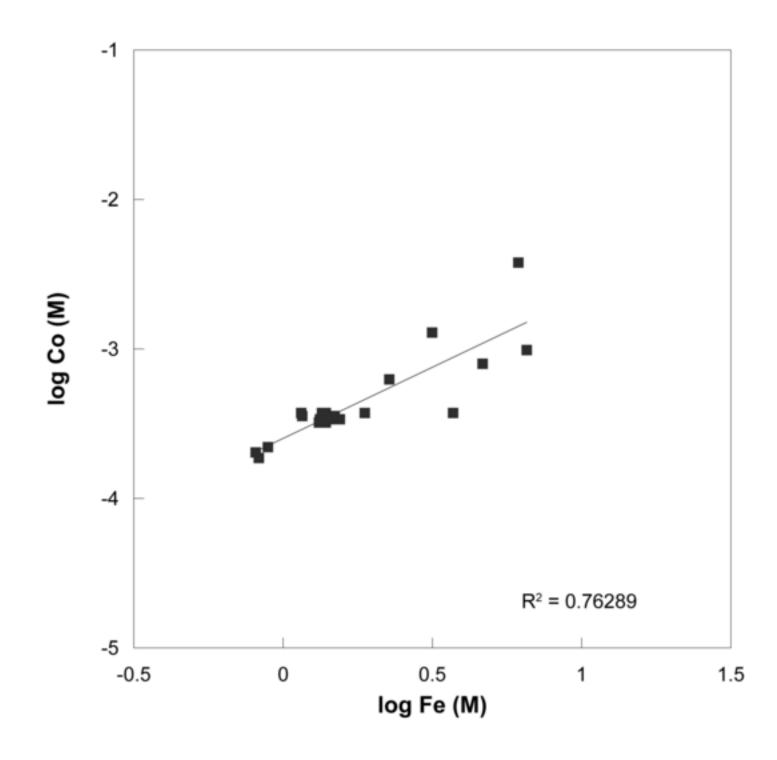
1000 **Supplementary Table 2.** Co concentrations and the source of the data for pyrite and

- 1001 bulk shale analyses used in this study.
- 1002 Supplementary references

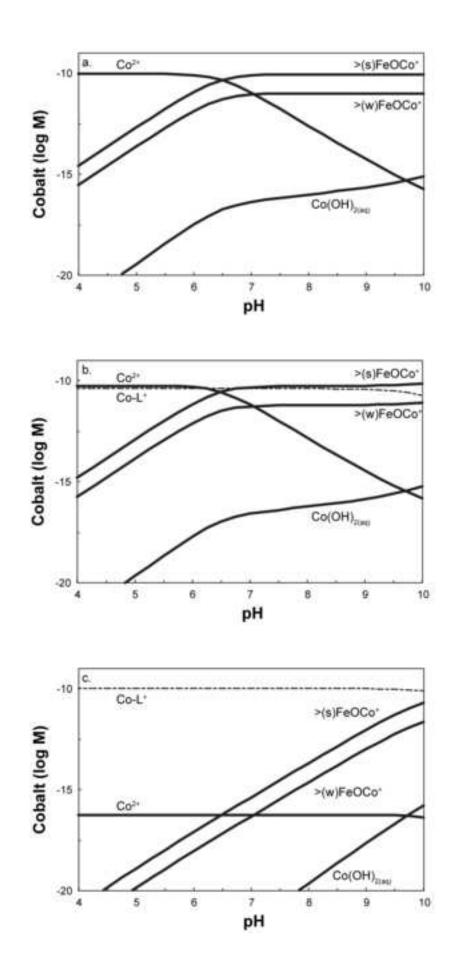
Figure 1



# Figure 2.









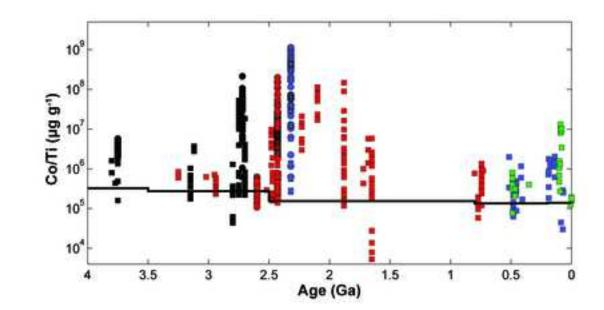


Figure 5 Click here to download high resolution image

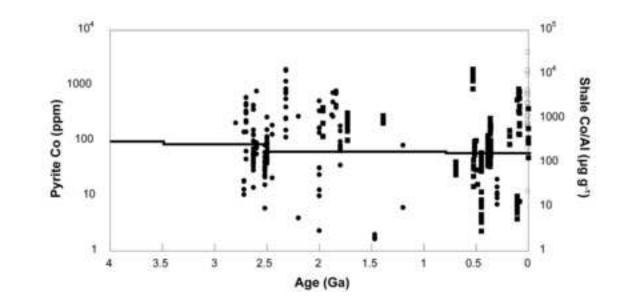


Figure 5.

## Table 1. Modern Cobalt Budget

Sources		
Riverine Flux	5.5 x 10 <sup>12</sup>	g kyr⁻¹
Hydrothermal Flux	1.3 x 10 <sup>11</sup>	g kyr <sup>-1</sup> g kyr <sup>-1</sup>
Oceanic Reservoir Mass Residence Time	1.6 x 10 <sup>12</sup> 0.28	g kyr
Sinks		
Oxic MAR	2.3-5	µg Co cm⁻² kyr⁻¹
Euxinic MAR	5	μg Co cm <sup>-2</sup> kyr <sup>-1</sup>

Supplementary references Click here to download Supplementary material for on-line publication only: Supplementary\_Table1\_references.doc