

Reanalysis of the SPICAV-UV nadir spectra on the day side of Venus: SO2, O3 and other UV absorbers

Emmanuel Marcq, Lucio Baggio, Franck Lefèvre, Franck Montmessin, Jean-Loup Bertaux

▶ To cite this version:

Emmanuel Marcq, Lucio Baggio, Franck Lefèvre, Franck Montmessin, Jean-Loup Bertaux. Reanalysis of the SPICAV-UV nadir spectra on the day side of Venus: SO2, O3 and other UV absorbers. European Planetary Science Congress 2017, Sep 2017, Riga, Latvia. pp.PSC2017-165. insu-01597554

HAL Id: insu-01597554 https://insu.hal.science/insu-01597554

Submitted on 28 Sep 2017

HAL is a multi-disciplinary open access archive for the deposit and dissemination of scientific research documents, whether they are published or not. The documents may come from teaching and research institutions in France or abroad, or from public or private research centers.

L'archive ouverte pluridisciplinaire **HAL**, est destinée au dépôt et à la diffusion de documents scientifiques de niveau recherche, publiés ou non, émanant des établissements d'enseignement et de recherche français ou étrangers, des laboratoires publics ou privés.

EPSC Abstracts
Vol. 11, EPSC2017-165, 2017
European Planetary Science Congress 2017
© Author(s) 2017



Reanalysis of the SPICAV-UV nadir spectra on the day side of Venus: SO₂, O₃ and other UV absorbers

E. Marcq, L. Baggio, F. Lefèvre, F. Montmessin, J.-L. Bertaux and the SPICAV team LATMOS/IPSL/CNRS/UPMC/UVSQ, 11 boulevard d'Alembert, F-78280 Guyancourt, France (emmanuel.marcq@latmos.ipsl.fr)

Abstract

1. Introduction

The ESA *Venus Express* spacecraft orbited around Venus between 2006 and 2014. During more than 14 Venusian years, its instruments, among which the UV spectrometer SPICAV-UV [1], acquired a wealth of data whose analysis has far from ended. Its nadir observations on the dayside enabled the analysis of the sunlight backscattered at Venus' cloud top in order to derive column densities of UV absorbers above the cloud top, most prominently SO₂ [2, 3].

We present here a wholly new analysis of SPICAV-UV nadir data based on a complete reprocessing of the full observational dataset. Compared to our legacy analysis, this study also take advantage of a greatly improved version of our forward radiative transfer model.

2 Improvements

2.1 Observation processing

Our pipeline has been greatly improved since our previous studies [2, 3]. A more accurate representation of the 2D instrumental PSF and spectral sensitivity has resulted in substantial improvements of the observed radiance factors. This is particularly spectacular in the wavelength range below 210 nm, where the weakness of the solar spectrum results in a poor accuracy of the spectral reflectance and therefore a large sensitivity to any parasitic light on the detector. On the other hand, the better treatment of the spectral sensitivity results in noticeable improvements for wavelengths larger than 300 nm, where the new radiance factors are more in line with other UV observations, such as those from HST [4].

2.2 Forward model

We also greatly improved our forward radiative transfer model. It is now able to take into account not only CO₂, SO₂ and SO as gaseous absorbers, but now includes O₃ as well as the new UV absorber candidate species cis- and trans-OSSO[5]. New mode 1 and mode 2 particle density profiles, based on recent SPICAV-IR data[6], are also included. It is also possible to alter the imaginary refractive index of the cloud and haze particles in order to adjust the UV brightness without resorting to a cruder multiplicative scaling factor, as it was the case in our first studies.

3 Preliminary results

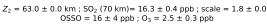
The whole SPICAV-UV archive is currently (as of May 2017) being reprocessed according to the improved pipeline described hereabove. In the meantime, we were able to test out new forward model against a few selected reprocessed *VEx* orbits. Our still in progress work (Fig.1 and 2) indicates that (1) UV absorbers other than OSSO are required in order to account for the observed radiance factors, and (2) inclusion of O₃ absorption results in a statistically significant improvement of the fitting for some spectra.

Acknowledgements

This work has been supported by CNES and INSU (Programme National de Planétologie). We also wish to thank Patrick Martin ESA for their support.

References

[1] Bertaux, J.-L. et al.: SPICAV on Venus Express: Three spectrometers to study the global structure and composition of the Venus atmosphere, PSS **55**, pp. 1673-1700 (2006)



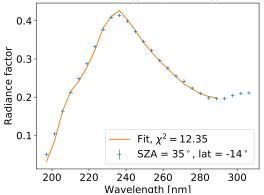


Figure 1: Preliminary fitting of a newly processed spectrum acquired during orbit # 595

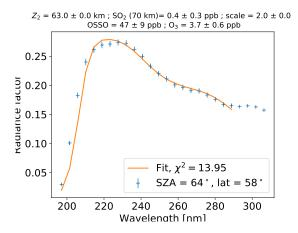


Figure 2: Preliminary fitting of a newly processed spectrum acquired during orbit # 1338

- [2] Marcq, E. et al.: An investigation of the SO₂ content of the venusian mesosphere using SPICAV-UV in nadir mode, Icarus 211, pp. 58-69 (2011)
- [3] Marcq, E. et al.: Variations of sulphur dioxide at the cloud top of Venus's dynamic atmosphere, Nat. Geosci. **6**, pp. 25-28 (2013)
- [4] Jessup, K. L. et al.: Variations of sulphur dioxide at the cloud top of Venus's dynamic atmosphere, Icarus 258, pp. 309-336 (2015)
- [5] Frandsen, B. N. et al.: Identification of OSSO as a near-UV absorber in the Venusian atmosphere, GRL 43, pp. 11146-11155 (2016)
- [6] Luginin, M. et al.: Aerosol properties in the upper haze of Venus from SPICAV IR data, Icarus 277, pp. 154-170 (2016)