

The paralic Albian-Cenomanian Puy-Puy Lagerstätte (Aquitaine Basin, France): an overview and new data

Didier Neraudeau, Romain Vullo, Pierre Bénéfice, Gérard Breton, Éric Dépré, Danièle Gaspard, Vincent Girard, Matthieu Le Couls, Jean-David Moreau, André Nel, et al.

▶ To cite this version:

Didier Neraudeau, Romain Vullo, Pierre Bénéfice, Gérard Breton, Éric Dépré, et al.. The paralic Albian–Cenomanian Puy-Puy Lagerstätte (Aquitaine Basin, France): an overview and new data. Cretaceous Research, 2020, 111, pp.Art. n°104124. 10.1016/j.cretres.2019.03.022. insu-02088578

HAL Id: insu-02088578 https://insu.hal.science/insu-02088578

Submitted on 3 Apr 2019

HAL is a multi-disciplinary open access archive for the deposit and dissemination of scientific research documents, whether they are published or not. The documents may come from teaching and research institutions in France or abroad, or from public or private research centers. L'archive ouverte pluridisciplinaire **HAL**, est destinée au dépôt et à la diffusion de documents scientifiques de niveau recherche, publiés ou non, émanant des établissements d'enseignement et de recherche français ou étrangers, des laboratoires publics ou privés.

Accepted Manuscript

The paralic Albian–Cenomanian Puy-Puy Lagerstätte (Aquitaine Basin, France): An overview and new data

Didier Néraudeau, Romain Vullo, Pierre Bénéfice, Gérard Breton, Éric Dépré, Danièle Gaspard, Vincent Girard, Matthieu Le Couls, Jean-David Moreau, André Nel, Vincent Perrichot, Mónica M. Solórzano-Kraemer, Torsten Wappler

PII: S0195-6671(18)30403-8

DOI: https://doi.org/10.1016/j.cretres.2019.03.022


Reference: YCRES 4124

To appear in: Cretaceous Research

Received Date: 3 October 2018
Revised Date: 8 March 2019
Accepted Date: 24 March 2019

Please cite this article as: Néraudeau, D., Vullo, R., Bénéfice, P., Breton, G., Dépré, É., Gaspard, D., Girard, V., Le Couls, M., Moreau, J.-D., Nel, A., Perrichot, V., Solórzano-Kraemer, M.M., Wappler, T., The paralic Albian–Cenomanian Puy-Puy Lagerstätte (Aquitaine Basin, France): An overview and new data, *Cretaceous Research*, https://doi.org/10.1016/j.cretres.2019.03.022.

This is a PDF file of an unedited manuscript that has been accepted for publication. As a service to our customers we are providing this early version of the manuscript. The manuscript will undergo copyediting, typesetting, and review of the resulting proof before it is published in its final form. Please note that during the production process errors may be discovered which could affect the content, and all legal disclaimers that apply to the journal pertain.



- 1 The paralic Albian–Cenomanian Puy-Puy Lagerstätte (Aquitaine Basin, France):
- 2 An overview and new data

3

- 4 Didier Néraudeau^a, Romain Vullo^{a,*}, Pierre Bénéfice^b, Gérard Breton^a, Éric
- 5 Dépré^c, Danièle Gaspard^d, Vincent Girard^e, Matthieu Le Couls^a, Jean-David
- 6 Moreau^{f, g}, André Nel^h, Vincent Perrichot^a, Mónica M. Solórzano-Kraemer^{i, j},
- 7 Torsten Wappler^k

8

- 9 ^aUniv Rennes, CNRS, Géosciences Rennes, UMR 6118, 263 avenue du Général Leclerc, F-35000 Rennes,
- 10 France
- 11 b23A rue des Barraudes, La Cotinière, F-17310 Saint-Pierre-d'Oléron, France
- 12 ^cGIP-GEVES (Groupement d'Étude et de Contrôle des Variétés et Semences), Le Magneraud, F-17700
- 13 Surgères, France
- d CR2P, Centre de Recherche sur la Paléodiversité et les Paléoenvironnements, UMR CNRS 7207, Muséum
- National d'Histoire Naturelle, EPHE, UPMC, Sorbonne Université, CP 38, 8 Rue Buffon, F-75005 Paris,
- 16 France
- 17 ^eInstitut des Sciences de l'Evolution de Montpellier, Université Montpellier, UMR CNRS 5554, EPHE, IRD,
- 18 Place Eugène Bataillon, F-34095 Montpellier, France
- 19 ^fUniversité Bretagne Sud, CNRS, Centre de Recherche Yves Coppens, Laboratoire Géoscienecs Océan, UMR
- 20 6538, rue André Lwoff, F-56017 Vannes, France
- 21 ^gEuropean Synchrotron Radiation Facility, 71 avenue des Martyrs, F-39000 Grenoble, France
- ^hISYEB, Institut de Systématique, Evolution, Biodiversité, UMR CNRS 7205, Muséum National d'Histoire
- Naturelle, EPHE, UPMC, Sorbonne Université, CP 50, Entomologie, 45 rue Buffon, F-75005 Paris, France

- ¹Senckenberg ForschungInstitut und Naturmuseum, Paläontologie und Historische Geologie-Berstein Sektion,
- 25 Senckenberganlage 25, D-60325 Frankfurt am Main, Germany
- ^jSteinmann Institut für Geologie, Mineralogie und Paläontologie, Universität Bonn, Nussallee 8, D-53115 Bonn,
- 27 Germany
- 28 ^kHessisches Landesmuseum Darmstadt, Friedensplatz 1, D-64283 Darmstadt, Germany

29

- 30 *Corresponding author.
- 31 E-mail address: Romain.Vullo@univ-rennes1.fr

32

33 ABSTRACT

The Puy-Puy quarry at Tonnay-Charente (Charente-Maritime, SW France) is a sand quarry 34 35 exposing a 9-m-thick series of latest Albian-earliest Cenomanian (mid-Cretaceous) age. The uppermost Albian deposits consist of lignitic clay containing fossiliferous amber. The 36 lowermost Cenomanian sand deposits alternate with clay intercalations containing plant 37 remains. One of these clay levels, named P1, shows an outstanding accumulation of conifer 38 and angiosperm macrofossils including delicate reproductive structures such as flowers. Plant 39 40 remains are associated with invertebrates such as insects (Odonata, Dictyoptera, Diptera), crustaceans (Mecochirus sp.), putative brachiopods (aff. Lingula sp.), and worms. A few 41 vertebrate remains such as shark egg capsules (Palaeoxyris sp.) and a feather are present in 42 43 the fossil assemblage, as well as an enigmatic specimen tentatively interpreted as a 44 cephalochordate or a petromyzontiform. Various ichnofossils occur in abundance, such as crustacean coprolites and burrows (Ophiomorpha isp.), insect coprolites (Microcarpolithes 45 46 hexagonalis), and leaves with grazing structures, galls and mines. The sediments have been deposited in a coastal, calm and brackish area. 47

48

49	Keyword	s:

Ichnofossils; Plants; Arthropods; Palaeoenvironment; Konservat-Lagerstätte;	; Cretaceou:
---	--------------

51

50

52

1. Introduction

54

55

56

57

58

59

60

61

62

63

64

65

66

67

68

69

70

71

72

73

53

The uppermost Albian–lowermost Cenomanian series of the Puy-Puy quarry (Tonnay-Charente, Charente-Maritime, SW France) was first studied by Moreau (1993a, b), who examined the sedimentology, but the first palaeontological analyses were carried out by Coiffard (2003) for the palaeobotany, Perrichot (2003) for the amber and fossil wood, and Peyrot (2004) for the palynology, in unpublished university theses that were later formelly published in Perrichot (2005), Peyrot et al. (2005), and Coiffard et al. (2008). The plant assemblage of Puy-Puy has been studied in more detail by Gomez et al. (2004) and Le Diouron (2005). Then a first integrative treatment, giving the geological age (latest Albian to earliest Cenomanian), the sedimentological context (sand and clay alternation) and the main fossils (fern, angiosperm and gymnosperm leaves), was published by Néraudeau et al. (2005), who regarded the locality as a true Lagerstätte according to the outstanding accumulation and exquisite preservation of diverse plant remains (e.g., leaves, seeds, flowers). Palaeoecological studies have concluded to a depositional environment with brackish, freshwater and continental influences (Coiffard et al., 2008; Girard, 2010; Vullo et al., 2013). At Puy-Puy, basal lignites of the uppermost Albian beds contain numerous drops of oxidized red amber, poor in arthropod inclusions (only one complete insect), but very rich in prokaryotic filament accumulations (Girard, 2010; Girard et al., 2009, 2011). Above this, the lowermost Cenomanian clay beds are remarkably rich in plant macroremains, especially in leafy axes and cones of conifers, and leaves of angiosperms (Le Diouron, 2005; Coiffard et al., 2009).

Various additional, well-preserved fossils have been discovered since then, such as arthropod remains, including insects (Nel et al., 2008) and crustaceans (Breton et al., 2015), and uncommon shark egg capsules and feather (Vullo et al., 2013). Aquatic ichnofossils from Puy-Puy are very abundant but poorly diverse. They correspond mainly to crustacean coprolites (Breton et al., 2015) and burrows. The terrestrial ichnofossils are also numerous, more diverse, corresponding to insect coprolites (Colin et al., 2011) and to different kinds of traces made by insects on angiosperm and ginkgoale leaves. Several new fossil and ichnofossil specimens, representing a wide range of organisms, are described here for the first time, thus providing useful additional data for the palaeoecological reconstruction of this mid-Cretaceous Lagerstätte.

2. Geological setting

The Puy-Puy quarry is located near Tonnay-Charente town, about twenty kilometres from the Charente river estuary (Fig. 1). The uppermost Albian–lower Cenomanian deposits mainly consist of fluviatile and paralic sand, but contain several clay intercalations with local concentrations of plant fossils or lignite and amber (Néraudeau et al., 2005) (Figs. 2, 3). These alternations of sand and clay correspond to the lithological unit A, subdivided in two lithological subunits (Néraudeau et al., 1997): A1 for heterometric sand, with large-scale cross bedding and rich in lignite and amber (Girard, 2010), dated palynologically as latest Albian–earliest Cenomanian (Néraudeau et al., 2002; Batten et al., 2010); A2 for more homometric fine sand, mainly arranged in horizontal beds and poor in wood remains, dated as earliest Cenomanian (Néraudeau et al., 2002). The sand and clay of unit A are overlain by shelly sand (Vullo et al., 2003; level F in Fig. 3A), rich in orbitoline foraminifera and oysters, which

marks the base of lithological unit B (subunit B1). In the Puy-Puy quarry, the outstanding fossiliferous facies (Lagerstätte) is located in the clay from the mid part of A2 (facies P1 and P2, level A2sm; Figs. 2, 3), exceptional preservation is also present in the basal uppermost Albian lignites and amber (level A1sl-A), but to a lesser extent.

The detailed description of the Puy-Puy section (Figs. 2, 3) shows at the base (uppermost Albian part of subunit A1) sand deposits (A1sl-S1) overlain by an approximately 1-m-thick clay bed (A1sl-A) with cuticle compressions (e.g., Frenelopsis and Glenrosa), lignites and amber. The lowermost Cenomanian bed consists a fine conglomerate (bed CO in Figs. 2, 3A), containing rare small examples of the oyster Ceratostreon flabellatum and reworked altered amber. This conglomerate is overlain by a 2-3-m-thick coarse sand layer with large-scale cross bedding (A1sl-S2). Within the basal sand of A1sl-S2, a few lenses of coarse sand contain juveniles of C. flabellatum, serpulids and small reptile bone pebbles. This sandy facies of subunit A1 is overlain by the sand and clay alternation of subunit A2; the laminated clay bed of A2sm contains abundant plant and invertebrate imprints, and ichnofossils. The thickest clay level (about 30 cm thick), bed P1, constitutes the Lagerstätte (Fig. 3C). Above P1, the facies A2sm continues with a 2.5-m-thick alternation of clay and fine sand. At its top, the alternation contains fewer and thinner clay layers when sand progressively becomes a more cemented sandstone with ripple marks and isopod tracks (level GB in Fig. 3A). The top of the sand and clay series is marked by a 2-3-m-thick bed of brackish lagoonal clay (A2a) very poor in plant remains, apart from millimetric fragments of cuticles. The top of the section corresponds to about 1 m thick of shallow marine carbonate facies (B1cs), enriched in the orbitoline Orbitolina conica and the small oyster Rhynchostreon suborbiculatum at the base (F), and overlain by a limestone with diverse marine invertebrates, especially large rudists such as *Ichthyosarcolites triangularis*.

123

99

100

101

102

103

104

105

106

107

108

109

110

111

112

113

114

115

116

117

118

119

120

121

122

3. Material and methods

The fossil plant accumulation from Puy-Puy was discovered in 1980 by one of us (P.B.), but was unstudied prior to 2000. During the last decade, thousands of plant impressions and ichnofossils, and about thirty invertebrate specimens and four vertebrate remains, have been collected from a few cubic metres of sediment, mainly by one of us (E.D.). The laminated clay was extracted by decimetric plates (diameter from 10 to 50 cm), using trowels and large knives, several laminae being then separated from each plate with a knife (Figs. 4, 5).

The preservation differs according to the kind of organism. Except amber, all plant remains (leaves, stems, flowers, cones, seeds) are compressions or brownish imprints, the former locally preserving cuticle with fine details (e.g., epidermal cells, stomata) and the latter only showing very thin residues of organic matter. Consequently, fossil plants are generally easy to observe on the grey–blue clay. Crustacean imprints are whitish, and are generally imprinted with a low relief in the clay, especially the legs that "incise" the clay laminae. Putative lingulid brachiopods have very few whitish shell remains, but present conspicuous relief with the shell curvature. Insect imprints, mainly isolated wings, are more difficult to see, due to the absence of colouration and their very low relief.

The only complete insect specimen preserved in amber was scanned on the BM5 beamline (European Synchrotron Radiation Facility, Grenoble, France; Tafforeau et al., 2006) using propagation phase contrast in 2009. The scans of the specimen were performed using a voxel size of $0.702~\mu m$. The radiographs were acquired using a beam set at energy of 20 keV using a double Ru/B4C multilayer monochromator and a propagation distance of 7 cm between the specimen and the detector. We used a FReLoN CCD e2V camera mounted on

149	lens-based optical system coupled with a 25-µm-thick YAG(Ce) scintillator. Scans were
150	performed using 1500 projections and an exposure time of 2s per projection. The scans were
151	reconstructed using a back-projection algorithm implemented in the PyHST2 software (High
152	Speed Tomography in python version, ESRF, Mirone et al., 2014). Data were finally
153	converted into a 16 bit tiff stack of slices using 0.001% saturation values on the whole 32 bits
154	3D histogram, corrected for residual ring artefacts and cropped. The three dimensional
155	reconstructions of specimens were achieved with the software VG Studio Max 2.2 (Volume
156	Graphics, Heidelberg, Germany).
157	The main part of the fossil material collected at Puy-Puy (Appendix 1) and the
158	specimens illustrated here are housed in the Geology Department and Museum of the
159	University of Rennes 1 (UMR CNRS 6118 Géosciences Rennes), under the collection
160	numbers IGR.90-061 to IGR.90-098, plus IGR.PUY-4.1 and IGR-PUY-4.3. A few specimens,
161	previously published, are housed in other institutions: the holotype (MNHN-LP-R 63889) of
162	the odonatan Enigmaeshna deprei, housed at the National Museum of Natural History; the
163	crustacean specimens, housed at the "Musée Vert" of Le Mans (Breton et al., 2015:
164	LM2010.1.77; LM2010.1.79; LM2010.1.86; LM2010.1.783B); the vertebrate remains housed
165	at the Museum of Natural History of La Rochelle (Vullo et al., 2013: MHNLR 2013.3.1,
166	MNHLR 2313.3.2, MNHLR 2013.3.3); an inflorescence with two pedicellate flowers (Gomez
167	et al., 2004, Le Diouron, 2005; Néraudeau et al., 2005: PUY-0065), a winged seed
168	(Néraudeau et al., 2005; Le Diouron, 2005: PUY-0208) and the type specimens or previously
169	figured specimens of the angiosperm Eucalyptolaurus depreii (Coiffard et al., 2009: PUY-
170	0009/10, PUY-0039, PUY-0249, PUY-1244/45, PUY-1263/64/65), housed in the collections
171	of palaeobotany of the University Claude Bernard-Lyon (UCBL); numerous other specimens
172	of plants from Puy-Puy are housed in the UCBL collections, with curatory numbers beginning
173	by the prefix "PUY-" followed by the numbers mentioned in Appendix 1; an additional

174	specimen of Eucalyptolaurus depreii is housed at the Musée of Angoulême (Coiffard et al.,
175	2009: MA PUY 1243).

4. Plant assemblage

Conifers constitute the great majority of the Albian–Cenomanian plant remains from the Puy-Puy Lagerstätte (Gomez et al., 2004; Le Diouron, 2005; Néraudeau et al., 2005). The floristic assemblage of level P1 contains mainly leaf imprints of conifers, including *Dammarophyllum* sp., *Geinitzia reichenbachii* (Fig. 4A), and rare *Glenrosa carentonensis*. Conifers are also represented by some male cones (e.g., *Classostrobus*) and isolated ovuliferous scales. Rare winged seeds have also been found.

In the P1 clay lens, after conifers, angiosperms constitute the second most abundant plant macroremains. About twenty different leaf morphologies have been distinguished (Le Diouron, 2005; Delmail, 2007). They have been variously assigned to cf. *Grevillea dvorakii*, cf. *Debeya coriacea*, platanophyll leaves tentatively assigned to the Proteales (Néraudeau et al., 2005) and *Eucalyptolaurus depreii* considered close to the Lauraceae (Coiffard et al., 2009) (Fig. 4D). All indicate that the lower Cenomanian angiosperm assemblage (Fig. 4B–D) of the Puy-Puy Lagerstätte was dominated by magnoliids, mainly Lauraceae, and some possible basal eudicots (Proteales such as some Platanaceae).

The angiosperm remains from Puy-Puy also include exquisitely preserved reproductive structures. A simple inflorescence (cymose?) was illustrated, but not described, by Gomez et al. (2004) and Néraudeau et al. (2005). The inflorescence displays a peduncle bearing two pedicellate flowers in the distal part (Fig. 5A); a third flower, attached below the two flowers, is suggested by an oval scar. The specimen is 21 mm long. Flowers are 9 mm

long and 7 mm wide. The peduncle measures 8 mm long and is 1.4 mm in diameter. The
distal-most pedicellate flower terminates at the inflorescence axis; the second flower branches
off slightly below at an angle of c . 50° . The two pedicels are 2.2 and 2.6 mm long and 0.9 and
1.2 mm in diameter respectively. The top of the pedicel is flared, with no distinction from the
receptacle. Flowers are globular, cup-shaped, and seem to be actinomorphic. Perianth is well-
developed. The sepals seem to be free, are 2.2-2.3 mm long and their apices are obtuse to
acute. The petals seem to be free, account for the entire length of the flower. Insertion of
floral organs seems to be hypogynous.
In addition, putative solitary flowers were reported from A2sm. They consist of
actinomorphic isolated flowers, 3.5-5.0 mm in diameter (Fig. 5B). The receptacle is spherical,
measuring 1.1-1.8 mm in diameter. The perianth is well-developed, tetramerous and consists
of a distinct calyx and corolla. The four sepals are 1.5-1.8 mm long and 1.8-1.9 mm wide.
Each sepal has a rounded apex. The number of petal whorls is uncertain. The petals seem to
be slightly longer than the sepals.
Plant remains from Puy-Puy also include putative simple infructescences. They
display up to 16 spirally arranged pedicels and a single fruit borne distally (Fig. 5C, D).
Infructescence stems are up to 31 mm long and range between 0.35-0.60 mm in diameter.
Pedicels are short, stocky, usually concaved, with either a pentagonal and keeled or
cylindrical transversal section. They are regularly spaced, 1.6-2.3 mm long, and form angles
of $42-90^{\circ}$ with the infructescence stem measuring $0.9-1.1$ mm long and $0.4-1.0$ mm wide.
Distally, the pedicels form an enlarged receptacle. Each pedicel bears a single fruit. The single
fruit observed is 2.4 mm long and 1.3 mm wide. The pedicels remain attached to the stem
after the fruits fall thereby leaving a star-shaped scar where they meet the pedicels. The

perianth and the androecium are lacking. The carpels seem to number four or five per fruit but

223	this cannot be confirmed (Fig. 5D). Carpels are elongate, oval and typically measure 2.1 mm
224	long and 0.5 mm wide.

The Cenomanian flora from Puy-Puy also includes ferns represented by at least three morphologies of pinnules, including cf. *Osmunda cretacea*. Leaves of Ginkgoales (e.g., *Nehvizdya andegavense*), isolated leaflets of Bennettitales (e.g., *Zamites* sp.) as well as cuticles ascribed to putative Cycadales (Gomez et al., 2004; Le Diouron, 2005) were also reported but to a lesser extent.

In addition to these plant remains described or listed in previous works, a single fossil sphenophyte has been identified, with typical horsetail leaves. As in the modern species *Equisetum hyemale*, the leaves of this fossil species are joined to form a leaf sheath at each node. Here, only a fragment of a leaf sheath on which are three parts from bottom to top: the attachment of leaves to the node, the fused part of the lamina, and the free apexes of leaves. Therefore, we place this fossil in the genus *Equisetites* without specific assignment.

Fossil wood of conifers is relatively uncommon in the clay P1 and restricted generally to infracentimetric fragments ascribed to *Agathoxylon* and *Protopodocarpoxylon* (Perrichot, 2005; Philippe et al., 2008). A single type of underminable hetereoxylous wood (basal angiosperm or eudicot) has been found (Philippe et al., 2008).

5. Invertebrates

Compared to the myriad plant remains found at Puy-Puy in the Cenomanian clay, invertebrate fossils are much rarer, totaling no more than thirty specimens after more than fifteen years of sampling. Some specimens are poorly preserved and too incomplete for a systematic assignment, and even distinguishing between fragments of crustaceans and insects

248	an be difficult. Identified specimens include three putative brachiopods, seven insects, a	ınd
249	nine crustaceans. So far, no molluscs have yet been found.	

5.1. Putative brachiopods

Imprints of possible brachiopod valves are identified as poorly preserved lingulids (Fig. 6A, B). Their shell is elongate, oval in outline, with conspicuous concentric growth lines. Only the largest specimen (28 mm long and 18 mm wide), preserved both as cast and imprint, seems complete at first sight, but the pedicle groove is crushed and not well preserved on the cast (Fig. 6A). The wide oval outline can be compared to the *Lingularia* species described in Lower Cretaceous deposits from Spitsbergen (Holmer and Nakrem 2012) and the Turonian of Sergipe, Brazil (Holmer and Bengtson, 2009). The outline is also similar to that of *Lingula subspatula* Hall and Meek, 1855, illustrated by Stephenson (1952) and Kirkland (1996) from the Cenomanian of Texas and Arizona, respectively. This kind of lingulid has been mentioned in several subsaline deposits from northern America. Finally, the imprints found at Puy-Puy show similarities with *Lingula truncata* Sowerby in Fitton, 1836 and *Lingula subovalis* Davidson, 1852 (both illustrated in Davidson, 1852: pl. 1), known from the Upper Greensand of Warminster, England.

The Puy-Puy specimens are larger and more rounded in outline than the *Lingula* sp.

5.2. Crustaceans

found in the upper Cenomanian clay of Roullet-Saint-Estèphe, in Charente (Néraudeau et al.,

2013a) and a single specimen previously found (but unpublished) in the uppermost Albian-

lowermost Cenomanian lignitic clay of Les Renardières, another quarry of Tonnay-Charente,

located at 4 km from Puy-Puy (Néraudeau et al., 2005).

Coprolites. Several clay laminae are covered with dense accumulations of white or yellow microstick imprints randomly arranged and regularly spaced (Fig. 6C) on several square centimetres. Each microstick is generally 1 to 1.5 mm long and 0.25 mm large, and are interpreted as crustacean coprolites. These are very abundant in some layers of the clay series and are rare or absent in some alternating beds. This shows a high frequency cyclicity in the deposit, parallel to the biological cycles of the coprolite producers, with probably daily periods of excretion linked to tide cycles or diurnal/nocturnal cycles. More uncommon clay laminae share accumulations of larger cigar-shaped, yellowish coprolites measuring about 1 cm in length and located in small lenses (Fig. 6D).

Burrows. Two fossils are interpreted as crustacean burrows. They correspond to a dense, subcylindrical arrangement of crushed pellets (Fig. 7A), each one being 4 to 5 mm in diameter. These traces clearly belong to the widespread ichnogenus *Ophiomorpha*, well known in Mesozoic and Cenozoic deposits, including Cretaceous rocks (Goldring and Pollard, 1995; Rogers et al., 2013). In Recent aquatic environments, the crustacean *Callianassa* produces similar structures (Frey et al., 1978) and this group of decapods is therefore considered as the trace maker of the ichnogenus *Ophiomorpha*.

Body fossils. The Puy-Puy crustaceans belong to the family Mecochiridae and more specifically to *Mecochirus* sp., a form close to *M. houdardi* Van Straelen, 1936, previously defined for the Albian Gault facies of the eastern Paris Basin and Pays de Bray. Previously unknown rostrum, hepatic furrow, endopleurites, posterior abdominal somites and urotelson have been found at Puy-Puy (Breton et al., 2015) (Fig. 7B). Both *Mecochirus* sp. and *M. houdardi* were seemingly burrowers, deposit and suspension feeders and lived in sheltered, quiet, clayey sedimentary bottoms, in a marine domain.

298	5 2	Indata	rminata	"MORMS!
2 98	2.2.	таете	rminate	"worms"

A single elongate fossil can be provisionally identified as a worm (Fig. 7C). The specimen is 20 mm long and 1.6 mm wide, slightly decreasing in width at its ends. The median axis of the imprint is dark whilst the lateral margins of the body appear whitish on the clay. The specimen is slightly curved. The imprint does not show any mark of segmentation or ciliate ornamentation, excluding the specimen from annelid groups such as polychaetes (Parry et al., 2015; Wilson et al., 2016). The simple structure of the body, the dark median part likened to a pseudocoelom and the lack of features such as cilia and a well-defined head characterize more likely a nematode. Compared to other fossil worms, and especially Cretaceous ones, the Puy-Puy specimen is much larger than nematodes often preserved in various ambers (Poinar et al., 1994; Poinar and Buckley, 2006).

5.4. Insects

Insect coprolites. Termite coprolites of the ichnospecies Microcarpolithes hexagonalis are abundant in the amber-bearing lignitic clay (Colin et al., 2011). This ichnotaxon is also present as inclusions in the piece of amber that contains the two insect specimens.

Insect remains. Two insect inclusions (Hemiptera and Dictyoptera) have been found in a single piece of amber from the upper Albian lignitic clay, at the base of the Puy-Puy series, albeit investigation was limited by the small amount and poor quality of the amber. A cockroach is represented by a single leg; the single hemipteran (Fig. 8A) is represented by a lace bug (Cimicomorpha) assignable to *Ebboa areolata*, a species known from the coeval Charentese amber of Archingeay-Les Nouillers and the Cenomanian Alpine amber (Perrichot

et al.,	2006).	Ebboa	areolata,	originally	placed in	its own	extinct	family	(Ebboidae;	Perrichot
et al.,	2006),	was sul	sequently	transferre	ed to Micr	ophysida	ae (Golu	ıb and I	Popov, 2008	8, 2012).

Insect fossils from the Cenomanian laminated clay are also rare, with one previously published specimen, i.e the odonatan *Enigmaeshna deprei* represented by a single fragmentary hind wing (Nel et al., 2008), and five new specimens. However, this insect assemblage is relatively diverse, including three wings of Dictyoptera (stem group Blattodea), one wings of Odonata, one pair of wings of a Neuroptera and one larval case of Trichoptera. Fragmentary cockroach wings have also been collected (Fig. 8B, C), but they lack diagnostic characters for assignment to any family. The neuropteran wings (Fig. 8D) are very large (50 mm long and 1.7 mm wide each) but cannot be identified more accurately. Finally, the presence of Trichoptera is attested by a typical larval case made of a sand sheath (Fig. 8E).

Insect damages on plants. Insect mediated damages were examined on 1605 specimens of plants. 357 leaves or leaf fragments, representing 22.1% of the material examined, exhibit some kind of damage (Fig. 9). Of these, 301 (84.3%) were damaged in one way, while the remaining 56 (15.7%) showed two or more forms of damage. Seventy-one damage types (DTs) attributable to insect herbivory and oviposition were identified and allocated to the seven functional feeding groups (FFGs) based on the widely used damage type system of Labandeira et al. (2007). In terms of abundance, herbivory on the Puy-Puy flora is dominated by external foliage feeding, particularly surface feeding (Fig. 9B–F), represented by several damage types (DTs), especially DT30 and DT31, comprising one-third of all recorded damage type occurrences. Galling is next highest at Puy-Puy, characterized mostly by featureless, small, hemispherical galls (DT80) (Fig. 9A). Hole feeding (DT2) and margin feeding (DT12) is found in approximately equal abundances at Puy-Puy (Fig. 9B–F). Nevertheless, the abundance data indicates a dominance of generalized damage (89.1%), when compared to specialized damage (10.9%). For the Puy-Puy Flora dicotylodonous

angiosperms were the most herbivorized (33.1%), followed by conifers (17.8%), pteridophytes (6.2%), and cycadophytes (~1%). Particularly, the lauraceous taxon *Eucalyptolaurus depreii* exhibits the most diverse component community of herbivore activities (Fig. 9D, G–K), with a corresponding diversity of 40 DTs being the highest in the entire assemblage, including 23 specialized DTs. Second in rank order is the broad-leaved coniferous foliage *Dammarophyllum* sp. (Fig. 9L), representing a lower proportion of damaged leaves (23.4%) but also with an elevated level of consumption (34 DTs). Interestingly, there is one harboring specialized interaction (DT280), representing a leaf miner targeting the parenchyma. So far, this is only known from the broad-leaved conifer *Liaoningcladus boii* Sun, Zheng and Mai, 2000 from the mid Lower Cretaceous Yixian Formation (Ding et al., 2014, 2015).

6. Vertebrates and putative chordate

Vullo et al. (2013) described two relatively well-preserved hybodont shark egg capsules (*Palaeoxyris* sp.) from the plant-bearing beds of Puy-Puy. A third, incomplete specimen of *Palaeoxyris* sp. has been recovered and is described here (Fig. 10). It is similar in size and morphology to the other two specimens. The beak and the anterior half of the body are missing. The preserved portion of the body shows three parallel helicoidally-twisted bands. The slender pedicle is nearly complete (about 10 cm in preserved length) and shows a few parallel longitudinal ribs. This specimen provides new information on the pedicle length, thus supplementing the previous description of the Puy-Puy *Palaeoxyris*. The three shark egg capsules found at Puy-Puy are all almost identical, strongly indicating that they were produced by the same hybodont taxon (likely *Tribodus*; see discussion in Vullo et al., 2013).

They represent the first Cenomanian occurrence of the genus *Palaeoxyris*. It worth noting that no bony fish remains have been found so far at Puy-Puy.

374

375

376

377

378

379

380

381

382

383

384

385

386

387

388

389

390

391

392

393

394

395

396

The second vertebrate fossil is a well-preserved body contour feather, which is one of only a few very rare mid-Cretaceous feathers known from Europe (Vullo et al., 2013). Fossil feathers have been previously discovered in the mid-Cretaceous deposits from Charentes, preserved in the uppermost Albian amber from Archingeay-Les Nouillers (Perrichot et al., 2008). In the neighbour region of Poitou, another Cenomanian feather imprint has been discovered in the clay beds of Jaunay-Clan (Valentin et al., 2014).

The putative chordate found at Puy-Puy is a worm-like imprint, 27 mm long and 5 mm wide, with subparallel margins, the body being preserved with a sigmoid posture. Both extremities are missing. A chevron pattern, comparable to the myospetum-myomere arrangement of fossil cephalochordates (e.g., Pikaia; Conway Morris and Caron, 2012) and especially of the Recent lancelet Asymmetron (e.g., Kon et al., 2016), is visible on a large part of the fossil, with the angle of each chevron located at the mid-width (Fig. 11). Interestingly, the separation between the Caribbean and Southeast Asian clades of the Asymmetron lucayanum complex has been dated by molecular data to around 100 My and a dispersal route via the western Tethys has been proposed (Kon et al., 2016: fig. 4). This would be consistent with the presence of this lancelet in paralic environments of Western Europe. However, although the myoseptum–myomere arrangement and the body shape correspond more closely to lancelets than to annelids, the anterior part is lacking and consequently the cephalic and branchial regions cannot be observed. Our fossil is larger than the Early Permian cephalocordate Palaeobranchiostoma hamatogergum from South Africa and does not have the dorsal barbs and the ventral fin typical of the African species (Oelofsen and Loock, 1981). The Puy-Puy specimen can also be compared to the lamprey specimens described from the Lower Cretaceous of China (Mesomyzon; Chang et al., 2006, 2014). This alternative

petromyzontid hy	pothesis i	s also	compatible	with	the	size,	shape	and	anatomical	features	of
the Puy-Puy spec	imen, as w	ell as	with the pal	aeoen	viro	onmei	nt.				

7. Discussion

7.1. Depositional environments

The sedimentological and palaeontological characteristics of the Puy-Puy clay show both continental (diverse plant and insect remains) and coastal marine (brachiopods, crustaceans) influences (Girard et al., 2011), in a protected area. Indeed, the sand/clay alternation of Puy-Puy is typical of coastal series (Néraudeau et al., 2005). Basal lignites (A1sl-A) with large pieces of wood and amber represent the same facies seen in other Charentese localities of latest Albian–early Cenomanian age, such as Archingeay-Les Nouillers (Néraudeau et al., 2002), Cadeuil (Néraudeau et al., 2008), or Fouras (Néraudeau et al., 2003) and were deposited in a hydrodynamic coastal environment.

The younger clay bed (A2sm), with plant and invertebrate imprints, without amber but dominated by angiosperms, probably belongs to a quieter and more protected environmental setting than the underlying lignite and sand accumulations, the fine laminations in the clay characterizing low energy (Moreau, 1993b). Although the angiosperm composition of the lower Cenomanian Puy-Puy Lagerstätte is concordant with most other coeval angiosperm floras in Europe (Coiffard et al., 2012), it contrasts markedly with other coastal fossil localities from the Charentese region. Cuticles from clays, silicified plants from flints as well as palynology suggest that Albian–Cenomanian coastal habitats of Charente-Maritime were dominated by conifers and ferns, with some taxa showing xeromorphic adaptations (e.g.,

Dejax and Masure, 2005; Néraudeau et al., 2005; Peyrot et al., 2005, 2019; Gomez et al., 2004, 2008; Moreau et al., 2014a, 2015). Gomez et al. (2008) have proposed that the local Albian–Cenomanian littoral palaeoenvironments were dominated by conifer mangrove-type vegetation. Thus, compared to other coeval littoral localities, the lower Cenomanian plant assemblage of Puy-Puy (P1) appears to be an exception, showing the highest abundance and diversity in angiosperm remains in a littoral environment from the lower Cenomanian of western France (Néraudeau et al., 2002; Gomez et al., 2004, 2008). In P1, the paucity of typical Charentese taxa adapted to halophytic conditions (e.g., *Brachyphyllum, Frenelopsis, Glenrosa carentonensis*) combined with the presence of *Ploufolia* leaves (probably related to the Nymphaeales) strongly suggests that the lower Cenomanian Puy-Puy flora was also heavily influenced by inland/continental freshwater inputs rather than solely autochthonous littoral inputs.

The combination in the same fossil plant assemblage of 1), a remarkable concentration of meso- and macroremains with absence of size and morphology sorting, 2), multiple branched shoots, and 3), an association of vegetative and reproductive structures strongly suggests that the production area (source vegetation) was relatively close to the deposit environment. Low fragmentation of leaves and leafy axes supports the hypothesis that plant remains were probably mixed during short-distance transport by air and/or water. Compared to the underlying cross-bedded sands (A1s1-S2 in Fig. 3), the clay laminations of plant beds P1 and P2 clearly reflect a decrease of the detrital discharge and low hydrodynamic energy in a protected area. This is also supported by connection and preservation of delicate structures such as flowers or perianth units. However, the presence of brackish to marine invertebrates (crustacean decapods, lingulid brachiopods) and hybodont shark egg capsules in the plant beds indicates that the deposit environment was a paralic basin connected to the sea (Vullo et al., 2013; Breton et al., 2015). All these elements suggest a para-autochthonous taphocoenosis

147	where a continental plant assemblage was deposited in brackish water or in a confined coastal
148	marine environment.

450 7.2. Palaeoclimatic context

Néraudeau and Moreau (1989) and Néraudeau et al. (1997) showed that the echinoid fauna from the lower Cenomanian of Tonnay-Charente region (with the quarries of Puy-Puy and Les Renardières) has Mediterranean—Tethyan affinities (e.g., an abundance of the echinoids *Archiacia* and *Mecaster*), and thus indicates a rather warm period. The same observation was made for the vertebrate assemblage, with the significant presence of low-latitude taxa (e.g., the hybodont shark *Tribodus*) (Néraudeau et al., 2005; Vullo et al., 2003; Vullo and Néraudeau, 2008). Moreover, Gomez et al. (2002b) found stomatal structures typical of xeric plants on *Frenelopsis* and *Glenrosa* leaves from the Albian—Cenomanian of Puy-Puy, like those observed on *Frenelopsis* from the Lower Cretaceous of Spain (Gomez et al., 2002a).

7.3. Comparisons with other Cenomanian Lagerstatten

Cenomanian Lagerstätten from France are mainly located in Charentes and are lignitic clay containing both fossiliferous amber (Perrichot et al., 2010) and plant cuticle accumulations, the most studied of which is Archingeay-Les Nouillers (Néraudeau et al., 2002; Gomez et al., 2008). However, although these amber and cuticle deposits show numerous cases of exquisite 3D preservation of arthropods, micro-organisms and plants, they do not contain clay laminae with diverse plant and animal prints, such as the famous lithographic limestones of Upper Jurassic Lagerstätten (Bernier et al., 2014; Peyer et al.,

472

473

474

475

476

477

478

479

480

481

482

483

484

485

486

487

488

489

490

491

492

493

494

495

496

2014). Puy-Puy is the first French mid-Cretaceous Lagerstätte that presents some similarities with the Jurassic lithographic limestones: presence of exquisitely preserved plantinvertebrate-vertebrate associations in the same sediment lamina. A second one has been discovered recently at approximately 150 km from Puy-Puy, in the Poitou region (centralwestern France), at the Jaunay-Clan locality (Valentin et al., 2014; Nel et al., 2015). These two Cenomanian Lagerstätten have in common a rich plant assemblage with angiosperms, gymnosperms and pteridophytes with, locally, imprints of insects (e.g., odonatans, coleopterans, neuropterans, cockroaches), marine or brackish crustaceans (decapods) and isolated feathers. Unfortunately, the Jaunay-Clan deposit was a temporary outcrop corresponding at a railway building site that could be prospected for just one year only whilst the Puy-Puy quarry has been studied for 15 years. Consequently, the Puy-Puy palaeontological record is very diversified and still prospected. The presence of lingulid brachiopods and marine crustaceans in the plant accumulations indicates a connection between the quiet and protected area where leaves have been deposited in the close sea. However, the lack of marine molluscs at Puy-Puy contrasts with their abundance in other Cenomanian plant-bearing clay deposits (e.g., Septifer sp., Protocardia sp.), such as at Hucheloup, in Anjou (northwestern France) (Néraudeau et al., 2013b; Fleury et al., 2017) and their presence at Jaunay-Clan (Valentin et al., 2014). This probably means that, during deposition, the clavey sediments with plants were only temporarily connected to the sea, without a regular and massive input of marine shells. It is probably not a diagenetic bias because at Hucheloup and Jaunay-Clan, bivalves are preserved in the same lignitic clay as at Puy-Puy, and both Jaunay-Clan and Puy-Puy contains crustacean fossils. In these three Cenomanian plant-bearing clay deposits (Hucheloup, Jaunay-Clan, Puy-Puy), the most surprising observation is the lack of fishes, usually present and even abundant in Cenomanian lithographic limestones or shales. This is a major difference between the Puy-Puy Lagerstätte

and other mid-Cretaceous Lagerstätten with more marine influences	, such as Agoult (Gara
Sbaa) in Morocco (Martill et al., 2011) and the famous Lebanese sites	s (Gayet et al., 2003). It
is noteworthy that the preservation of delicate structures such as flow	ers is extremely rare in
the French Cenomanian deposits; except the Puy-Puy quarry, only the	e Cenomanian Pauletian
facies from Gard (southeastern France) yielded diverse inflorescen-	ces, flowers and fruits
(Moreau et al., 2014b, 2016a, b).	

8. Conclusions

Apart from its rich fossil plant content, the Puy-Puy Lagerstätte is noteworthy because the sedimentological series shows both lignites with amber and cuticles at the base, with exceptional 3D preservation, and clay laminae with exquisite 2D imprints in younger strata. In terms of sedimentology, fossil assemblage and palaeoenvironmental context, the Ingersoll shale Lagerstätte (Santonian in age) of Alabama (Bingham et al. 2008) seems to be the closest Late Cretaceous analogue to the Puy-Puy Lagerstätte. As at Puy-Puy, the Ingersoll shale biota includes invertebrate traces such as *Ophiomorpha* and numerous well-preserved plant remains, amber, feathers, all accumulated in a muddy paralic environment (Bingham et al., 2008).

Acknowledgments

We are greatly indebted to Patrick Chauvet, owner of the Puy-Puy quarry, who allowed our research team to work at Puy-Puy for several years. We thank Paul Tafforeau and Carmen

522	Soriano (ESRF) for the synchrotron imaging of the amber inclusion. Partial support was
523	provided by grant OSUR from program AO2 2013 for visiting researchers (to V.P., enabling
524	T.W.'s work at the Université de Rennes 1), and by the ESRF through attribution of inhouse
525	beamtime on the beamline ID19. David M. Martill and an anonymous reviewer provided
526	helpful comments and constructive remarks.
527	
528	
529	References
530	
531	Arnaud, H., 1877. Mémoire sur le terrain crétacé du Sud-Ouest de la France. Mém. Soc.
532	Géol. Fr. 10, 1–110.
533	Batten, D., Colin, JP., Néraudeau, D., 2010. Megaspores from mid Cretaceous deposits in
534	western France and their biostratigraphic and palaeoenvironmental significance.
535	Rev. Palaeobot. Palynol. 161, 151–167.
536	Bingham, P.S., Savrda, C.E., Knight, T.K., Lewis, R.D., 2008. Character and genesis of the
537	Ingersoll Shale, a compact continental fossil Lagerstätte, Upper Cretaceous Eutaw
538	Formation, Eastern Alabama. Palaios 23, 391–401.
539	Bernier, P. Barale, G., Bourseau, JP., Buffetaut, E., Gaillard, C., Gall, JC., Wenz, S., 2014.
540	The lithographic limestones of Cerin (southern Jura Mountains, France). A synthetic
541	approach and environmental interpretation. C. R. Palevol 13, 383-402.
542	Breton, G., Néraudeau, D., Dépré, E., 2015. Mecochiridae (Crustacea, Decapoda, Glypheidea)
543	de l'Albien et du Cénomanien de France. Ann. Paléontol. 101, 55-64.
544	Chang, M.M., Zhang, J., Miao, D., 2006. A lamprey from the Cretaceous Jehol biota of
545	China. Nature 441, 972–974.

546	Chang, M.M., Wu, F., Miao, D., Zhang, J., 2014. Discovery of fossil lamprey larva from the
547	Lower Cretaceous reveals its three-phased life cycle. Proceedings N. Acad. Sci. 111,
548	15486–15490.
549	Coiffard, C., 2003. Applications de la parcimonie de Wagner à l'étude paléosynécologique de
550	flores de l'Albien et du Cénomanien d'Europe. Université Claude Bernard-Lyon 1,
551	France (Unpublished Master thesis, 26 pp.).
552	Coiffard, C., Gomez, B. Thévenard, F. Nel, A., Kvaček, J., Néraudeau, D., Thévenard, F.,
553	2008. Application of the Wagner's Parsimony Method in fossil plant assemblages
554	from the Cretaceous of Europe. Rev. Palaeobot. Palynol. 148, 1–12.
555	Coiffard, C., Gomez, B., Thiébaut, M., Kvaček, J., Thévenard, F., Néraudeau, D., 2009.
556	Intramarginal veined Lauraceae leaves from the Albian-Cenomanian of Charente-
557	Maritime (western France). Palaeontology 52, 323–336.
558	Coiffard, C., Gomez, B., Daviero-Gomez, V., Dilcher, D., 2012. Rise to dominance of
559	angiosperm pioneers in European Cretaceous environments. Proceedings N. Acad.
560	Sci. 109, 20955–20959.
561	Colin, JP., Néraudeau, D., Nel, A., Perrichot, V., 2011. Termite coprolites (Insecta: Isoptera)
562	from the Cretaceous of western France: A palaeoecological insight. Rev.
563	Micropaléontol. 54, 129–139.
564	Conway Morris, S., Caron, JB., 2012. Pikaia gracilens Walcott, a stem-group chordate from
565	the Middle Cambrian of British Columbia. Biol. Rev. 87, 480–512.
566	Davidson, T., 1852. A monograph of the British Cretaceous Brachiopoda - Part II(1).
567	Palaeontograph. Soc. Monogr. 6, 1–54.
568	Dejax, J., Masure, E., 2005. Analyse palynologique de l'argile lignitifère à ambre de l'Albien
569	terminal d'Archingeay (Charente-Maritime, France). C. R. Palevol 4, 53–65.

570	Delmail, D., 2007. Morphologie comparée et paléoécophysiologie d'une Angiosperme du
571	Cénomanien inférieur de la carrière de Puy-Puy (Tonnay-Charente, Charente-
572	Maritime) par une approche morphométrique. Université de Rennes 1, France
573	(Unpublished Master thesis, 32 pp.).
574	Ding, Q., Labandeira, C.C., Meng, Q., Ren, D., 2015. Insect herbivory, plant-host
575	specialization and tissue partitioning on mid-Mesozoic broadleaved conifers of
576	Northeastern China. Palaeogeogr., Palaeoclimatol., Palaeoecol. 440, 259–273.
577	Ding, Q., Labandeira, C.C., Ren, D., 2014. Biology of a leaf miner (Coleoptera) on
578	Liaoningocladus boii (Coniferales) from the Early Cretaceous of northeastern China
579	and the leaf-mining biology of possible insect culprit clades. Arthropod System.
580	Phylog. 72, 281–308.
581	Fleury, R., Polette, F., Batten, D.J., Durand, M., Moreau, JD., Néraudeau, D., Strullu-
582	Derrien, C., Redois, F., 2017. Palaeobotanical investigation of a Cenomanian clay
583	lens in Hucheloup Quarry, Maine-et-Loire, NW France: Taxonomic, stratigraphic
584	and palaeoenvironmental implications. Ann. Paléontol. 103, 235-250.
585	Frey, R.W., Howard, J.D., Pryor, W.A., 1978. Ophiomorpha: its morphologic, taxonomic, and
586	environmental significance. Palaeogeogr., Palaeoclimatol., Palaeoecol. 23, 199-
587	229.
588	Gayet, M., Belouze, A., Saad, P.A., 2003. Les Poissons fossiles. Mémoire du Temps. Désiris
589	éd., 158 pp.
590	Girard, V., 2010. Microcénoses des ambres médio-crétacés français. Taphonomie,
591	systématique, paléoécologie et reconstitution du paléoenvironnement. Mém. Géosci.
592	Rennes 134, 1–334.

593	Girard, V., Breton, G., Brient, L., Neraudeau, D., 2009. Sheathed prokaryotic filaments, major
594	components of Mid-Cretaceous French amber microcoenoses. J. Palaeolimnol. 42,
595	437–447.
596	Girard, V., Néraudeau, D., Adl, S., Breton, G., 2011. Protist-like inclusions in amber, as
597	evidenced by Charentes amber. Eur. J. Protistol. 47, 59–66.
598	Goldring, R., Pollard, J.E., 1995. A re-evaluation of Ophiomorpha burrows in the Wealden
599	Group (Lower Cretaceous) of southern England. Cretac. Res. 16, 665–680.
600	Golub, V.B., Popov, Y.A., 2008. A new species of Tingidae (Insecta: Hemiptera: Heteroptera)
601	from the Lower Cretaceous of Transbaikalia. Paleontol. J. 42, 86–89.
602	Golub, V.B., Popov, Y.A., 2012. A new lace bug species of the genus Sinaldocader
603	(Hemiptera: Heteroptera, Tingidae) from the Turonian of southwestern Kazakhstan.
604	Paleontol. J. 46, 258–261.
605	Gomez, B., Coiffard, C., Dépré, E., Daviero-Gomez, V., Néraudeau, D., 2008. Diversity and
606	histology of plant litter bed from the Cenomanian of Archingeay-Les Nouillers
607	(southwestern France). C. R. Palevol 7, 135–144.
608	Gomez, B., Martin-Closas, C., Barale, G., Solé de Porta, N., Thévenard, F., Guignard, G.,
609	2002a. Frenelopsis (Coniferales: Cheirolepidiaceae) and related male organ genera
610	from the Lower Cretaceous of Spain. Palaeontology 45, 997–1036.
611	Gomez, B., Thévenard, F., Perrichot, V., Daviero-Gomez, V., Néraudeau, D., 2002b. Le
612	conifère Glenrosa dans l'Albien-Cénomanien de Charentes: marqueur d'un climat à
613	saison sèche. In : Actes du Colloque Environnement et Climat du Passé: Histoire et
614	Evolution, oct. 2002, Paris, pp. 70.
615	Gomez, B., Daviero-Gomez, V., Perrichot, V., Thévenard, F., Coiffard, C., Philippe, M.,
616	Néraudeau, D., 2004. Assemblages floristiques de l'Albien-Cénomanien de
617	Charente-Maritime (SO France). Ann. Paléontol. 90, 147–159.

518	Holmer, L.E., Bengtson, P., 2009. The first occurrence of a linguist brachiopod from the
519	Cretaceous of Sergipe, Brazil, with a restudy of « Lingula » bagualensis Wickens,
520	1905, from southern Patagonia. Paläontol. Zeit. 83, 255–266.
521	Holmer, L.E., Nakrem, H.A., 2012. The lingulid brachiopod Lingularia from lowermost
522	Cretaceous hydrocarbon seep bodies, Sassenfjorden area, central Spitsbergen,
523	Svalbard. Norw. J. Geol. 92, 167–174.
524	Kirkland, J.I., 1996. Paleontology of the Greenhorn Cyclothem (Cretaceous: Late
525	Cenomanian to Middle Turonian) at Black Mesa, Northern Arizona. New Mexico
526	Mus. Nat. Hist. 9, 1–131.
527	Kon, T., Nishida, M., Sterrer, W., 2016. Hidden ancient diversification in the circumtropical
528	lancelet Asymmetron lucayanum complex. Mar. Biol. 149, 875–883.
529	Labandeira, C.C., Wilf, P., Johnson, K.R., Marsh, F., 2007. Guide to insects (and other)
530	damage types on compressed plant fossils. Version 3.0, Smithsonian Institution,
531	Washington, D.C.
532	Le Diouron, T., 2005. Les végétaux fossiles des argiles de l'Albien terminal et du
533	Cénomanien basal de la carrière de Puy-Puy (Tonnay-Charente, Charente-Maritime).
534	Implications paléoenvironnementales. Université de Rennes 1, France (Unpublished
535	Master thesis, 30 pp.).
536	Longinelli, A., Nuti, S., 1973. Revised phosphate-water isotopic temperature scale. Earth
537	Planet. Sci. Lett. 20, 373–376.
538	Martill, D.M., Ibrahim, N., Brito, P.M., Baider, L., Zhouri, S., Loveridge, R., Naish, D., Hing,
539	R., 2011. A new Plattenkalk Lagerstätte in the Upper Cretaceous of Gara Sbaa,
540	south-eastern Morocco. Cretac. Res. 32, 433–446.

641	Moreau, JD., Néraudeau, D., Gomez, B., Tafforeau, P., Dépré, É., 2014a. Plant inclusions
642	from the Cenomanian flints of Archingeay-Les Nouillers, western France. Lethaia
643	47, 313–322.
644	Moreau, JD., Cloetens, P., Gomez, B., Daviero-Gomez, V., Néraudeau, D., Lafford T.,
645	Tafforeau, P., 2014b. Multiscale 3D virtual dissections of 100-million-year-old
646	flowers using X-ray synchrotron micro- and nanotomography. Microsc. Microanal.
647	20, 305–312.
648	Moreau, JD., Néraudeau, D., Tafforeau, P., Dépré, É., 2015. Study of the histology of leafy
649	axes and male cones of Glenrosa carentonensis sp. nov. (Cenomanian flints of
650	Charente-Maritime, France) using synchrotron microtomography linked with
651	palaeoecology. PloS One 10, e0134515.
652	Moreau, JD., Gomez, B., Coiffard, C., Daviero-Gomez, V., Tafforeau, P., Néraudeau, D.,
653	2016a. Verneda hermaphroditica gen. et sp. nov.: A new flower head from the lower
654	Upper Cretaceous (middle Cenomanian) of south-eastern France. Taxon 65, 823-
655	838.
656	Moreau, JD., Gomez, B., Daviero-Gomez, V., Néraudeau, D., Tafforeau, P., 2016b.
657	Inflorescences of Mauldinia sp. (Lauraceae) and associated fruits from the
658	Cenomanian of Languedoc Roussillon, France. Cretac. Res. 59, 19–29.
659	Moreau, P., 1993a. La transgression cénomanienne sur la marge septentrionale du bassin de
660	l'Aquitaine (Charentes), flanc Nord du synclinal de Saintes et Angoumois. Modalités
661	d'une invasion marine, aspects stratigraphiques, sédimentologiques et
662	paléogéographiques. I. La sédimentaion terrigène et glauconieuse. Caractérisation
663	et distribution des éléments. Université de Poitiers, France (Thèse d'Etat, 672 pp, on
664	deposit Soc. Géol. France).

303	Moleau, P., 19950. La transgression cenomanienne sur la marge septentrionale au bassin de
566	l'Aquitaine (Charentes), flanc Nord du synclinal de Saintes et Angoumois. Modalités
567	d'une invasion marine, aspects stratigraphiques, sédimentologiques et
568	paléogéographiques. II. Paléontologie stratigraphique et biochronologique.
569	Paléogéographie et structure. France (Thèse d'Etat, 505 pp, on deposit Soc. Géol.
570	France).
671	Nel, A., Fleck, G., Garcia, G., Gomez, B., Ferchaud, P., Valentin, X., 2015. New dragonflies
572	from the lower Cenomanian of France enlighten the timing of the odonatan turnover
573	at the Early–Late Cretaceous boundary. Cretac. Res. 52A, 108–117.
574	Nel, A., Néraudeau, D., Perrichot, V., Girard, V., Gomez, B., 2008. A new dragonfly family
575	in the Upper Cretaceous of France (Insecta: Odonata: Aeshnoptera). Acta Paleontol.
676	Pol. 53, 165–168.
577	Néraudeau, D., Moreau, P., 1989. Paléoécologie et paléogéographie des faunes d'échinides du
578	Cénomanien nord-aquitain (Charente-Maritime, France). Geobios 22, 293–324.
579	Néraudeau, D., Mazan, P., Vullo, R., 2013a. Fossiles de la Préhistoire charentaise. Le Croît
580	Vif, Saintes, 287 pp.
581	Néraudeau, D., Thierry, J., Moreau, P., 1997. Variation in echinoid biodiversity during the
582	Cenomanian-early Turonian transgressive episode in Charentes (France). Bull. Soc.
583	Géol. France 168, 51–61.
584	Néraudeau, D., Allain, R., Perrichot, V., Videt, B., De Lapparent De Broin, F., Guillocheau,
585	F., Philippe, M., Rage, JC., Vullo, R., 2003. Découverte d'un dépôt paralique à bois
586	fossiles, ambre insectifère et restes d'Iguanodontidae (Dinosauria, Ornithopoda) dans
587	le Cénomanien inférieur de Fouras (Charente-Maritime, Sud-Ouest de la France). C.
588	R. Palevol 2, 221–230.

Néraudeau, D., Perrichot, V., Dejax, J., Masure, E., Nel, A., Philippe, M., Moreau, P., 689 690 Guillocheau, F., Guyot, T., 2002. Un nouveau gisement à ambre insectifère et à 691 végétaux (Albien terminal probable): Archingeay (Charente-Maritime, France), 692 Geobios 35, 233–240. 693 Néraudeau, D., Perrichot, V., Colin, J.-P., Girard, V., Gomez, B., Guillocheau, F., Masure, E., 694 Peyrot, D., Tostain, F., Videt, B., Vullo, R., 2008. A new amber deposit from the 695 Cretaceous (uppermost Albian-lowermost Cenomanian) of SW France. Cretac. Res. 696 29, 925–929. Néraudeau, D., Redois, F., Ballèvre, M., Duplessis, B., Girard, V., Gomez, B., Daviero-697 Gomez, V., Mellier, B., Perrichot, V., 2013b. L'ambre cénomanien d'Anjou: 698 699 stratigraphie et paléontologie des carrières du Brouillard et de Hucheloup (Ecouflant, 700 Maine-et-Loire). Ann. Paléontol. 99, 361–374. 701 Néraudeau, D., Vullo, R., Gomez B., Perrichot, V., Videt, B., 2005. Stratigraphie et paléontologie (plantes, vertébrés) de la série paralique Albien terminal-Cénomanien 702 703 basal de Tonnay-Charente (Charente-Maritime, France). C. R. Palevol 4, 79–93. 704 Nguyen Tu, T.T., Bocherens, H., Mariotti, A., Baudin, F., Pons, D., Broutin, J., Derenne, S., 705 Largeau, C., 1999. Ecological distribution of Cenomanian terrestrial plants based on 706 13C/12C ratios. Palaeogeogr., Palaeoclimatol., Palaeoecol. 145, 79–93. 707 Oelofsen, B.W., Loock, J.C., 1981. A fossil cephalocordate from the Early Permian Whitehill 708 Formation of South Africa. S. Afr. J. Sci. 77, 178–180. 709 Parry, L.A., Tanner, A., Vinther, J., 2015. The origins of annelids. Palaeontology 57, 1091– 710 1103. 711 Perrichot, V., 2003. Environnements paraliques à ambre et à végétaux du Crétacé Nord-712 Aquitain (Charentes, Sud-Ouest de la France). Université de Rennes I, France 713 (Unpublished PhD thesis, 295 pp.).

- Perrichot, V., 2005. Environnements paraliques à ambre et à végétaux du Crétacé Nord-
- 715 Aquitain (Charentes, Sud-Ouest de la France). Mém. Géosci. Rennes 118, 1–295.
- 716 Perrichot, V., Nel, A., Guilbert, E., Néraudeau, D., 2006. Fossil Tingoidea (Heteroptera:
- 717 Cimicomorpha) from French Cretaceous amber, including Tingidae and a new
- family, Ebboidae. Zootaxa 1203, 57–68.
- Perrichot, V., Néraudeau, D., Tafforeau, P., 2010. Charentese amber. In: Penney, D. (Ed.),
- Biodiversity of fossils in amber from the major world deposits. Siri Scientific Press,
- 721 Manchester, pp. 192–207.
- Perrichot, V., Marion, L., Néraudeau, D., Vullo, R., Tafforeau, P., 2008. The early evolution
- of feathers: fossil evidence from Cretaceous amber of France. Proceedings Roy. Soc.
- 724 London B 275, 1197–1202.
- Peyer, K., Charbonnier, S., Allain, R., Läng, E., Vacant, R., 2014. A new look at the Late
- Jurassic Canjuers conservation Lagerstätte (Tithonian, Var, France). C. R. Palevol
- 727 13, 403–420.
- Peyrot, D., 2004. Caractérisation du contenu palynologique d'un gisement à ambre dans
- 729 l'Albien-Cénomanien de Charente-Maritime (Sud-Ouest de la France). Université de
- Rennes 1, France (Unpublished Master thesis, 39 pp.).
- Peyrot, D., Jolly, D., Barron, E., 2005. Apport de données palynologiques à la reconstruction
- paléoenvironnementale de l'Albo-Cénomanien des Charentes (Sud-Ouest de la
- 733 France). C. R. Palevol 4, 151–165.
- Peyrot, D., Barron, E., Polette, F., Batten, D.J., Néraudeau, D., 2019. Early Cenomanian
- palynofloras and inferred resiniferous forests and vegetation types in Charentes
- 736 (southwestern France). Cretac. Res. 34, 168–189.
- Philippe, M., Gomez, B., Girard, V., Coiffard, C., Daviero-Gomez, V., Thévenard, F., Billon-
- Bruyat, J.-P., Guiomar, M., Latil, J.-L., Le Loeuff, J., Néraudeau, D., Olivero, D.,

739 Schlögl, J., 2008. Woody or not woody? Evidence for early angiosperm habit from 740 the Early Cretaceous fossil wood record of Europe. Palaeoworld 17, 142–152. 741 Poinar, G., Jr., Buckley, R., 2006. Nematode (Nematoda: Mermithidae) and hairworm 742 (Nematomorpha: Chordodidae) parasites in Early Cretaceous amber. J. Invertebr. 743 Pathol. 93, 36–41. 744 Poinar, G. Jr, Acra, A., Acra, F., 1994. Earliest fosil nematode (Mermithidae) in Cretaceous 745 Lebanese amber. Fundament. Applied Nematol. 17, 475–477. 746 Rogers, R.R., Krause, D.W., Kast, S.C., Marshall, M.S., Rahantarisoa, L., Robins, C.R., 747 Sertich, J.J.W., 2013. A new, richly fossiliferous member comprised of tidal deposits in the Upper Cretaceous Maevarano Formation, northwestern Madagascar. Cretac. 748 749 Res. 44, 12–29. 750 Stephenson, L.W., 1952. Larger invertebrate fossils of the Woodbine formation (Cenomanian) 751 of Texas. U. S. Geol. Surv. Prof. Pap. 242, 1–211. Tafforeau, P., Boistel, R., Boller, E. Bravin, A., Brunet, M., Chaimanee, Y., Cloetens, P., 752 753 Feist, M., Hoszowska, J., Jaeger, J.-J., Kay, R.F., Lazzari, V., Marivaux, L., Nel, A., 754 Nemoz, C., Thibault, X., Vignaud, P., Zabler, S., 2006. Applications of X-ray 755 synchrotron microtomography for non-destructive 3D studies of paleontological 756 specimens. Appl. Phys. A Mater. Sci. Process. 83, 195–202. 757 Valentin, X., Gomez, B., Daviero-Gomez, V., Charbonnier, S., Ferchaud, P., Kirejtshuk A., 758 Licht, A., Néraudeau, D., Vullo, R., Garcia, G., 2014. Plant-dominated assemblge 759 and invertebrates from the Lower Cenomanian of Jaunay-Clan, south-western 760 France. C. R. Palevol 13, 443–454. 761 Vullo, R., Néraudeau, D., 2008. Cenomanian vertebrate assemblages from southwestern 762 France: a new insight into the European mid-Cretaceous continental fauna. Cretac. 763 Res. 29, 930–935.

764	Vullo, R., Néraudeau, D., Videt, B., 2003. Un faciès de type falun dans le Cénomanien basal
765	de Charente-Maritime (France). Ann. Paléontol. 89, 171–189.
766	Vullo, R., Néraudeau, D., Dépré, E., 2013. Vertebrate remains from the Cenomanian (Late
767	Cretaceous) plant-bearing Lagerstätte of Puy-Puy (Charente-Maritime, France).
768	Cretac. Res. 45, 314–320.
769	Wilson, P., Parry, L.A., Vinther, J., Edgecombe, G.D., 2016. Unveiling biases in soft-tissue
770	phosphatization: extensive preservation of musculature in the Cretaceous
771	(Cenomanian) polychaete Rollinschaeta myoplena (Annelida: Amphinomidae).
772	Palaeontology 59, 463–479.
773	
774	
775	Figure captions:
776	
777	Fig. 1. Simplified geological map of the study area with uppermost Albian-Cenomanian
778	outcrops represented in dark grey. The Puy-Puy Lagerstätte (white star) is located at Tonnay-
779	Charente, near Rochefort. Scale bar: 10 km.
780	
781	Fig. 2. The Puy-Puy quarry. View of the quarry in 2004 and interpretative sketch showing
782	stratigraphical units and the position of the Lagerstätte within the series (asterisk); note that
783	the illustrated deposits are no longer accessible, as the quarry has been filled. The white frame
784	corresponds to the right-hand corner inset, showing the clay levels with plant accumulations;
785	from the base to the top, the three arrows indicate the two main plant accumulations P1, P2
786	and a third fossiliferous level, respectively (see details in Fig. 3).
787	

788	Fig. 3. Stratigraphical and sedimentological features of the Puy-Puy Lagerstätte. Two main
789	fossiliferous level characterize the Lagerstätte: top of A1sl-A, uppermost Albian lignites with
790	plant cuticles, wood and amber; mid-part P2 of A2 sm, lowermost Cenomanian clay with
791	plant, invertebrate and vertebrate imprints. A, stratigraphic section, and positions of the two
792	main plant beds, P1 and P2. B, details of A2sm. C, details of A1sl- S2, arrows indicate cross
793	bedding. D, details of A1sl-A and A1sl-S2. Abbreviations: CO, basal conglomerate; F, Falun-
794	like facies; GB, sandstones with horizontal bioturbations.
795	
796	Fig. 4. Examples of plant fossils from the Puy-Puy Lagerstätte (Tonnay-Charente, Charente-
797	Maritime, SW France). A, clay slab with conifer accumulation (Geinitzia sp.), IGR.90-061. B
798	clay slab with angiosperm (Type S) accumulation, IGR.90-062. C, opening of the clay
799	lamination showing the imprint of an angiosperm leaf (Type R), IGR.90-063, on two adjacent
800	clay laminae (C1) and close-up view of the leaf illustrated on the previous picture (C2). D
801	leaf of the angiosperm Eucalyptolaurus depreii Coiffard et al., 2009, IGR.90-064 (D1) and
802	close-up view of the leaf illustrated on the previous picture, showing the venation (D2, D3)
803	Scale bars: 10 mm (except C1: 20 mm).
804	
805	Fig. 5. Flower fossils from the Puy-Puy Lagerstätte (Tonnay-Charente, Charente-Maritime,
806	SW France). A, inflorescence, PUY-0065, displaying a peduncle bearing two pedicellate
807	flowers in the distal part, and a third flower, attached slightly below the two flowers,
808	suggested by an oval scar (A1) and interpretative drawing (A2). B, putative actinomorphic
809	isolated flower, IGR.90-066 (B1) and interpretative drawing (B2). C-D, putative simple
810	infructescences; first specimen IGR.90-067 (C), and second specimen IGR.90-068 (D1) with

a close-up of a fruit (D2) and interpretative drawing (D3). Abbreviations: ca., carpel; fr, fruit;

811

812	p., pedicel; p.s., pedicel scar; p.r., pedicel receptacle; pe, perianth; re, receptacle; se, sepals;
813	v.b., vascular bundles. Scale bars: 5 mm (except B: 2 mm).
814	
815	Fig. 6. Fossils from the Puy-Puy Lagerstätte (Tonnay-Charente, Charente-Maritime, SW
816	France). A-B, linguloid brachiopods (aff. Lingula sp.) from the Puy-Puy Lagerstätte; cast
817	(A1) and imprint (A2) of a large specimen, IGR.90-069; second specimen preserved in a
818	flattened imprint, IGR.90-070 (B). C, dense accumulation of small stick shaped coprolites,
819	IGR.90-071. D, accumulations of large cigar-shaped coprolites, IGR.90-072. Scale bars: 10
820	mm.
821	
822	Fig. 7. Crustacean and "worm" fossils from the Puy-Puy Lagerstätte (Tonnay-Charente,
823	Charente-Maritime, SW France). A, crustacean burrow corresponding to a dense,
824	subcylindrical, arrangement of crushed pellets (Ophiomorpha), IGR.90-074. B, mecochirid
825	crustacean (Mecochirus sp.), IGR.90-073. C, indeterminate worm, IGR.90-075. Scale bars:
826	10 mm.
827	
828	Fig. 8. Insect fossils from the Puy-Puy Lagerstätte (Tonnay-Charente, Charente-Maritime,
829	SW France). A, microtomographic images of the lace bug Ebboa areolata Perrichot et al.,
830	2006 (Heteroptera) from the late Albian amber, IGR.PUY-4.1, in dorsal (A1), ventral (A2),
831	left lateral (A3) and right lateral (A4) views. B-C, cockroach wing imprints (Dictyoptera,
832	stem group Blattodea), IGR.90-076 (B) and IGR.90-077 (C). D, net-winged imprint
833	(Neuroptera), IGR.90-091. E, sand sheath of a caddisfly larva (Trichoptera), IGR.90-078.
834	Scale bars: 10 mm.
835	

Fig. 9. Plant-insect interactions from the Puy-Puy Lagerstätte (Tonnay-Charente, Charente-Maritime, SW France), represented by various damage types (DT). A, undetermined angiosperm leaf (Type R) (IGR.90-079) with circular, thick galls with a central region separated from the rim by a less thickened area, occurring throughout the leaf (DT163) (A1), with enlargement of one of the galled areas (A2). B, serial of cuspate margin excisions (black arrows) (DT143) on an undetermined angiosperm leaf (IGR.90-080). C-E, examples of surface feeding; C, Abrasion of surface tissue (DT30) on an undetermined woody angiosperm leaf (IGR.90-081); D, removal of surface tissue on Eucalyptolaurus depreii Coiffard et al., 2009 (DT30) (IGR.90-082); E, removal of surface tissue with weak reaction rim (DT29) on an undetermined angiosperm leaf (IGR.90-083). F, external foliage feeding (DT2, 12, 14) on an undetermined angiosperm leaf (IGR.90-084). G-K, damage types on Eucalyptolaurus depreii Coiffard et al., 2009. G, complete leaf (IGR.90-087) showing high frequency of consumption (DT12, 14); H, polylobate galling structures attached to the 1° vein with a thick outer rim (DT120) (IGR.90-088); I, serpentine mine, frass packed in sections (black arrow); white arrow indicates the position of the enlarged terminal chamber (DT44) and removal of surface tissue with a distinct reaction rim (DT31) (IGR.90-089); J, undulatory frass packed leaf mine with smooth margins (DT45); black arrow indicates oviposition site; white arrow points to the blotch-like mine terminus (IGR.90-086); K, cluster of overlapping, subparallelorientated eggs (DT67) (IGR.90-090). L. distinctive, full-depth leaf mines, with intestiniform frass trails (DT280) occurring on the entire-margined, parallel-veined coniferous foliage Dammarophyllum sp. (IGR.90-085). Scale bars: A1, F-I, L: 10 mm; A2, B-D, K-K: 5 mm.

857

859

860

836

837

838

839

840

841

842

843

844

845

846

847

848

849

850

851

852

853

854

855

856

Fig. 10. Shark egg capsule (*Palaeoxyris* sp.) from the Puy-Puy Lagerstätte (Tonnay-Charente,

Charente-Maritime, SW France), IGR.90-092. Fragmentary specimen consisting of the

pedicle and the posterior part of the body. Scale bar: 10 mm.

v	

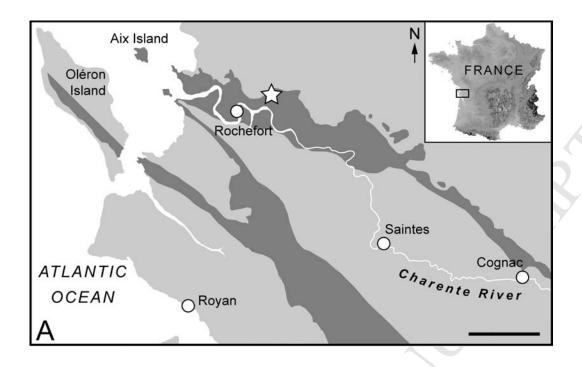
Fig. 11. Putative chordate from the Puy-Puy Lagerstätte (Tonnay-Charen	nte, Charente-
Maritime, SW France), IGR.90-065. Note the chevron pattern, compa	arable to the
myoseptum-myomere arrangement of cephalochordate and lamprey fossils.	Scale bar: 10
mm.	


Taxonomical groups/ Types of ichnofossils	Precise taxonomic assignment (genus and species when known)	References	Curatorial numbers
PLANTS			
PTERIDOPHYTES			
(LEAVES)	Pteridophyte Type 2 (also named Pteridophyte Type C in Le Diouron, 2005)	Gomez et al., 2004 (Pl. 1B) Le Diouron, 2005 (Pl. 1.10- 11)	PUY-0969 PUY-0970 + Numerous unnumbered specimens
(LEAVES)	Pteridophyte Type 3 (also named Pteridophyte Type D in Le Diouron, 2005)	Gomez et al., 2004 (Pl. 1C) Le Diouron, 2005 (Pl. 1.5)	PUY-0976 + Numerous unnumbered specimens
(LEAVES)	cf. Osmunda cretacea Samylina, 1964	Gomez et al., 2004 (Pl. 1A) Le Diouron, 2005 (Pl. 1.3) Néraudeau et al., 2005 (Fig. 4.1)	PUY-0972 + Numerous unnumbered specimens
(LEAVES)	Weichselia reticulata (Stokes and Webb) Fontaine in Ward emend. Alvin, 1971	Le Diouron, 2005 (Pl. 1.7)	PUY-0034 + Unnumbered specimens
EQUISETALES (LEAVES)	Equisetites sp.	This study	IGR.90-93
CONIFERS			
(LEAVES)	Dammarophyllum striatum Velen. 1889	Le Diouron, 2005 (Pl. 2.1- 13) Néraudeau et al., 2005 (Fig. 4.4) Coiffard et al., 2006 This study	PUY-0083 PUY-1005 PUY-1011 PUY-1193 IGR.90-85 + Numerous unnumbered specimens
(LEAVES)	Dammarites albens Presl in Sternberg, 1838	Unpublished data	Unnumbered specimens
(LEAFY AXES)	Frenelopsis alata (Feistmantel, 1881) E. Knobloch, 1971	Le Diouron, 2005	Numerous unnumbered specimens
(LEAFY AXES)	Geinitzia reichenbachii (Geintiz) Hollick and Jeffrey, 1909	Coiffard et al., 2004, 2006 Gomez et al., 2004 Le Diouron, 2005 (Pl. 3.2) Néraudeau et al., 2005 (Fig. 4.2) This study	PUY-1018 IGR.90-061 + Numerous unnumbered specimens
(LEAFY AXES)	Glenrosa carentonensis Moreau et al., 2015	Unpublished data	Numerous unnumbered specimens
(WOOD)	Agathoxylon gardoniense (Crié, 1890) Philippe	Perrichot,	Numerous


	in Néraudeau et al., 2002	2005	unnumbered
	III Neraudeau et al., 2002	Philippe et al.,	specimens
		2008	-
(WOOD)	Protopodocarpoxylon sp.	Perrichot,	Numerous
		2005	unnumbered
		Philippe et al.,	specimens
		2008	
GINKGOPHYTES	Nehvizdya andegavense (Pons et al., 1980)	Coiffard et al.,	PUY-0995
(LEAVES)	Gomez et al., 2000	2004	+ Numerous
		Gomez et al.,	unnumbered
		2004 (Pl. 1G)	specimens
		Le Diouron,	Y
		2005 (Pl. 2.2)	
		Néraudeau et	
		al., 2005	
BENNETTITALEANS	Zamites sp.	Gomez et al.,	PUY-0268
(LEAVES)		2004 (Pl. 1J)	PUY-0968
		Le Diouron,	+ Numerous
		2005 (Pl. 9.5-	unnumbered
		7)	specimens
		Néraudeau et	
		al., 2005 (Fig.	
	<u> </u>	4.3)	
(CONE)	Classostrobus sp.	Perrichot,	
	Cuissesii ee iis sp.	2005	
ANGIOSPERMS		2003	
(LEAVES)	Angiosperm Types D to M, P to S (14 leaf	Le Diouron,	
(=====)	morphological types)	2005	
(LEAVES)	Dicot Type 2	Gomez et al.,	
(EE/TTES)	Dicot Type 2	2004	
(LEAVES)	Angiosperm Type O in Le Diouron, 2005	Le Diouron,	PUY-0105
	(also named « Dicot Type 5 » in other	2005 (Pl. 6.15)	+ Numerous
	publications)	Néraudeau et	unnumbered
		al., 2005 (Fig.	specimens
	$A > \sqrt{2}$	4.8)	
(LEAVES)	Angiosperm Type R in Le Diouron, 2005	Le Diouron,	PUY-0493
	Y Y	2005 (Pl. 7.6)	IGR.90-063
		This study	IGR.90-079
(LEAVES)	cf. Grevillea dvoraki Bayer, 1921	Le Diouron,	PUY-1235
	Angiosperm Type S in Le Diouron, 2005	2005 (Pl. 7.8-	PUY-0014
	(also named « Dicot Type 7 » in Néraudeau et	10)	PUY-0015
	al., 2005	Néraudeau et	IGR.90-062
_		al., 2005 (Fig.	+ Unnumbered
		4.7)	specimens
		This study	
(LEAVES)	Angiosperm Type T in Le Diouron, 2005	Gomez et al.,	PUY-1048
	(trilobal leaves also named « Dicot Type 8 –	2004 (Pl. 1N)	+ Numerous
Y '	Aceraceae ? » in other publications	Néraudeau et	unnumbered
Y	•	al., 2005 (Fig.	specimens
		4.9)	_
		Le Diouron,	
		2005 (Pl. 8.5)	
(LEAVES)	Angiosperm Type U in Le Diouron, 2005	Gomez et al.,	PUY-1047
	(trilobal leaves also named «Dicot Type 9 –	2004 (Pl. 10)	IGR.90-084
	Araliaceae? » in other publications	Néraudeau et	+ Numerous
	manaceae: " in other publications	al., 2005 (Fig.	unnumbered
		4.10)	specimens
i e		Le Diouron,	I

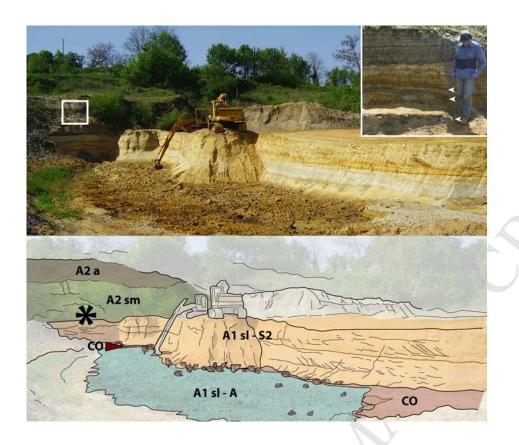
		2005 (Pl. 8.2)	
		This study	
(LEAVES)	Eucalyptolaurus depreii Coiffard et al., 2009	Coiffard et al.	PUY-1001
	(previously referred to Myrtophyllum angustum	2004, 2006,	PUY-1002
	(Velen.) Berry, 1925 before 2009, especially in	2009	PUY-0009
	Coiffard et al., 2004, Gomez et al., 2004,	Gomez et al.,	PUY-0010
	Néraudeau et al., 2005 and Le Diouron, 2005;	2004 (PL. 1M)	PUY-1011
	also named Angiosperm Type N in Le Diouron,	Le Diouron,	PUY-0039
	2005)	2005 (PL. 6.7-	PUY-0249
	2003)	11)	PUY-1030
		Néraudeau et	PUY-1244
		al., 2005 (FIG.	PUY-1245
		4.5)	PUY-1263
		This study	PUY-1264
		I ms study	PUY-1265
			MA PUY 1243
			IGR.90-064
			IGR.90-082
			IGR.90-086
			IGR.90-087
		Ca	IGR.90-088
	_		IGR.90-089
			IGR.90-090
			+ Numerous
			unnumbered
			specimens
(LEAVES)	Myrtophyllum geinitzii Heer, 1874	Coiffard et al.,	Unnumbered
(====,	myrtophyllum gentizii Heef, 1074	2006	specimens
(LEAVES)	cf. Debeya coriacea (Velen.) E. Knobloch,	Coiffard et al.,	PUY-0012
	1964	2004, 2006	PUY-0013
	(previously named Angiosperm Type Q in Le	Gomez et al.,	PUY-0080
	Diouron, 2005 and Dicot Type 6 in Néraudeau	2004	+ Unnumbered
	et al., 2005)	Le Diouron,	specimens
	et al., 2003)	2005 (Pl. 7.2)	specimens
		Néraudeau et	
		al ., 2005 (Fig.	
		4.6)	
(LEAVES)	?Sassafras sp.	Le Diouron,	Unnumbered
	.bussujrus sp.	2005	specimens
		Delmail, 2007	specimens
(LEAVES)	Dicotylophyllum meeki Heer in Meek and	Coiffard et al.,	Unnumbered
	Hayden, 1858	2006	specimens
(LEAVES)	Araliphyllum daphnophyllum /Vel./Vel.:	Coiffard et al.,	Unnumbered
	Velen., 1889, Knobloch 1969, 1971 = Aralia	2006	specimens
_	daphnophyllum Velen., 1882	2000	Бресписия
(LEAVES)	Pseudoasterophyllites cf. cretaceus (Feistm.)	Unpublished	Unnumbered
(_225)	Velen., 1887	data	specimens
(WOOD)	Dicotyledon wood	Philippe et al.,	Unnumbered
(,,,,,,,,,,,,,,,,,,,,,,,,,,,,,,,,,,,,,,	Dicotyledoli wood	2008	specimens
(FLOWERS)	Flowers and inflorescences	Gomez et al.,	PUY-0059
(I LOWERS)	Prowers and innorescences		
		2004 (Fig. 1P)	PUY-0065
		Le Diouron,	IGR.90-066
		2005 (Pl. 9.1,	IGR.90-067
		9.2)	IGR.90-068
		Néraudeau et	
		al., 2005 (Fig.	
		4.11)	
(CEPPG)	XX. 1 1	This study	DIN 0200
(SEEDS)	Winged seeds	Le Diouron,	PUY-0208
		2005 (Pl. 9.3)	IGR.90-098

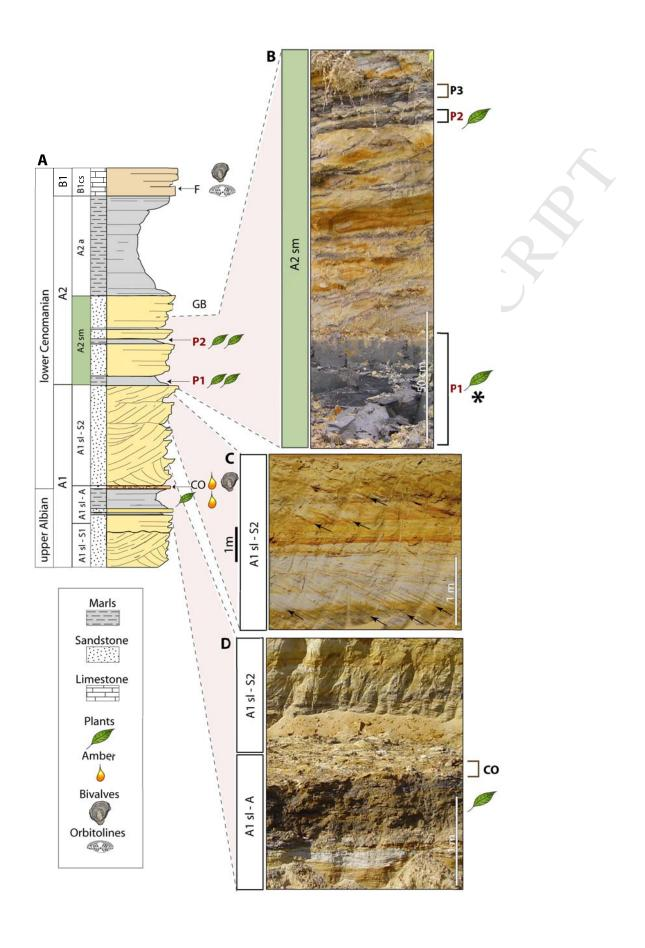
		Néraudeau et	
		al., 2005 (Fig.	
		4.12) This study	
?NEMATODA		This study	
: NEMATODA	?Nematoda indet.	This study	IGR.90-075
I ODIIODIIODA	rivematoda muet.	This study	IGK.90-0/5
BRACHIOPODA	aff. Lingula sp.	This study	IGR.90-069
DRACHIOPODA	an. Lingula sp.	This study	IGR.90-009 IGR.90-070
			IGR.90-070 IGR.90-094
			IGR.90-094 IGR.90-095
ARTHROPODA			IGK.90-093
CRUSTACEA	Mecochirus sp.	Breton et al.,	LM2010.1.77
CRUSTACEA	Mecochirus sp.	2015	LM2010.1.77 LM2010.1.79
		This study	LM2010.1.79 LM2010.1.86
		I ilis study	LM2010.1.783B
			IGR.90-073
			IGR.90.096
			IGR.90.090 IGR.90-097
HEXAPODA	Dictyoptera (Blattodea) indet.	This study	IGR.90-76
HEXAPODA	Dictyoptera (Biattodea) ilidet.	Tills study	IGR.90-70 IGR.90-77
	A		IGR.90-77 IGR.PUY-4.3
	Hemiptera Cimicomorpha Microphysidae :	This study	IGR.PUY-4.1
	Ebboa areolata Perrichot et al., 2006	This study	IGR.PU 1-4.1
	Neuroptera indet.	This study	IGR.90-091
	Odonata Enigmaeshnidae : <i>Enigmaeshna</i>	Nel et al.,	MNHN-LP-R
	deprei Nel et al., 2008	2008	63889
	Trichoptera indet.	This study	IGR.90-078
CHORDATA	T		
?CEPHALOCHORDATA	?Cephalochordata indet.	This study	IGR.90-087
VERTEBRATA	Theropoda indet. (feather)	Vullo et al.,	MHNLR 2013.3.3
		2013	
ICHNOFOSSILS			
Burrows	Crustacean burrows: Ophiomorpha isp.	This study	IGR.90-074
COPROLITES	Crustacean coprolites	This study	IGR.90-071
			IGR.90-072
	Termite coprolites : <i>Microcarpolithes</i>	Colin et al.,	Numerous
	hexagonalis Vangerow, 1954	2011	unnumbered
			specimens
EGGS	Shark egg capsules: Palaeoxyris sp.	Vullo et al.,	MHNLR 2013.3.1
		2013	IGR.90-92
		This study	
INSECT DAMAGES ON	71 kinds of insect damages on plants,	This study	IGR.90-79
PLANTS	corresponding to morphological types defined		IGR.90-80
	in the « Damage type system » of Labandeira et		IGR.90-81
	al., 2007 (e.g., types DT2, DT12, DT30, DT31,		IGR.90-82
	DT80, DT280)		IGR.90-83
			IGR.90-84
			IGR.90-85
,			IGR.90-86
			IGR.90-87
			IGR.90-88













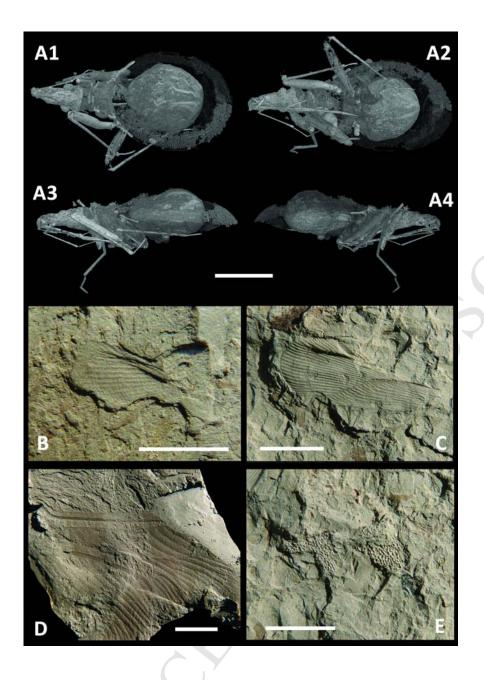















- Stratigraphy, palaeontology and palaeoecology of the Puy-Puy Lagerstätte, France.
- Mid-Cretaceous Konservat-Lagerstätte formed in a quiet paralic environment.
- Rich plant assemblage with diverse insect damages on angiosperm leaves.
- Lagerstätte with insects preserved in both amber and lignitic clay.
- Co-occurrence of marine, brackish, freshwater and terrestrial organisms.