

Palynological assemblage from the lower Cenomanian plant-bearing Lagerstätte of Jaunay-Clan-Ormeau-Saint-Denis (Vienne, western France): Stratigraphic and paleoenvironmental implications

France Polette, Alexis Licht, Aude Cincotta, David J. Batten, Pauline Depuydt, Didier Néraudeau, Géraldine Garcia, Xavier Valentin

▶ To cite this version:

France Polette, Alexis Licht, Aude Cincotta, David J. Batten, Pauline Depuydt, et al.. Palynological assemblage from the lower Cenomanian plant-bearing Lagerstätte of Jaunay-Clan-Ormeau-Saint-Denis (Vienne, western France): Stratigraphic and paleoenvironmental implications. Review of Palaeobotany and Palynology, 2019, 271, pp.104102. 10.1016/j.revpalbo.2019.104102. insu-02270580

HAL Id: insu-02270580 https://insu.hal.science/insu-02270580

Submitted on 20 Dec 2021

HAL is a multi-disciplinary open access archive for the deposit and dissemination of scientific research documents, whether they are published or not. The documents may come from teaching and research institutions in France or abroad, or from public or private research centers. L'archive ouverte pluridisciplinaire **HAL**, est destinée au dépôt et à la diffusion de documents scientifiques de niveau recherche, publiés ou non, émanant des établissements d'enseignement et de recherche français ou étrangers, des laboratoires publics ou privés.



Palynological assemblage from the lower Cenomanian plant-bearing Lagerstätte of 1 2 Jaunay-Clan-Ormeau-Saint-Denis (Vienne, western France): stratigraphic and palaeoenvironmental implications 3 4 France Polette^{a*}, Alexis Licht^b, Aude Cincotta^c, David J. Batten † d, e, Pauline Depuydt^a, Didier 5 Néraudeau^a, Géraldine Garcia^f, and Xavier Valentin^{f,g}, 6 7 8 ^aUMR CNRS 6118 Géosciences, Université Rennes 1, avenue du Général Leclerc, 35042 Rennes cedex, France 9 ^bDepartment of Earth and Space Sciences, University of Washington, Seattle WA USA 10 ^cSchool of Biological, Earth, and Environmental Sciences, University College Cork, Distillery Fields, North 11 Mall, Cork, Ireland T23 N73K 12 ^dSchool of Earth, Atmospheric and Environmental Sciences, University of Manchester, Oxford Road, 13 Manchester M13 9PL, UK 14 Department of Geography and Earth Sciences, Aberystwyth University, Penglais, Aberystwyth SY23 3DB, 15 Wales, UK 16 PALEVOPRIM, UMR CNRS 7262, Université de Poitiers, 6 rue M. Brunet, 86073 Poitiers cedex, France 17 ^gPalaios Association, 86300 Valdivienne, France 18 19 20 21 * Corresponding author E-mail address: france.polette@univ-rennes1.fr 22 23 24 **Keywords:** Palynology; palaeobotany; Anemiaceae; freshwater; Cretaceous; France 25 **Abstract** 26 27 We describe here the palynological content from the lower Cenomanian plant-rich site of Jaunay-Clan (Vienne, western France), a site that previously yielded exceptional leaf 28 impressions. Altogether, 184 species of palynomorphs have been identified, and two 29 30 palynological intervals were recognized in the sedimentary sequence. The lower interval is characterized by the taxonomical and numerical dominance of spores of Gleicheniaceae, 31 Cyatheales, and Anemiaceae, while the upper interval is characterized by an abrupt increase 32 in the abundance of *Classopollis* and the appearance of dinocysts. This shift in the 33 34 palynological composition, coupled with palaeobotanical observations, is interpreted as reflecting a transition from a calm freshwater environment, with occasional droughts to an 35

environment more open to occasional marine inputs, such as in an inner lagoon.

The association of *Tehamadinium coummia*, *Trichodinium spinosum*, *Tricolpites nemejcii*, *Retitricolporites decorosus*, and *Microreticulatiporites sacalii*, coupled with the absence of Normapolles pollen grains, suggests that the Jaunay-Clan assemblage is early Cenomanian in age, corroborating the previous determination based on lithological and palaeontological proxies. However, the Jaunay-Clan palynoflora is considered to be slightly younger than the numerous earliest Cenomanian assemblages described from Charente-Maritime, owing to their resemblance with the palynological assemblages from the mid-lower Cenomanian palynofloras. The paleoflora and palynoflora from Jaunay-Clan are similar to other assemblages found in the upper Albian of Spain (Teruel Province), and in the Cenomanian of France and Czech Republic (Peruc-Korycany Formation, La Buzinie, Archingeay). The combined Jaunay-Clan palynoflora and palaeoflora is considered to be the most diversified Cenomanian palaeobotanical-palynological assemblage described so far in Western Europe.

1. Introduction

historically essential for our understanding of the rise to dominance of angiosperms (Wing and Boucher, 1998). In Europe, our knowledge of this key interval for angiosperm evolution comes from several Albian-Cenomanian fossil sites with angiosperm-rich palaeofloras and palynofloras, mostly from Czech Republic (Pacltová, 1971; Greguš and Kvaček, 2015; Kvaček and Dilcher, 2000; Kvaček and Friis, 2010; Kvaček et al., 2012, 2016), Spain (Gomez et al., 2009; Sender et al., 2010, 2012), and France (see captions of Fig. 1 for references). In western France, numerous palaeobotanical and palynological investigations have been carried out on Cenomanian deposits since the mid-19th Century, owing to the high abundance of quarries and coastal cliffs. The large majority of the plant macroremains have been recovered from Charente-Maritime and Maine-et-Loire as fossil wood and diverse foliage preserved as impressions or in flints, and the highest diversity of continental palynomorphs has been recorded in Charente-Maritime, Charente and Vendée (Fig. 1, see caption for references). However, very little has been published on localities yielding both plant macroand microremains, along with their potential affinities (Table 1). The rare deposits containing

diversified macrofossil assemblages have so far yielded either a surprisingly poor palynoflora

or none at all, such as the plant-bearing clays from the Hucheloup and the Puy-Puy quarries in

The study of mid-Cretaceous palaeobotanical and palynological assemblages has been

Maine-et-Loire (Pons, 1979; Fleury et al., 2017) and Charente-Maritime respectively 71 (Néraudeau et al., 2005; Peyrot et al., 2005; Table 1). Conversely, deposits that have yielded 72 abundant palynomorphs rarely contain a diversified macroflora, as is the case for the majority 73 of the Cenomanian deposits from Vendée (Azéma and Ters, 1971; Azéma et al., 1972), and 74 75 for Archingeay-Les Nouillers in Charente-Maritime (Moreau et al., 2017; Table 1). The locality of Jaunay-Clan-Ormeau-Saint-Denis (Vienne) is in this regard a notable 76 77 exception. During the construction of the LGV SEA railway line in 2012 and 2014, palaeontological investigations were carried out by the team of X. Valentin in the temporarily 78 79 outcropping lower Cenomanian clay deposits near the village of Jaunay-Clan (Fig. 2, Valentin et al., 2014). They described an assemblage composed of leaf impressions, various bivalves, 80 81 crustacean, ichnofossils, insect body, wing impressions, and theropod feathers (Valentin et al., 82 2014; Nel et al., 2015). The astoundingly well-preserved palaeoflora is composed of four genera of ferns, three genera of gymnosperms, and two genera of angiosperms, namely 83 Ploufolia and Eucalyptolaurus (Valentin et al., 2014), making Jaunay-Clan Ormeau-Saint-84 85 Denis (JCO) one of the most diversified Cenomanian plant-bearing localities of France (Table 1). The Jaunay-clan locality is thus regarded as a true *Lagerstätte*, according to the excellent 86 87 preservation and the diversity of its fossil assemblage. In contrast to the other assemblages of 88 western France, the Jaunay-clan yielded a rich palynoflora in combination to its rich 89 macroflora. The stratigraphic, taxonomic, and palaeoecological details of this assemblage are 90 presented herein, in the hope of achieving a clearer understanding of this unique French 91 Cenomanian palaeoenvironment, and more generally of the Cenomanian vegetation of 92 western France. 93

93

2. Geological setting

96

95

97 The Jaunay-Clan area is situated about 15 km north of Poitiers, in the southwestern part of the
98 Paris Basin, and is crossed from southeast to northwest by the Clain River (Fig. 2).
99 Outcropping deposits are constituted by Callovo-Oxfordian limestones unconformably
100 overlain by lower Cenomanian deposits (Bourgueil et al., 1976). The contact between the
101 Callovo-Oxfordian limestones and the lower Cenomanian deposits is marked by a ferralitic
102 alteration surface developed on a palaeo-karst which has been eroded in places (Valentin et
103 al., 2014). The fossiliferous deposits at Jaunay-Clan consist of 1-5 m thick deposits filling up

104	small (~30 m wide) depressions on the post-Oxfordian surface. At the site of sampling, the
105	JCO locality, (Fig. 3), they specifically consist of, from bottom to top:
106	-about 10 cm of massive reddish clay, with numerous calcareous nodules, ferruginous
107	pisolites and cm-thick sand layers;
108	-30 to 40 cm of clast supported, brecciated limestones and ferriginous pisolites, likely
109	reworked from the alteration surface (Valentin et al., 2014);
110	-about 1.20 m of calcareous mudstones interlaminated with millimetre-scale layers of fine-
111	grained sand and organic-rich mudstone, containing plant remains, worm ichnofossils,
112	invertebrates trackway and wings, a theropod feather, crustaceans and bivalves (Valentin et
113	al., 2014).
114	This sequence progressively grades into non-fossiliferous laminated grey siltstones and coarse
115	ferruginous sand and is capped by Lower Cenomanian glauconitic sandstones that can be
116	found regionally (Joubert, 1980).
117	
118	3. Material and Methods
119	
120	3.1.Extraction method
121	Ten samples (JCO A–JCO D, JCO 5, JCO 6b, JCO 8, JCO 12, JCO 13, JCO 15) were
122	collected by X. Valentin and A. Cincotta from the JCO locality and analyzed for their
123	palynological content (Fig. 3). Samples were processed at the University of Liege following a
124	method consisting of immersion of 25 g of sample in 15% HCl followed by digestion in 30%
125	HF, and sieving through mesh sizes of 12 and 200 μm , washing between each stage until
126	neutral pH.
127	Another sample was sent to DJB by DN in 2014, and was processed at Aberystwyth
128	University for its microfossil (QPR3670) and mesofossil (MFP513) content, following the
129	extraction procedure of Batten (1999) for the microfossils. The extraction of megaspores
130	involved initial soaking of 100 g of rock in warm water on a hot plate followed by immersion
131	of the sample in a solution of Na4P2O7 in order to disaggregate it as much as possible before
132	sieving through a 70 mm mesh to reduce its bulk prior to standard palynological processing
133	using HCl and HF. A few megaspores were recovered, and picked out of the aqueous residues
134	under a stereomicroscope and housed dry in micropalaeontological slides. Some of the
135	specimens recovered were mounted on scanning electron microscope (SEM) stubs to which
136	carbon tabs had been fixed, and sent by DJB to FP for examination under a Phenom table
137	SEM.

Seven samples (JCO D, JCO 8, JCO B, JCO 12, JCO A, JCO 13, JCO 15) were shown to be 138 particularly productive. Others are either barren (JCO C) or very poor in fossil content 139 140 (QPR3670, JCO 5, JCO 6b). The fossil site being no longer exposed, it was not possible to 141 analyze more samples from those levels. 142 143 3.2. Specimen counts 250 specimens were counted and identified in order to compare the relative abundance of the 144 different botanical families or taxa of higher ranks (see Section 4) for samples JCO B, JCO 145 146 12, JCO A, JCO 13, JCO 15; note that all the palynomorphs present on the slides (between 506 and 4300) were counted and observed in order to note the presence of new species, and 147 148 produce rarefaction curves (see Section 4). The two other productive palynological 149 preparations, JCO D and JCO 8, yielded 241 and 163 palynomorphs respectively. Sample 150 JCO 5 yielded 15 specimens, and samples JCO 6b and QPR3670 only yielded the freshwater 151 algae Schizosporis reticulatus. 152 Rarefaction curves are the product of the relation between the cumulative specific diversity and the number of palynomorphs encountered in a sample. They were established in order to 153 154 see whether the diversity of the different palynological assemblages described herein is well represented, and if they could be thoroughly compared to each other. The use of rarefaction 155 156 analyses in Quaternary strata instead of more common diversity indices, such as Shannon's 157 and Simpson's, was extensively discussed by Birks and Line (1992). Rarefaction curves are 158 used to estimate the observed richness of palynomorphs in a sample, and are different from 159 other standard rarefaction analyses used to estimate the potential richness of an incomplete assemblage (Birks and Line, 1992). Their purpose is not to infer an estimate of diversity, but 160 only to observe the actual diversity of the sample; they do not require any mathematical or 161 statistical treatment to be calculated. All the palynological preparations are housed in 162 163 University of Poitiers (CVCU) under collection numbers UP/JCO log 2013 and log 2014. 164 165 4. Results 166 167 A taxonomic list of species encountered in the productive samples of Jaunay-Clan Ormeau-

Saint-Denis is provided in Appendix 1. Authors of species that are listed in Appendix 1 are

168

169

170

not indicated in the text.

- 171 The palynomorphs recovered from the Jaunay-Clan Ormeau-Saint-Denis (JCO) palynoflora
- are generally well preserved, and only a few specimens were too distorted for reliable
- identification. Altogether, 184 species of megaspores, spores, pollen grains, dinocysts and
- algae were recovered from the seven productive samples of JCO, with a specific diversity
- ranging from 34 to 84 species (Appendix 1). The rarefaction curves show that a plateau is
- usually reached between 700 and 1000 specimens when enough specimens are present, as for
- JCO A, JCO B, and JCO 15 (Fig. 4). However, the richest and most diversified assemblage
- JCO 13 reaches a plateau at 3500 specimens, a little more than 60% of the entire specific
- diversity being recovered at 1000 specimens (Fig. 4). The other assemblages (JCO D, JCO 8,
- JCO 12) were not rich enough to reach a plateau, but the slopes of their lines are similar to
- those of JCO A and JCO B, except for JCO D, which is steeper. Thus, the comparative
- specific diversity of those three assemblages has to be considered cautiously (Fig. 5A2).
- Spores are the most diversified group with 103 species of bryophyte (Pl. I.I–I.N), lycophyte
- (Pl. I.O-T; Pl. II.A-II.Q), and filicophyte (Pls. IIR-VH) related forms (Fig. 5A3; see
- Appendix 2 for botanical affinities of palynological genera). Gymnosperm pollen spectrum is
- composed of 33 species (Pls. V.I–V.Q, VI.T), and is taxonomically dominated by bisaccate
- pollen grains related to Pinaceae and Podocarpaceae (Appendix 1; Fig. 5C2). Angiosperms
- 188 (Pls. VI.R, VI.S, VII.A–VII.R) are represented by 31 species of Chloranthaceae,
- ?Chloranthaceae/?Ceratophyllaceae, probable monocots or more basal angiosperms, eudicots,
- and angiosperms of uncertain botanical affinities (Appendix 1; Fig. 5D2). They are
- taxonomically dominated by the eudicots (Appendix 1; Fig. 5D2). Two palynological
- intervals can be inferred from the relative abundance of the different taxa (Fig. 5A1–D1).
- 194 JCO D–JCO 8: spore dominated assemblages

- 195 The oldest assemblages are characterized by the numerical dominance of spores, representing
- more between 60% and 70% of the whole assemblages (Fig. 5A1). They are dominated by
- forms belonging to the Gleicheniaceae (20-25%), ascribed to the genera *Gleicheniidites* (Pl.
- II.T; Pl. III.A–III.C) and *Clavifera* (Pl. II.S), and by spores of the Cyatheales (20%), ascribed
- to the genera Cibotiumspora (Pl. IV.K), Cyathidites (Pl. IV.L), and Deltoidospora
- 200 (Appendices 1, 2). The spores associated with the Anemiaceae represent 5% of the whole
- assemblages, but are the most diversified group, with ten and five species of
- 202 Appendicisporites (Pl.III.K–III.S), Cicatricosisporites (Pl. IV.A–IV.F),
- 203 Costatoperforosporites (Pl. IV.G), and Distaltriangulisporites (Pl. IV.H), including three
- species only recorded in those two assemblages: *Appendicisporites fucosus*, A. cf. A.

- 205 potomacensis, and Distaltriangulisporites perplexus (Appendix 1). Lycophytes also represent
- 206 ca. 5% of the assemblages, mostly represented by species belonging to *Camarozonosporites*
- 207 (Pls. I.O–II.G). The other spore groups are less abundant, less diversified, and are represented
- by species belonging to *Microreticulatisporites* (Filicophyte indet.; Pl. IV.S, IV.T),
- 209 Laevigatosporites (Polypodiales; Pl. IV.M) and Triporoletes (Bryophyta; Pl. I.L–I.N).
- The gymnosperm spectrum is dominated by bisaccate pollen grains ascribed to the
- 211 Pinaceae/Podocarpaceae (Pls. V.J-VI.A), and identified as *Pristinus pollenites*, *Parvisaccites*,
- and *Rugubivesiculites*. Gymnosperm pollen grains are taxonomically well balanced between
- species of Araucariacites (Pl. VI.B), Balmeiopsis (Araucariaceae; Pl. VI.C), Classopollis
- 214 (Cheirolepidiaceae; Pl. VI.G), *Inaperturopollenites* (Cupressaceae-including Taxodiaceae; Pl.
- VI.H), Equisetosporites (Pl. VI.L), Eucommiidites (Gnetophyta; Pl. VI.M, VI.N), Afropollis
- 216 (Pl. VI.K), and *Vitreisporites* (Caytoniales).
- 217 Eight species of angiosperm pollen grains were recovered from the first interval, especially
- from JCO D, two species having only been recovered from JCO 8 (Fig. 5D2; Appendix 1).
- 219 They are composed of one species of *Clavatipollenites* (Chloranthaceae; Pl. VII.A), one
- species of *Pennipollis* and *Transitoripollis* (?Chloranthaceae/?Ceratophyllaceae; Pls. VI.O,
- VI.P, VII.B, VII.C), two species of *Monosulcites* (probable monocots or more basal
- angiosperms; Pl. VI.Q), one species of *Nyssapollenites* and *Retitrescolpites* (eudicots, Pl.
- VII.D, VII.F, VII.G), and one species of *Dichastopollenites* (uncertain botanical affinities; Pl.
- 224 VII.P–VII.R). One species, identified as Nyssapollenites albertensis (Pl. VII.D) was
- recovered from JCO D, but is absent from the younger assemblages. Angiosperm pollen
- grains always represent less than 10% of the whole assemblage (Fig. 5A1). Dinoflagellates
- are absent, and only a few fresh water algae have been recovered (Appendix 1).
- 228 These two assemblages are overall less diverse than the younger ones (Fig. 5A2), but this
- 229 difference cannot be taken into account because their potential maximum diversity has not
- been reached (Fig. 4).

- 232 JCO B–JCO 15: pollen dominated assemblages
- 233 An abrupt change of the general composition of the palynoflora is observed from JCO B
- onward. While still taxonomically dominated by spores, the abundance of gymnosperm pollen
- grains rises significantly, representing between 50% and 70% of the whole assemblages (Fig.
- 5A1, 5A2). A great increase of the abundance of *Classopollis* (Cheirolepidiaceae) is observed,
- representing from less than 10% in the oldest assemblages to 40-50% of the whole
- assemblages from JCO B onward (Fig. 5C1). The pollen grains of Araucariaceae and

- 239 Cupressaceae (including Taxodiaceae) become more diversified, with the appearance of
- 240 Callialasporites dampieri (Pl. VI.D) and Uesuguipollenites callosus (Pl. VI.F) in JCO 13 and
- JCO 15, and Perinopollenites halonatus (Pl. VI.I) and Taxodiaceaepollenites hiatus (Pl. VI.J)
- from JCO B to JCO 15 (Appendix 1; Fig. 5C2). Several species of *Podocarpidites* (Pl. V.Q),
- 243 Cerebropollenites (Pl. VI.E), and Cedripites (Pl. V.M) also appear in this interval, along with
- representatives of the genus *Alisporites*, of uncertain gymnosperm botanical affinities (Pl.
- 245 V.K, V.L).
- Along with the increasing abundance of gymnosperm pollen grains, the spore content
- significantly declines in comparison with the first interval, representing between 25% and
- 248 40% of the assemblages. However, the distribution of the different botanical groups stays
- fairly similar to that of the first interval (Fig. 5B1); only a slight decrease in the abundance of
- 250 Cyatheales (ca. 5%) and Anemiaceae (ca. 2,5%) is noted (Fig. 5B1). Spores are still the most
- 251 diversified group, represented by 20 to 45 species for each assemblage of JCO B–JCO 15
- 252 (Fig. 5A2, 5B2). Several genera appear in this interval, namely *Cingutriletes*, *Stereisporites*
- 253 (Bryophyta; Pl. I.I–I.K), Densoisporites, Foveosporites, Leptolepidites, Lycopodiacidites,
- Wilsonisporites (Lycophyta; Pls. II.I, IV.O, IV.P, II.K, II.L, II.Q), all representatives of
- Osmundaceae (Pl. II.R), Matonisporites (Matoniaceae; Pl. III.G), Ischyosporites
- 256 (Lygodiaceae; Pl. III.H), Crybelosporites (Marsileaceae; Pl. IV.J), Lophotriletes,
- 257 Foveotriletes, Patellasporites, Scopusporis, and Undulatisporites (Filicophytes indet.; Pls.
- 258 II.J, V.C–V.F, III.J, V.G; Appendix 1).
- Only few angiosperm pollen grains (Pl. VI.O–VI.T; Pl. VII.A–VII.R) were encountered,
- almost always representing less than 10% of the whole assemblages, except in the youngest
- assemblage JCO 15, in which 12% of the assemblage consists of angiosperm grains (Fig.
- 262 5A1). The assemblages JCO A and JCO 13 are the most diversified, with 12 and 16 species
- recovered respectively, mostly represented by eudicots for JCO 13 (Fig. 5D2).
- Representatives of the genus *Stellatopollis* (monocots or more basal angiosperms; Pl. VI.R,
- VI.S) were only encountered in this interval. In addition, grains of *Dichastopollenites* (Pl.
- VII.P–VII.R), of uncertain botanical affinity, become more diversified and better represented
- 267 than in the first interval (Ap; Fig. 5D2). The effective abundance of the angiosperms (Fig.
- 268 5D1) shows that ?Chloranthaceae/ ?Ceratophyllaceae content declines while the tricolpate
- 269 forms belonging to the eudicots are progressively better represented. The abundance of the
- 270 monosulcate grains linked to probable monocots or more basal angiosperms (Pl. VI.O–VI.S)
- is variable (Fig. 5D1). A diversification of eudicot content is also visible along the succession,
- with six out of 14 species encountered only in the JCO 13 and JCO 15 assemblages (Table 1).

273	Several species belonging to Phimopollenites (Pl. VII.E), Striatopollis (Pl. VII.J, VII.I),
274	Retitrescolpites (Pl. VII.F), Retitricolporites (Pl. VII.H), Tricolpites (Pl. VII.L-VII.O), and
275	Rousea (Pl. 7G) were only encountered in these two assemblages (Appendix 1).
276	Parallel to the abrupt increase in the abundance of Classopollis, this interval is also
277	characterized by the appearance of dinocysts (Pl. I.A-I.H), absent in the first interval. Their
278	relative abundance is very low, representing between 1% and 2% of the whole assemblages.
279	They are mostly represented by Surculosphaeridium longifurcatum (Pl. I.E), but nine species
280	were recorded altogether, with a peak of diversity in the JCO 13 assemblage which yielded
281	five species (Appendix 1). Occasional freshwater algae have also been observed, mostly
282	belonging to Schizosporis (Pl. VII.S, VII.T). They are more diversified in the JCO B–JCO A
283	assemblages than in the youngest assemblages.
284	
285	A small assemblage of megaspores was recovered from preparation MFP513, including
286	Minerisporites sp. (Pl. VIII.A), Minerisporites cf. sp. 1 sensu Batten in Batten et al. (2010)
287	(Pl. VIII.B), Paxillitriletes sp. (Pl. VIII.C), and Molaspora cf. lobata (Pl. VIII.D). A specimen
288	attributed to Arcellites reticulatus (Pl. IV.I) has been found amongst the miospore
289	preparations.
290	
291	
292	
293	
294	
295	5. Discussion
296	
297	5.1. Biostratigraphic implications
298	
299	The sedimentary sequence of Jaunay-Clan is part of a formation that has been dated to the
300	lower Cenomanian (Louail et al., 1978; Alvarez, 1980; Joubert, 1980; Valentin et al., 2014),
301	notably based on the presence of Acompsoceras essendiense in an hardground layer overlying
302	the glauconious sandstones, indicative of uppermost lower Cenomanian or lowermost middle
303	Cenomanian in Normandy and Sarthe (Louail et al., 1978). However, the Jaunay-Clan
304	locality, located below these glauconious sandstones, has never been properly dated and could
305	be older; moreover, no this upper Cenomanian biostratigraphic age has never been tested in
306	the light of dinoflagellate and palynomorph assemblages.

307	Most of the dinoflagellates recovered from the the JCO locality are relatively long-ranging
308	species, thus not biostratigraphically informative. For example, Spiniferites ramosus is often
309	the dominant form in Early Cretaceous assemblages, ranging from the early Valanginian to at
310	least the Campanian. Surculosphaeridium longifurcatum, which is the dominant form in the
311	JCO assemblage, ranges from the Early Cretaceous to the Santonian (Costa and Davey, 1992),
312	and Achomosphaera ramulifera, while mostly encountered from Cenomanian onward, has
313	been recorded several times in Aptian-Albian deposits of the Paris Basin (Davey and Verdier,
314	1971; Fauconnier, 1975). However, the presence of Tehamadinium coummia and
315	Trichodinium spinosum agrees with an age of deposition no younger than early Cenomanian.
316	They both are usually encountered in Lower Cretaceous deposits, mostly Albian, but the
317	presence of one or the other has been noted in lower Cenomanian deposits of Charente-
318	Maritime (Peyrot et al., 2019) and Alberta (Bloch et al., 1999).
319	The continental palynomorphs include Tricolpites nemejcii, which is a fairly common form in
320	the JCO palynoflora, and is considered to appear during the early Cenomanian (Doyle and
321	Robbins, 1977; Hochuli et al., 2006). Less abundant tricolpate forms include <i>Nyssapollenites</i>
322	albertensis, which is not known until the uppermost Albian (Singh, 1971), and
323	Retitricolporites decorosus, which has only been recorded in Cenomanian strata of North
324	America (Singh, 1983; Lupia, 1999). Microreticulatiporites sacalii has been suggested as a
325	stratigraphic marker of the upper Albian-Cenomanian in northern America and Europe (Ravn,
326	1986), but Ludvingson et al. (2010) indicate that this species seems to be restricted to
327	Cenomanian strata of Nebraska. In France, this species has been almost exclusively
328	encountered in Cenomanian deposits (Deák and Combaz, 1967; Azéma and Ters, 1971;
329	Médus and Triat, 1969; Peyrot et al., 2005, 2019), but has also been encountered in deposits
330	considered as latest Albian in Charente-Maritime (Dejax and Masure, 2005). Elsewhere, this
331	species is also very common in Cenomanian deposits but has been recorded in upper Albian
332	deposits in Hungary and Wyoming (Juhász, 1975; Ravn, 1995). The common presence of M.
333	sacalii and M. urkuticus at Jaunay-Clan would rather suggest an early Cenomanian rather than
334	an upper Albian age. The absence of Normapolles is worth being noted, as this group does not
335	appear before the mid-Cenomanian in France (Azéma et al., 1972).
336	Thus, the presence of Tehamadinium coummia, Trichodinium spinosum, Tricolpites nemejcii,
337	Retitricolporites decorosus, and common Microreticulatiporites sacalii, coupled with the
338	absence of Normapolles pollen grains suggests that the Jaunay-Clan assemblage is no older
339	nor younger than lower Cenomanian, corroborating the previous age determination of the
340	deposits. In addition, this assemblage is more similar to the assemblages recovered from the

B1-B2 lithological subunits of Charente-Maritime and Charente than the slightly oldest ones 341 342 recovered from the A1-A2 lithological subunits (see Section 5.4. for further explanation). It 343 could be possible that the Jaunay-Clan strata were deposited simultaneously with the clay 344 levels of the subunits B1 or B2 (mid-lower Cenomanian) described in Charente-Maritime (for further details concerning the Cenomanian lithological units, see Moreau, 1993a-b, and 345 346 Néraudeau et al., 1997). 347 348 349 5.2. Palaeoenvironmental reconstruction 350 The first palynological interval (JCO D to JCO 8) described here-above is characterized by 351 352 the numerical and taxonomical dominance of fern spores. The majority of extant ferns 353 flourishes in wet conditions, and are generally used as indicators of humid settings. The high 354 spore content likely represents the local vegetation: being generally heavier than pollen 355 grains, spores tend to be dispersed less widely, commonly being deposited close to their producers (Ferguson, 1995). This is supported by the several well-preserved fern 356 357 macroremains recovered in the lower part of the succession (Valentin et al., 2014; Fig. 3). 358 Other plant remains, such as the Nympheales-related *Ploufolia*, were only recovered from 359 clay layers situated below the conglomerate layer rich in limestone breccias and reworked pisolites, corresponding to the first palynological interval (Valentin et al., 2014). The 360 361 outstanding preservation of these freshwater taxa suggests a calm depositional environment, 362 which can be associated with a lacustrine-type environment (Sender et al., 2010). The presence of the megaspore Arcellites, ascribed to the Marsileaceae, supports the hypothesis of 363 364 a calm freshwater environment, modern Marsileaceae being water ferns, growing in seasonally wet or aquatic habitats (Zavialova and Batten, 2018; Appendix 2). 365 Dominant fern spores belong to Cyatheales, Gleicheniaceae and Anemiaceae families. 366 Modern Cyatheales are concentrated at the tropics, but can occupy varied habitats (Kramer in 367 368 Kramer and Green, 1990; Appendix 2). Their high abundance at Jaunay-Clan agrees with a globally warm mid-Cretaceous climate (Kujau et al., 2013). The dominance of *Gleicheniidites* 369 is fairly common in Lower and mid-Cretaceous continental deposits of Western Europe, and 370 371 has already been noted several times in France (Herngreen, 1971; Peyrot et al., 2005, 2019). Modern Gleicheniaceae are considered as opportunistic, pioneering tropical to subtropical 372 plants, adapted to long droughts, growing in unstable habitats including dry forests and 373 374 wetlands that occasionally dry out (Coiffard et al., 2007; Mehltreter et al., 2012; Kujau et al.,

375 2013; Appendix 2). Representatives of the Anemiceae usually develop under warm and humid 376 environments, and their Mesozoic relatives may have grown along riverbanks, or as understorey in forests (Dettmann and Clifford, 1991; Van Konijnenburg-Van Cittert, 2002). 377 378 However, some species of Anemiceae are adapted to more arid conditions, such as found in 379 heathlands, and may tolerate partial desiccation (Proctor and Tuba, 2002; Schrank, 2010; 380 Appendix 2). 381 Owing to their high dispersal potential, the relatively high content of bisaccate pollen grains is not necessarily informative regarding the local depositional environment, but they can provide 382 383 valuable information about general palaeoenvironmental settings. Bisaccate pollen grains 384 from the first interval are mostly represented by Podocarpaceae, Pinaceae being absent. 385 Modern Podocarpaceae usually grow on mountain areas of tropical to subtropical regions, 386 with a preference for humid settings (Schrank, 2010; Kujau et al., 2013; Appendix 2). The 387 presence of *Vitreisporites*, recovered from the JCO B assemblage, corroborates the prevalence 388 of humid conditions, as inferred by Abbink et al. (2004), who suggested that this member of the Caytoniales group may have grown on the transition between floodplain 389 390 and backswamp peats under warm conditions (Appendix 2). 391 The palaeocology of the mid-Cretaceous angiosperms from Western Europe has been 392 extensively discussed by Peyrot et al. (2019). Based on the wide range of possible habitats of 393 Cretaceous representatives of Lauraceae (e.g. Ecalyptaulorus depreii, abundantly found at 394 Jaunay-Clan) and Chloranthaceae (e.g. Clavatipollenites), they conclude that Cenomanian 395 angiospermous assemblages could have developed within several types of plant communities, 396 including aquatic, frequently disturbed and more stable hygrophilous and xerophilous 397 associations. Thus, the macropalaeontological and palynological information covering the lower 398 399 palynological interval of the Jaunay-Clan succession suggest that the depositional settings 400 were likely to have occurred in a calm freshwater environment, potentially submitted to 401 occasional droughts, such as a floodplain or a pond, where abundant ferns and a few aquatic 402 and terrestrial angiosperms could have grown along the banks under warm and relatively 403 humid general conditions. 404 405 The upper palynological interval (JCO B to JCO 15) is largely dominated by gymnosperm pollen grains. The composition of the assemblages indicates an abrupt palaeoenvironmental 406 407 change, highlighted by the marked increase of grains belonging to Classopollis, along with 408 the appearance of dinocysts. Classopollis were produced by the extinct members of the

409	Cheirolepidiaceae family. Members of the Cheirolepidiaceae can develop in a wide range of
410	habitats, but are mostly associated with arid low-lying water margins environments under
411	subtropical or tropical climate (Alvin, 1982; Schrank, 2010; Appendix 2). Numerous
412	cheirolepidaceous macroremains display xeromorphic adaptations which have been
413	interpreted to reflect dry and/or saline environments (Pons et al., 1980; Mendes et al., 2010).
414	This sudden increase is associated with the appearance and progressive increase of dinocysts
415	from JCO B onward, which would suggest an opening to very occasional marine inputs, the
416	dinocysts only representing less than 2% of the assemblages. The macrofossils recovered
417	from the Jaunay-Clan succession show a similar trend, with only well-preserved angiosperm
418	leaves and fern fronds at the base of the succession, and the progressive appearance of more
419	brackish organisms such as the bivalve Brachidontes sp., and various worm traces from JCO
420	8 onward (Valentin et al., 2014; Fig. 3).
421	The recovery of a few specimens of <i>Densoisporites</i> in the youngest assemblages, along with
422	the slight increase of the abundance and diversity of Alisporites grains could infer the
423	existence of a distant tidally-influenced habitat (Abbink et al., 2004; Appendices 1, 2).
424	However, too few grains were encountered to consider this observation as a strong
425	palaeoenvironmental argument. The appearance of several species of inaperturate pollen
426	grains, including Taxodiaceaepollenites hiatus, Perinopollenites halonatus and
427	araucariaceous related forms (Appendix 1) suggests the existence of conifer forests linked to
428	wet lowlands, such as in low salinity back-swamp environments, based on the ecological
429	requirement of some modern Cupressaceae (Schrank, 2010; Peyrot et al., 2019; Appendix 2).
430	Moreover, the recurring presence of bryophytic species of Stereisporites and Cingutriletes
431	from JCO B to JCO 15 suggests the possible existence of low-oxygenation related
432	environments, such as in swamps or peat bogs (Kujau et al., 2013; Appendices 1, 2). Thus, the
433	palaeontological and palynological composition corresponding to the second palynological
434	interval suggests progressive establishment of inner lagoonal-type or backswamp
435	environment, becoming increasingly open to very occasional marine inputs, and characterized
436	by a more xeric vegetation dominated by plants producing pollen grains attributed to the
437	Cheirolepidiaceae and Cupressaceae families (including Taxodiaceae), associated with a
438	similar fern and angiosperm community as described for the first palynological interval. This
439	type of environment, periodically flooded by marine or brackish waters, is known to be
440	colonized by mangrove vegetation in tropical and subtropical latitudes (Peyrot et al., 2019).
441	Batten (1974) and Gomez et al. (2008) already suggested that Cenomanian vegetation from

Western Europe and notably Charentes (western France) could be related to mangroves or 442 443 salt-marsh environments, which could also be the case of the Jaunay-Clan vegetation. 444 445 446 5.3. Botanical relationships between macro- and microfossils 447 448 Authors of species that are listed in Appendix 1 are not indicated in the text. 449 450 451 Abundant fern fronds have been recovered from the Jaunay-Clan clay deposits, and have been 452 identified as Ruffordia goeppertii (Dunker) Seward, Cladophlebis sp., Sphenopteris sp., and 453 Osmundophyllum sp. (Valentin et al., 2014; Table 1). 454 The dispersed spores produced by Ruffordia geoppertii have been previously documented with details (Hughes and Moody-Stuart, 1966; Deng, 1998). They belong to the anemiaceous 455 456 genus Cicatricosisporites, and several species have been described as associated dispersed spores, namely Cicatricosisporites goeppertii (Seward) Groot et Penny, Cicatricosisporites 457 458 aralica (Bolchovitina) Brenner, and Cicatricosisporites australiensis (Cookson) Potonié. 459 Because the specific epithet applied to C. goepperti and C. aralica also refers to a form genus of foliage, those species cannot be considered as valid; C. australiensis is thus considered as 460 the effective name of the taxon (Ames and Spackman, 1981; Deng, 1998). No form identified 461 462 as C. australiensis has been recovered from the Jaunay-Clan samples, but fairly similar palynomorphs to the holotypes of C. goeppertii and C. aralica have been encountered, and 463 identified as Cicatricosisporites hughesii (Pl. IV.C). Specific differences of anemiaceous 464 Cretaceous dispersed spores are often based on slight morphological variations, and do not 465 take into account a large spectrum of possible intraspecific variability, resulting in numerous 466 467 overlapping diagnoses. It is then possible that the spores identified as C. hughesii could belong to the same biological species as those identified as *C. australiensis*. 468 469 Reproductive structures of a Cretaceous fern recovered from Canada, and identified as 470 Cladophlebis dunkeri (Schimper) Seward have been observed by Radforth and Woods (1950). They described associated cicatricose trilete spores, which Balme (1995) treated as 471 472 Cicatricosisporites ludbrookii. Although more typical of older assemblages, this species has been recorded herein in the JCO 13 assemblage (Table 1; Pl. IV.D), and could well have been 473 produced by similar forms as the foliage identified as *Cladophlebis* sp. However, Valentin et 474 475 al. (2014) specify that this specimen of *Cladophlebis* sp. belongs to the family Osmundaceae.

- 476 The potential corresponding dispersed spores could then belong to the only osmundaceous
- species recorded, *Todisporites major* (Pl. II.R), which could be the case for *Osmundophyllum*
- 478 sp.
- 479 It is quite difficult to discuss the nature of the spores produced by the specimen identified as
- 480 Sphenopteris sp., because of the wide use of this morphogenus for various foliage types from
- both Palaeozoic and Mesozoic assemblages. Spores as varied as *Deltoidospora*,
- 482 Cicatricosisporites, Apiculatasporites, and Leiotriletes have been identified as dispersed
- 483 spores of foliage of *Sphenopteris* (Balme, 1995).
- 484 Greguš and Kvaček (2015) described pseudodichotomous leaf fronds which they linked to
- 485 Gleicheniaceae species and called *Gleicheniaceaephyllum kurrianum*. No spores were
- recorded *in situ*, but one can infer that *Gleicheniiidites* producers may have resembled this
- form, and based on the great abundance of *Gleicheniidites*, similar specimens could well be
- found in the Jaunay-Clan area in due course.
- The gymnosperm foliage genera have been identified as *Brachyphyllum*, *Dammarophyllum*,
- and *Pagiophyllum*. Numerous reproductive parts associated with *Brachyphyllum* have been
- found with *in situ* pollen grains. They were attributed to the araucariaceous genera
- 492 Araucariacites (Balme, 1995), which is fairly abundant at Jaunay-Clan, and Callialasporites,
- 493 which has only been found as a single specimen. Those two genera could actually belong to
- 494 the same biological species, as noted by Van Konijnenburg-van Cittert (1971), who found
- both fossil-genera within pollen sacs attributed to a Jurassic species of *Brachyphyllum*.
- 496 The morphogenus *Pagiophyllum* is often considered to belong to the family
- 497 Cheirolepidiaceae. Several species of the fertile organ *Classostrobus* have been found with
- both leafy shoots of *Pagiophyllum* and associated pollen grains, always belonging to
- 499 Classopollis (Thévenard, 1993; Balme, 1995), which is the dominant form at Jaunay-Clan. It
- is interesting to note that the common Cenomanian cheirolepidiaceous foliage species
- 501 Frenelopsis alata (Feistmantel) Knobloch, which has been found in Cenomanian deposits
- from Maine-et-Loire associated with *in situ Classopollis* pollen grains (Pons, 1979), has not
- been recorded from the Jaunay-Clan deposits. This is probably because this form is associated
- with fairly rigorous xeric conditions due to the immediate proximity of the coast line (Pons et
- al., 1980), while the Jaunay-Clan assemblage was probably formed in a more proximal
- environment. The great abundance of *Classopollis* could then be explained by the presence of
- 507 Pagiophyllum. The morphogenus Dammarophyllum sp. has been linked to either the
- Araucariaceae or Podocarpaceae (Kvaček, 2003), but no fertile organs or pollen grain have
- been found in connection with the leafy stems so far.

Valentin et al. (2014) recorded two species of angiosperm foliage. Eucalyptolaurus depreii 510 Coiffard et al. is considered to belong to the Lauraceae family, but no pollen grains have been 511 associated with this species (Coiffard et al., 2009). Pollen produced by modern Lauraceae can 512 be of four morphological types: A. spheroidal, apolar, spinulose; B. oblate-peroblate, isopolar, 513 514 slightly to strongly verrucate; C. spheroidal, apolar, strongly verructae/spinuloid; D. spheroidal, para-isopolar, striate (Van der Merwe et al., 1990). No pollen grains meeting those 515 516 criteria have been recognized in the Jaunay-Clan palynoflora. The resulting lack of pollen evidence for Lauraceae in Late Cretaceous and Cenozoic floras that are rich in lauraceous 517 leaves has been long recognized by paleobotanists, and might be related to the preferential 518 519 degradation of the associated pollen grains (Peyrot et al., 2019). 520 Finally, *Ploufolia* sp. is believed to be an aquatic angiosperm belonging to the Nymphaeales, 521 which genus has been first described in upper Albian deposits of Spain (Sender et al., 2010). 522 No pollen grain has been associated with this species, and fossil pollen grains of Nymphaeales 523 are very scarce. Modern Nympheaceae are associated with zonasulculate pollen grains 524 characterized by their echinate, baculate, or gemmate ornamentation (Jones and Clarke, 1981), but no pollen grains meeting those criteria have been recognized in the Jaunay-Clan 525 526 palynoflora. It has to be noted that the association of *Ploufolia* with Nympheales is uncertain, 527 since it is much smaller than leaves of modern Nymphaeaceae and lacks fine venation that might support this (Doyle, comm. pers.). Ploufolia could well belong to another basal 528 angiosperm group which has yet to be determined, and associated pollen grains could in fact 529 530 be present in the Jaunay-Clan association. 531 532 5.4. Comparisons with Cenomanian assemblages from France and neighboring areas 533 534 535 The taxonomic composition of the JCO palynoflora has been compared to 12 other Cenomanian palynological assemblages recovered from lowest Cenomanian (lithological 536 537 subunits A1-A2), mid-lower Cenomanian (lithological subunits B1-B2), and middle 538 Cenomanian strata of western France (Table 2; Appendix 3; see Fig. 1 for location of the studied sites and references). The JCO assemblage is most similar to the assemblages 539 recovered from the mid-lower Cenomanian lithological subunits B1-B2 from Charente-540 Maritime and Charente, displaying the highest similarity index (Table 2). While less 541 diversified than the oldest and youngest assemblages, the four palynofloras considered herein 542 543 share between 45% and 62% of common species with the JCO assemblage. However, the

associated macroremains recovered from Fouras and Aix Island are far less diversified than 544 545 the Jaunay-Clan paleoflora, gathering only a few specimens identified as *Frenelopsis alata*, 546 Glenrosa sp., Brachyphyllum sp., and several wood fragments (Gomez et al., 2004; 547 Néraudeau et al., 2009; Table 1). No angiosperm remains were identified. 548 The JCO assemblage is also very similar to the Archingeay Les-Nouillers and Cadeuil 549 assemblages, which were recovered from the lower Cenomanian A2 subunit of Charente-550 Maritime (Peyrot et al., 2019). They share between 40 and 50 common species, which are 551 well balanced between the miospores, gymnosperm pollen grains, and angiosperm pollen 552 grains (Appendix 3; Table 2). Their high similarity index could however be related to the 553 great diversity of palynomorphs identified at these two sites, which have been abundantly 554 sampled in comparison to the other Cenomanian outcrops from Charente-Maritime and 555 Charente (Peyrot et al., 2019). The Archingeay-Les Nouillers palynoflora is associated with a 556 fairly rich macroflora, including various siliceous gymnosperm remains and leaves of 557 Eucalyptolaurus depreii (Néraudeau et al., 2002; Dejax and Masure, 2005; Gomez et al., 558 2008; Coiffard et al., 2009; Moreau et al., 2014, 2017; Table 1). Most of the macroflora is preserved in flints, but a few specimens of fossil wood and angiosperm leaves have been 559 560 found as impressions/compressions. They are less diverse and well-preserved than the Jaunay-561 Clan paleoflora, mostly including portions of *Frenelopsis* cuticles and wood remains (Moreau et al., 2017). Another exceptional lower Cenomanian angiosperm leaf-bearing site has been 562 563 discovered in the strata ascribed to the lithological subunit A2, at Puy-Puy (Charente-564 Maritime; Fig. 1; Le Diouron, 2005, unpublished; Table 1). However, while the underlying 565 layers have yielded numerous spores and pollen grains, the plant-bearing clay levels were proven to be barren of any palynomorphs (Peyrot et al., 2005; pers. obs.). 566 567 The JCO palynological assemblage shares the least similarities with the middle Cenomanian 568 569 palynofloras from Vendée, Mayenne, and Maine-et-Loire, presenting a similarity index of only 0.14 (Fig. 1; Table 2). However, they share the highest number of exclusive common 570 571 species, mostly represented by species of *Camarozonosporites* recovered from both Jaunay-572 Clan and La Garnache (Appendix 3). Also, specimens attributed to *Molaspora lobata* and 573 similar forms were only recovered from Ecouflant quarries and Jaunay-Clan (Pl. VIII.D), 574 while absent from lower Cenomanian mesofossil assemblages of Charente-Maritime (Fig. 1; Batten et al., 2010). On other aspects, these assemblages are quite different from the JCO 575 assemblage, mainly because of the increasing diversity of angiosperm pollen grains, 576 577 especially Normapolles (Juignet and Médus, 1971; Azéma and Ters, 1971; Azéma et al.,

1972; Néraudeau et al., 2017; Appendix 3). The composition of the Hucheloup palynoflora 578 differs greatly from the JCO assemblage (Table 2), but a similar paleoflora has been 579 recovered from the associated strata. It is composed of several taxa of plant preserved in 580 581 impressions/compressions, ascribed to filicophytes, gymnosperms and angiosperms (Fleury et 582 al., 2017; Table 1). While differing by the dominance of *Frenelospsis alata*, which is absent 583 from JCO, and the poorer state of preservation of the macroremains, the Hucheloup paleoflora 584 is the most similar plant assemblage to JCO recovered from France so far. 585 586 Elsewhere in Europe, numerous mid-Cretaceous outcrops have yielded abundant and 587 diversified angiosperm-rich plant assemblages (see Coiffard et al., 2006 for overview), but 588 only a few studies have acknowledged their associated palynoflora. The Peruc-Korycany 589 Formation (Bohemian massifs, Czech Republic) yielded numerous plant remains (Kvaček and 590 Dilcher, 2000), some of which have already been compared to the JCO paleoflora (Valentin et al., 2014). Numerous associated angiosperm pollen grains have also been described, including 591 592 several forms recovered from the JCO assemblage, such as *Tricolpites nemejcii* and *T*. 593 vulgaris (Pactlová, 1971, 1977, 1978). However, the overall palynological assemblage differs 594 by the high abundance of Normapolles prollen grains, the Peruc-Korycany Formation being 595 considered as middle Cenomanian (Pactlová, 1978). 596 No Cenomanian macro- and microflora has been described from Spain and Portugal, but both 597 the palaeobotanical and palynological assemblages from Jaunay-Clan present numerous 598 similarities with the uppermost Albian Spanish flora recovered from Teruel Province. They 599 both yielded very well-preserved angiosperm macro and micro-remains, including *Ploufolia* 600 (Sender et al., 2012). The Teruel Province palynoflora is however less diversified, and lacks typical Cenomanian stratigraphic markers, such as Tricolpites nemejcii and Retitricolporites 601 602 decorosus (Sender et al., 2012). The same comment applies for the latest Albian palynoflora 603 from the Maestrazgo Basin (Spain), which is in every other way very similar to the JCO 604 palynoflora (Villanueva-Amadoz et al., 2011). The presence of leaves macroremains was 605 noted by Villanueva-Amadoz et al. (2011), but their taxonomical content has yet to be 606 described. Numerous other studies on well-preserved Spanish Cretaceous plant macroremains have been published, but most of them deal with Early Cretaceous assemblages (Alvarez-607 608 Ramis et al., 1981; Gomez et al., 1999, 2000, 2001, 2002a). Their associated palynological 609 content has sometimes been independently described (Peyrot et al., 2007; Barrón et al., 2015). 610 Finally, several middle to upper Cenomanian palaeofloras have been described from Veneto 611 and Campania regions (Italy; Gomez et al., 2002b; Bartiromo et al., 2019), but these are

mostly composed of Frenelopsis remains, and no associate palynoflora was presented. The 612 613 association of the Jaunay-Clan continental palynoflora and palaeoflora is thus considered to 614 be the most diversified Cenomanian combined palaeobotanical and palynological assemblage 615 described from Western Europe so far. 616 617 618 **Conclusion** 619 620 621 The Jaunay-Clan botanical assemblage is exceptional as it gathers both a rich and diverse 622 macro- and palynoflora, allowing us to sketch a more complete picture of the French 623 Cenomanian vegetation than previously known. The seven productive palynological 624 assemblages show slight environmental changes, grading from a calm freshwater environment to an environment more open to occasional marine inputs, in a backswamp or an inner lagoon. 625 626 These changes mark the beginning of the Cenomanian-Turonian transgression, progressively flooding emerged areas in a southwestern-northeastern direction (Moreau, 1993a-b, 1996). 627 628 This hypothesis corroborates a slightly younger age for the Jaunay-Clan assemblage than the age of the assemblages recovered from the lower Cenomanian of Charente-Maritime and 629 Charente, except for the localities of Fouras and La Buzinie (Peyrot et al., 2019). Other mid-630 631 Cretaceous assemblages from Europe yielded either rich macroflora or relatively rich 632 palynoflora, but at the exception of Bohemian assemblages, both types of fossils are rarely as well-preserved and/or diversified, making the association of the Jaunay-Clan continental 633 palynoflora and palaeoflora the most diversified Cenomanian assemblage with both 634 palaeobotanical & palynological data described so far in Western Europe. 635 636 637 638 639 Acknowledgements 640 The field work was conducted under an agreement for paleontological researches signed between Lisea and Cosea (VINCI group) and the PALAIOS society. Financial support was 641 provided in part by the Lisea foundation, the Vienne department, the municipality 642 communities of the Pays Chauvinois and the Valdivienne municipality. We are grateful to 643 J.A. Doyle and the second anonymous referee for their thorough reviews, and helpful 644 645 comments on the manuscript.

646	
647	
648	References
649	References only mentioned in Appendix 2 are also listed hereafter.
650	
651	Abbink, O.A., Van Konijnenburg-Van Cittert, J.H.A., Visscher, H., 2004. A sporomorph
652	ecogroup model for the Northwest European Jurassic-Lower Cretaceous : concept and
653	framework. Netherlands Journal of Geosciences 83, 17–38.
654	Alvarez, P., 1980. L'Oxfordien, le Cénomanien et le Turonien au NW de Poitiers (Vienne).
655	Stratigraphie, sédimentologie, cartographie et hydrogéologie. Thèse Université de
656	Poitiers, Poitiers, 127 pp. [unpublished]
657	Alvárez-Ramis, C., Biondi, E., Desplats, D., Hughes, N. F., Koeniguer, J. C., Pons, D., Rioult,
658	M., 1981. Les végétaux (macrofossiles) du Crétacé moyen de l'Europe occidentale et
659	du Sahara. Végétations et paléoclimats. Cretaceous Research 2, 339-359.
660	Alvin, K.L., 1982. Cheirolepidiaceae: Biology, structure and paleoecology. Review of
661	Palaeobotany and Palynology 37, 71–98.
662	Ames, H.T., Spackman, W., 1981. Catalog of fossil spores and pollen. Volume 42. Cretaceous
663	Spores and Pollen from the USA and the USSR. University Park, Pennsylvania, 231
664	pp.
665	Azéma, C., 1979. Le pollen du genre Classopollis dans la carrière du Brouillard (Anjou,
666	France). In: Comptes Rendus du 104 e Congrès national des Sociétés savantes,
667	Bordeaux 1979, Section Sciences.
668	Azéma, C., Ters, M., 1971. Étude palynologique préliminaire du gisement cénomanien de la
669	Bironnière, Vendée (France). Review of Palaeobotany and Palynology 11, 267-282.
670	Azéma, C., Durand, S., Médus, J., 1972. Des miospores du Cénomanien moyen.
671	Paléobiologie Continentale 3, 1–54.
672	Azéma, C., Fauconnier, D., Viaud, J.M., 1981. Microfossils from the Upper Cretaceous of
673	Vendée (France). Review of Palaeobotany and Palynology 35, 237–281.
674	Azéma, C., Fauconnier, D., Neumann, M., 1990. Apport de données palynologiques à l'étude
675	du Cénomanien de part et d'autre du seuil du Poitou (France). Revue de
676	Micropaléontologie 33, 3–23.
677	Balme, B. E., 1995. Fossil in situ spores and pollen grains: an annotated catalogue. Review of
678	Palaeobotany and Palynology 87, 81–323.

- Barrón, E., Peyrot, D., Rodríguez-López, J.P., Meléndez, N., López del Valle, R., Najarro,
- M., Rosales, I., Comas-Rengifo, M.J., 2015. Palynology of Aptian and upper Albian
- (Lower Cretaceous) amber-bearing outcrops of the southern margin of the Basque-
- Cantabrian basin (northern Spain). Cretaceous Research 52, 292–312.
- Bartiromo, A., Graziano, R., Raspini, A., Bravi, S., 2019. A new terrestrial plant-rich Fossil-
- Lagerstätte from the middle Cenomanian (Late Cretaceous) of the Apennine
- Carbonate Platform (Magliano Vetere, southern Italy): Depositional and
- palaeoenvironmental settings. Sedimentary Geology 388, 37–65.
- Batten, D.J., 1974. Wealden palaeoecology from the distribution of plant fossils. Proceedings
- of the Geologists' Association 85, 433–457.
- Batten, D.J., 1999. Extraction techniques: small palynomorphs. In: Jones, T.P., Rowe, N.P.
- 690 (Eds.), Fossil plants and spores: modern techniques. The Geological Society, London,
- 691 pp. 15–19.
- Batten, D.J., Dutta, R.J., 1997. Ultrastructure of exine of gymnospermous pollen grains from
- Jurassic and basal Cretaceous deposits in Northwest Europe and implications for
- botanical relationships. Review of Palaeobotany and Palynology 99, 25–54.
- Batten, D.J., Colin, J-P., Néraudeau, D., 2010. Megaspores from mid Cretaceous deposits in
- western France and their biostratigraphic and palaeoenvironmental significance.
- Review of Palaeobotany and Palynology 161, 151–167.
- 698 Berthelin, M., Pons, D., 1999. Signification des caractères partagés entre Bennetitales et
- 699 Cycadales. Implications de la découverte d'une Cycadale nouvelle du Cénomanien de
- 700 l'Anjou (France). Annales de Paléontologie 85, 227–239.
- Birks, H.J.B., Line, J.M., 1992. The use of rarefaction analysis for estimating palynological
- richness from Quaternary pollen-analytical data. The Holocene 2, 1–10.
- Bloch, J.D., Schroder-Adams, C.J., Leckie, D.A., Craig, J., McIntyre, D.J., 1999.
- Sedimentology, micropaleontology, geochemistry and hydrocarbon potential of shale
- from the Cretaceous Lower Colorado Group in Western Canada. Geological Survey of
- 706 Canada, Bulletin 531, 1–185.
- Boura, A., Saulnier, G., De Franceschi, D., Gomez, B., Daviero-Gomez, V., Pons, D., Garcia,
- G., Robin, N., Boiteau, J-M., Valentin, X., 2019. An early record of a vesselless
- angiosperm from the Cenomanian of France. IAWA Journal, 2–21.
- Boureau, E., Veillet-Bartoszewska, M., 1955. Etude paléoxylologique des couches
- mésozoïques de France : sur un *Protopodocarpoxylon feugueuri* n. sp., du
- Cénomanien angevin. Bulletin du Muséum National d'Histoire Naturelle 27, 105–115.

- Bourgueil, B., Cariou, E., Moreau, P., Ducloux, J., Teissier, J-L., 1976. Notice de la carte
- géologique de la France à 1/50 000. Vouneuil-sur-Vienne. Carte 567, BRGM, Orléans
- 715 [24 p].
- Coiffard, C., Gomez, B., Kvaček, J., Thévenard, F. 2006. Early angiosperm ecology: evidence
- from the Albian-Cenomanian of Europe. Annals of Botany 98, 495–502.
- 718 Coiffard, C., Gomez, B., Thevenard, F., 2007. Early Cretaceous angiosperm invasion of
- Western Europe and major environmental changes. Annals of Botany 100, 545–553.
- Coiffard, C., Gomez, B., Thiébaut, M., Kvaček, J., Thévenard, F., Néraudeau, D., 2009.
- 721 Intramarginal veined Lauraceae leaves from the Albien-Cenomanian of Charente-
- Maritime (Western France). Palaeontology 52, 323–336.
- Costa, L.I., Davey, R.J., 1992. Dinoflagellate cysts of the Cretaceous System. In: Powel, A.J.
- 724 (Ed.), A stratigraphic index of dinoflagellate cysts. Chapman and Hall, London, pp.
- 725 99–131.
- Couper, R.A., 1958. British Mesozoic Microspores and Pollen grains: a Systematic and
- 727 Stratigraphic Study. Palaeontographica Abteilung B 103, 75–179, 17 pls.
- 728 Crié, L., 1890. Recherches sur les végétaux fossiles de l'île d'Aix (Charente-inférieure).
- Annales de la Société des Sciences Naturelles de Charente-inférieure (La Rochelle)
- 730 26, 231–237.
- Davey, F.J., Verdier, J.P., 1971. An investigation of microplankton assemblages from the
- Albian of the Paris Basin. Verhandelingen der Koninklijke Nederlandse Akademie van
- Wetenschappen, Afdeeling Natuurkunde, Eerste Reeks 26, 1–58.
- Deák, M. H., Combaz, A., 1967. "Microfossiles organiques" du Wealdien et du Cénomanien
- dans un sondage de Charente-Maritime. Revue de Micropaléontologie 10, 69–96.
- Dejax, J., Masure, E., 2005. Analyse palynologique de l'argile lignitifère à ambre de l'Albien
- terminal d'Archingeay (Charente-Maritime, France). Comptes Rendus Palevol 4, 53–
- 738 65.
- Deng, S., 1998. Relationship between the Early Cretaceous *Ruffordia goepperti* and dispersed
- spores *Cicatricosisporites*. Geological Review 44, 243–248.
- 741 Dettmann, M. E., Clifford, H. T., 1991. Spore morphology of *Anemia, Mohria*, and
- 742 *Ceratopteris* (Filicales). American Journal of Botany 78, 303–325.
- Doyle, J.A., Robbins, E.I., 1977. Angiosperm pollen zonation of the continental Cretaceous of
- the Atlantic Coastal Plain and its application to deep wells in the Salisbury
- Embayment. Palynology 1, 43–78.

- Doyle, J.A., Endress, P.K., 2018. Phylogenetic Analyses of Cretaceous Fossils Related to
- 747 Chloranthaceae and their Evolutionary Implications. The Botanical Review 84, 156–
- 748 202.
- Doyle, J.A., Van Campo, M., Lugardon, B. 1975. Observations on exine structure of
- 750 Eucommidites and Lower Cretaceous angiosperm pollen. Pollen et Spores 17, 429–
- 751 486.
- Durand, S., Ters, M., 1958. L'analyse pollinique d'argiles des environs de Challans (Vendée)
- révèle l'existence d'une flore cénomanienne. Comptes rendus hebdomadaires des
- Séances de l'Académie des Sciences 247, 684–687.
- Falcon-Lang, H.J., Fensome, R.A., Gibling, M.R., Malcolm, J., Fletcher, K.R., Holleman, M.,
- 756 2007. Karst-related outliers of the Cretaceous Chaswood Formation of Maritime
- 757 Canada. Canadian Journal of Earth Sciences 44, 619–642.
- 758 Fauconnier, D., 1975. Répartition des péridiniens de l'Albien du bassin de Paris. Rôle
- stratigraphique et liaison avec le cadre sédimentologique. Bulletin du Bureau des
- Recherches Géologiques et Minières (deuxième série) 1, 235–273.
- Feild, T.S., Arens, N.C., Dawson, T.E., 2003. The ancestral ecology of Angiosperms:
- emerging perspectives from extant basal lineages. International Journal of Plant
- 763 Sciences 164, 129–142.
- Fensome, R.A., 1987. Taxonomy and biostratigraphy of schizaealean spores from the
- Jurassic-Cretaceous boundary beds of the Aklavik Range, District of Mackenzie.
- Palaeontographica Canadiana 4, 1–49.
- Ferguson, D.K., 1995. Plant part processing and community reconstruction. Eclogae
- Geologicae Helvetica 88, 627–641.
- Filatoff, J., 1975. Jurassic palynology of the Perth Basin, Western Australia.
- Palaeontographica Abteilung B 154, 1–113.
- Fleury, R., Polette, F., Batten, D.J., Durand, M., Moreau, J-D., Néraudeau, D., Strullu-Derien,
- C., Redois, F., 2017. Palaeobotanical investigation of a Cenomanian clay lens in
- Hucheloup Quarry, Maine-et-Loire, NW France: Taxonomic, stratigraphic and
- palaeoenvironmental implications. Annales de Paléontologie 103, 235–250.
- Friis, E.M., Pedersen, K.R., 1996. Eucommitheca hirsuta, a new pollen organ with
- *Eucommidites* pollen from the Early Cretaceous of Portugal, Grana 35, 104–112.
- Friis, E.M., Pedersen, K.R., Marone, F., 2014. *Arcellites punctatus* sp. nov: a new megaspore
- from the Early Cretaceous of Portugal studied using high resolution synchrotron
- radiation X-ray tomographic microscopy (SRXTM). Grana 53, 91–102.

- Fukarek, F., Schultze-Motel, J., Siegel, M., 1992. Urania Pflanzenreich in 4 Bänden. Moose,
- Farne, Nacktsamer. Leipzig, Jena, Berlin: Urania-Verlag, 390pp.
- Gomez, B., Barale, G., Martín-Closas, C., Thévenard, F., Philippe, M., 1999. Découverte
- d'une flore à Ginkgoales, Bennettitales et Coniférales dans le Crétacé inférieur de la
- formation Escucha (Chaine Ibérique Orientale, Teruel, Espagne). Neues Jahrbuch für
- Geologie und Paläontologie, Monatshefte 1999, 661–675.
- Gomez, B., Martín-Closas, C., Barale, G., Thévenard, F., 2000. A new species of *Nehvidzya*
- 787 (Ginkgoales) from the Lower Cretaceous of the Iberian Ranges (Spain). Review of
- Palaeobotany and Palynology 111, 49–70.
- Gomez, B., Martín-Closas, C., Méon, H., Thévenard, F., Barale, G., 2001. Plant taphonomy
- and palaeoecology in the lacustrine Uña Delta (Late Barremian, Iberian Ranges,
- Spain). Palaeogeography, Palaeoclimatology, Palaeoecology 170, 133–148.
- Gomez, B., Martín-Closas, C., Barale, G., Solé de Porta, N., Thévenard, F., Guignard, G.,
- 793 2002a. Frenelopsis (Coniferales: Cheirolepidiaceae) and related male organ genera
- from the Lower Cretaceous of Spain. Palaeontology 45, 997–1036.
- Gomez, B., Thévenard, F., Fantin, M., Giusberti, L., 2002b. Late Cretaceous plants from the
- Bonarelli Level of the Venetian Alps, northeastern Italy. Cretaceous Research 23,
- 797 671–685.
- Gomez, B., Daviero-Gomez, V., Perrichot, V., Thévenard, F., Coiffard, C., Philippe, M.,
- Néraudeau, D., 2004. Assemblages floristiques de l'Albien-Cénomanien de Charente-
- Maritime (SO France). Annales de Paléontologie 90, 147–159.
- 801 Gomez, B., Coiffard, C., Dépré, E., Daviero-Gomez, V., Néraudeau, D., 2008. Diversity and
- histology of a plant litter bed from the Cenomanian of Archingeay-Les Nouillers
- (southwestern France). Comptes Rendus Palevol 7, 135–144.
- 804 Gomez, B., Coiffard, C., Sender, L.M., Martín-Closas, C., Villanueva-Amadoz, U., Ferrer, J.,
- 805 2009. *Klitzschophyllites*, aquatic basal Eudicots (Ranunculales?) from the Upper
- Albian (Lower Cretaceous) of north-eastern Spain. International Journal of Plant
- 807 Sciences 170, 1075–1085.
- 608 Greguš, J., Kvaček, J., 2015. Revision of Cenomanian flora from the Maletín sandstone. Acta
- 809 Musei Nationalis Pragae, series B Historia Naturalis 71, 315–364.
- Hedlund, R.W., 1966. Palynology of the Red Branch Member (Woodbine
- Formation). Oklahoma Geological Survey, Bulletin 112, 96 pp.

010	Homewood CEW 1071 Delamatery of a Woolden coetion (Lower Crotococces) in the
812	Herngreen, G.F.W., 1971. Palynology of a Wealden section (Lower Cretaceous) in the
813	"Carrière de Longueville", the Boulonnais (France). Review of Palaeobotany and
814	Palynology 12, 271–302.
815	Hochuli, P.A., Feist-Burkhardt, S., 2013. Angiosperm-like pollen and <i>Afropollis</i> from the
816	Middle Triassic (Anisian) of the Germanic Basin (Northern Switzerland). Frontiers in
817	plant science 4, Article 344, 1–14.
818	Hochuli, P.A., Heimhofer, U., Weissert, H., 2006. Timing of early angiosperm radiation:
819	recalibrating the classical succession. Journal of the Geological Society, London 163,
820	587–594.
821	Hughes, N.F., Moody-Stuart, J.C., 1966. Descriptions of schizaeaceous spores taken from
822	Early Cretaceous macrofossils. Palaeontology 9, 274–289, 5 pls.
823	Jones, M.R., Clarke, G.C.S., 1981. The Northwest European Pollen Flora, 25: Nymphaeaceae.
824	Review of Palaeobotany and Palynology 33, 57–67.
825	Joubert, J.M., 1980. Le Cénomanien des départements de la Vienne et des Deux-Sèvres.
826	Géologie et hydrogéologie. Thèse Université de Poitiers, Poitiers, 186 pp.
827	[unpublished]
828	Juhász, M., 1975. Lycopodiaceae spores from Lower Cretaceous deposits of Hungary. Acta
829	Biologica Szegediensis 21, 21–34.
830	Juignet, P., Médus, J., 1971. Les argiles noires d'Écommoy (Sarthe): Précisions
831	sédimentologiques et palynologiques. Comptes Rendus Sommaires de la Société
832	Géologique de France 6, 310–312.
833	Kramer, K.U., Green, P.S., 1990. The Families and Genera of Vascular Plants. I.
834	Pteridophytes and Gymnosperms. Springer-Verlag, Berlin, 404 pp.
835	Kujau, A., Heimhofer, U., Hochuli, P.A., Pauly, S., Morales, C., Adatte, T., Föllmi, K., Ploch,
836	I., Mutterlose, J., 2013. Reconstructing Valanginian (Early Cretaceous) mid-latitude
837	vegetation and climate dynamics on spore-pollen assemblages. Review of
838	Palaeobotany and Palynology 197, 50-69.
839	Kvaček, J., 2003. Foliage of a broad leaved conifer Dammarophyllum from the Cenomanian
840	of Bohemia. Časopis Národního muzea, Řada přírodovědná 172, 13–20.
841	Kvaček, J., Dilcher, D.L., 2000. Comparison of Cenomanian floras from western interior
842	North America and Central Europe. Acta-Universitatis Carolinae Geologica 1, 17–38.
843	Kvaček, J., Friis, E.M., 2010. Zlatkocarpus gen. nov., a new angiosperm reproductive
844	structure with monocolpate-reticulate pollen from the Late Cretaceous (Cenomanian)
845	of the Czech Republic. Grana 49, 115–127.

846	Kvaček, J., Gomez, B., Zetter, R., 2012. The Early Angiosperm <i>Pseudoasterophyllites</i>
847	cretaceus from Albian—Cenomanian of Czech Republic and France Revisited. Acta
848	Palaeontologica Polonica 57, 437–443.
849	Kvaček, J., Doyle, J.A., Endress, P.K., Daviero-Gomez, V., Gomez, B., Tekleva, M., 2016.
850	Pseudoasterophyllites cretaceus from the Cenomanian (Cretaceous) of the Czech
851	Republic: A possible link between Chloranthaceae and <i>Ceratophyllum</i> . Taxon 65,
852	1345–1373.
853	Lecointre, G., Carpentier, A., 1939. Sur des empreintes de <i>Frenelopsis</i> du Cénomanien
854	provenant du forage de Monts-Sur-Guesnes (Vienne). Bulletin de la Société
855	Géologique de France, 5e série, 8, 583–586.
856	Le Diouron, T., 2005. Les végétaux fossiles fossiles des argiles de l'Albien terminal et du
857	Cénomanien basal de la Carrière de Puy-Puy (Tonnay-Charente, Charente-Maritime).
858	Implications paléoenvironnementales. DEA de Paléontologie, Université de Rennes 1.
859	[unpublished]
860	Louail., J., Bellier, J-P., Damotte, R., Durand, S., 1978. Stratigraphie du Cénomanien littoral
861	de la marge Sud-Ouest du Bassin de Paris. L'exemple du sondage de Loudun.
862	Géologie Méditerranéenne 5, 115–124.
863	Ludvigson, G.A., Witzke, B.J., Joeckel, R.M., Ravn, R.L., Phillips, P.L., González, L.A.,
864	Brenner, R.L., 2010. New insights on the sequence stratigraphic architecture of the
865	Dakota Formation in Kansas-Nebraska-Iowa from a decade of sponsored research
866	activity. Current Research in Earth Sciences Bulletin 258, 1-35.
867	Lupia, R., 1999. Discordant Morphological Disparity and Taxonomic Diversity during the
868	Cretaceous Angiosperm Radiation: North American Pollen Record. Paleobiology 25,
869	1–28.
870	May, F., 1975. Dichastopollenites reticulatus, gen. et sp. nov.: Potential Cenomanian Guide
871	Fossil from Southern Utah and Northeastern Arizona. Journal of Paleontology 49,
872	528–533.
873	Médus, J., Triat, J.M., 1969. Le Cénomanien supérieur de la coupe de Laudun (Gard, France):
874	étude palynologique et données sédimentologiques. Review of Palaeobotany and
875	Palynology 9, 213–228.
876	Méon, H., Guignard, G., Pacltová, B., Svobodova, M., 2004. Normapolles. Comparaison
877	entre l'Europe centrale et du Sud-Est pendant le Cénomanien et le Turonien: evolution
878	de la biodiversite et paleoenvironnement. Bulletin de la Société géologique de France
879	175, 579–594.

880	Mehltreter, K., Walker, L.R., Sharpe, J.M., 2012. Fern ecology. Cambridge University Press,
381	Cambridge.
382	Mendes, M.M., Dinis, J.L., Gomez, B., Pais, J., 2010. Reassessment of the cheirolepidiaceous
383	conifer Frenelopsis teixeirae Alvin et Pais from the Early Cretaceous (Hauterivian) of
384	Portugal and palaeoenvironmental considerations. Review of Palaeobotany and
385	Palynology 161, 30–42.
886	Moreau, P., 1993a. La transgression cénomanienne sur la marge septentrionale du bassin de
387	l'Aquitaine (Charentes). Flanc Nord du synclinal de Saintes et Angoumois. Modalités
888	d'une invasion marine. Aspects stratigraphiques, sédimentologiques et
389	paléogéographiques. Vol. 1: Analyse stratigraphique et identification des milieux.
390	Thèse Doctorat État, Université de Poitiers, 505pp. [unpublished]
391	Moreau, P., 1993b. La transgression cénomanienne sur la marge septentrionale du bassin de
392	l'Aquitaine (Charentes), flanc Nord du synclinal de Saintes et Angoumois. Modalités
393	d'une invasion marine, aspects stratigraphiques, sédimentologiques et
394	paléogéographiques. Paléontologie stratigraphique et biochronologie, paléogéographie
395	et structure. Thèse Doctorat État, Université de Poitiers, 322pp. [unpublished]
896	Moreau, P., 1996. Analyse de la transgression cénomanienne sur la bordure nord-occidentale
397	du Bassin de l'Aquitaine. Géologie de la France 1, 3-16. (France - Europe
898	Occidentale), Paris, 6-7 septembre 1976, 137–145.
399	Moreau, P., Neumann, M., Tronchetti, G., 1976. Les principaux Foraminifères benthiques du
900	Cénomanien de Charente-Maritime et de Provence : répartition comparée. Géologie
901	Méditerranéenne 5, 137–146.
902	Moreau, JD., Néraudeau, D., Gomez, B., Tafforeau, P., Dépré, E., 2014. Inclusions of
903	conifers, echinoids, foraminifers and sponges in flints from the Cenomanian of
904	Charente-Maritime (France): Contribution of synchrotron microtomography. Comptes
905	Rendus Palevol 13, 455–461.
906	Moreau, JD., Néraudeau, D., Philippe, M., Dépré, E., 2017. Albian flora from Archingeay-
907	Les Nouillers (Charente-Maritime): comparison and synthesis of Cretaceous meso-
908	and macro-remains from the Aquitaine Basin (southwestern France). Geodiversitas 39,
909	729–740.
910	Nel, A., Fleck, G., Garcia, G., Gomez, B., Ferchaud, P. Valentin, X., 2015. New dragonflies
911	from the early Cenomanian of France enlighten the timing of the odonatan turnover at
912	the Early/Late Cretaceous boundary. Cretaceous Research 52, 108-117.

- Néraudeau, D., Thierry, J., Moreau, P., 1997. Variation in echinoid biodiversity during the

 Cenomanian-early Turonian transgressive episode in Charentes. Bulletin de la Société

 Géologique de France 168, 51–61.
- 916 Néraudeau, D., Perrichot, V., Dejax, J., Masure, E., Nel, A., Philippe, M., Moreau, P.,
- Guillocheau, F., Guyot, T., 2002. Un nouveau gisement à ambre insectifère et à
- 918 végétaux (Albien terminal probable): Archingeay (Charente-Maritime, France).
- 919 Geobios 35, 233–240.
- 920 Néraudeau, D., Allain, R., Perrichot, V., Videt, B., de Lapparent de Broin, J., Guillocheau, F.,
- Philippe, M., Rage, J.-C., Vullo, R., 2003. Découverte d'un dépôt paralique à bois
- fossiles, ambre insectifère et restes d'Iguanodontidae (Dinosauria, Ornithopoda) dans
- le Cénomanien inférieur de Fouras (Charente-Maritime, Sud-Ouest de la France).
- 924 Comptes Rendus Palevol 2, 221–230.
- 925 Néraudeau, D., Vullo, R., Gomez, B., Perrichot, V., Videt, B., 2005. Stratigraphie et
- paléontologie (plantes, vertébrés) de la série paralique Albien terminal–Cénomanien
- basal de Tonnay-Charente (Charente-Maritime, France). Comptes Rendus Palevol 4,
- 928 79–93.
- 929 Néraudeau, D., Vullo, R., Gomez, B., Girard, V., Lak, M., Videt, B., Dépré, E., Perrichot, V.,
- 930 2009. Amber, plant and vertebrate fossils from the Lower Cenomanian paralic facies
- of Aix Island (Charente-Maritime, SW France). Geodiversitas 31, 13–27.
- 932 Néraudeau, D., Redois, F., Ballèvre, M., Duplessis, B., Girard, V., Gomez, B., Daverio-
- Gomez, V., Mellier, B., Perrichot, V., 2013. L'ambre cénomanien d'Anjou:
- 934 stratigraphie et paléontologie des carrières du Brouillard et de Hucheloup (Ecouflant,
- 935 Maine-et-Loire). Annales de Paléontologie 99, 361–374.
- 936 Néraudeau, D., Perrichot, V., Batten, D.J., Boura, A., Girard, V., Jeanneau, L., Nohra, Y.A.,
- Polette, F., Saint-Martin, S., Saint-Martin, J-P., Thomas, R., 2017. Upper Cretaceous
- amber from Vendée, north-western France: Age dating and geological, chemical, and
- palaeontological characteristics. Cretaceous Research 70, 77–95.
- Osborn, J.M., Taylor, T.N., de Lima, M.R., 1993. The ultrastructure of fossil ephedroid pollen
- with gnetalean affinities from the Lower Cretaceous of Brazil. Review of
- Palaeobotany and Palynology 77, 171–184.
- Pacltová, B., 1971. Palynological study of Angiospermae from the Peruc Formation
- 944 (?Albian-Lower Cenomanian) of Bohemia. Sborník geologických věd / Řada P,
- 945 Paleontologie 13, 105–141.

946	Pacltová, B., 1977. Cretaceous angiosperms of Bohemia-Central Europe. The Botanical
947	Review 43, 128–142.
948	Pacltová, B., 1978. Significance of palynology for the biostratigraphic division of the
949	Cretaceous of Bohemia. Paleontologiká Konference 77, Univerzita Karlova Praha,
950	93–111, 4 pls.
951	Perrichot, V., 2003. Environnements paraliques à ambre et à végétaux du Crétacé nord-
952	aquitain (Charentes, sud-ouest de la France). Doctoral dissertation, University of
953	Rennes 1, 310pp.
954	Peyrot, D., Jolly, D., Barrón, E., 2005 Apport de données palynologiques à la reconstruction
955	paléoenvironnementale de l'Albo-Cénomanien des Charentes (Sud-Ouest de la
956	France). Comptes Rendus Palevol 4, 151–165.
957	Peyrot, D., Rodríguez-López, J.P., Lassaletta, L., Meléndez, N., Barrón, E., 2007.
958	Contributions to the palaeoenvironmental knowledge of the Escucha Formation in the
959	Lower Cretaceous Oliete Sub-basin, Teruel, Spain. Comptes Rendus Palevol 6, 469-
960	481.
961	Peyrot, D., Barrón, E., Polette, F., Batten, D.J., Néraudeau, D., 2019. Early Cenomanian
962	palynofloras and inferred resiniferous forests and vegetation types in Charentes
963	(southwestern France). Cretaceous Research 94, 168–189.
964	Pons, D., 1979. Les organes reproducteurs de Frenelopsis alata (K. Feistm.) Knobloch,
965	Cheirolepidiaceae du Cénomanien de l'Anjou, France. In: Comptes Rendus du 104e
966	Congrès national des Sociétés savantes, Section Sciences, Bordeaux, 209-231.
967	Pons, D., Lauverjat, J., Broutin, J., 1980. Paléoclimatologie comparée de deux gisements du
968	Crétacé supérieur d'Europe occidentale. Mémoires de la Société géologique de France
969	139, 151–158.
970	Potonié, R., 1956. Synopsis der Gattungen der Sporae dispersae. Beihefte zum Geologischen
971	Jahrbuch Heft 23, 128pp.
972	Proctor, M.C.F., Tuba, Z., 2002. Poikilohydry and homoihydry: antithesis or spectrum of
973	possibilities?. New Phytologist 156, 327–349.
974	Radforth, N.W., Woods, A.B., 1950. An analysis of Cladophlebis (Klukia) dunkeri Schimper,
975	a Mesozoic fern from western Canada. Canadian Journal of Research, Section C (
976	Botanical Sciences) 28, 786–787.
977	Ravn, R.L., 1986. Microreticulatisporites sacalii (Deák and Combaz) n. comb., a
978	stratigraphically significant miospore from the Cenomanian of the United States.
979	Journal of Paleontology 60, 772–777.

- 980 Ravn, R.L., 1995. Miospores from the Muddy Sandstone (upper Albian), Wind River Basin,
- Wyoming, USA. Palaeontographica Abteilung B 234, 41–91.
- Robin, N., Velasquez, M., Boura, A., Garcia, G., Jauvion, C., Boiteau, J-M., Gomez, B.,
- Daviero-Gomez, V., Valentin, X., 2018. The oldest shipworms (Bivalvia,
- Pholadoidea, Teredinidae) preserved with soft parts (western France): insights into the
- fossil record and evolution of Pholadoidea. Palaeontology 61, 905–918.
- 986 Schrank, E., 2010. Pollen and spores from the Tendagru Beds, Upper Jurassic and Lower
- 987 Cretaceous of southeast Tanzania: palynostratigraphical and paleoecological
- 988 implications. Palynology 34, 3–42.
- 989 Sender, L.M., Gomez, B., Diez, J.B., Coiffard, C., Martín-Closas, C., Villanueva-Amadoz, U.,
- Ferrer, J., 2010. *Ploufolia cerciforme* gen. et comb. nov.: aquatic angiosperm leaves
- from the Upper Albian of north-eastern Spain. Review of Palaeobotany and
- 992 Palynology 161, 77–86.
- 993 Sender, L.M., Villanueva-Amadoz, U., Diez, J.B., Sanchez-Pellicer, R., Bercovici, A., Pons,
- D., Ferrer, J., 2012. A new uppermost Albian flora from Teruel province, northeastern
- 995 Spain. Geodiversitas 34, 373–397.
- 996 Singh, C., 1971. Lower Cretaceous Microfloras of the Peace River area, Northwestern
- Alberta. Bulletin of the Research Council of Alberta 28, 542 pp.
- 998 Singh, C., 1983. Cenomanian microfloras of the Peace River area, northwestern Alberta.
- Alberta Research Council, Bulletin 44, 185pp.
- 1000 Smith, A.R., Pryer, K.M., Schuettpelz, E., Korall, P., Schneifer, H., Wolf, P.G., 2006. A
- classification of extant ferns. Taxon 55, 705–731.
- 1002 Thévenard, F., 1993. Les coniférales du Jurassique inférieur du gisement de Chaldecoste,
- bassin des Causses (Lozère, France). Review of Palaeobotany and Palynology 78,
- 1004 145–166.
- Vakhrameev, V.A., 1991. Jurassic and Cretaceous floras and climates of the Earth.
- 1006 Cambridge University Press, Cambridge, 318pp.
- Valentin, X., Gomez, B., Daviero-Gomez, V., Charbonnier, S., Ferchaud, P., Kirejtshuke,
- 1008 A.G., Lichta, A., Néraudeau, D., Vullo, R., Garcia, G., 2014. Plant-dominated
- assemblage and invertebrates from the Lower Cenomanian of Jaunay-Clan, western
- France. Comptes Rendus Palevol 13, 443–454.
- 1011 Van der Merwe, J.J.M., Van Wyk, A.E., Kok, P.D.F., 1990. Pollen types in the Lauraceae.
- 1012 Grana 29, 185–196.

1013	Van Konijnenburg-van Cittert, J.H.A., 1971. <i>In situ</i> gymnosperm pollen from the Middle
1014	Jurassic of Yorkshire. Acta Botanica Neerlandica 20, 1–97.
1015	Van Konijnenburg-Van Cittert, J.H.A., 2002. Ecology of some Late Triassic to Early
1016	Cretaceous ferns in Eurasia. Review of Palaeobotany and Palynology 119, 113-124.
1017	Villanueva-Amadoz, U., Sender, L.M., Diez, J.B., Ferrer, J., Pons, D., 2011. Palynological
1018	studies of the boundary marls unit (Albian-Cenomanian) from northeastern Spain.
1019	Paleophytogeographical implications. Geodiversitas 33, 137–176.
1020	Waksmundzka, M., 1981. Palynological analysis of Lower Cretaceous sediments from
1021	Kujawy (Poland). Acta Palaeontologica Polonica 26, 257–280.
1022	Walker, J.W., Walker, A., 1984. Ultrastructure of Lower Cretaceous Angiosperm Pollen and
1023	the Origin and Early Evolution of Flowering Plants. Annals of the Missouri Botanical
1024	Garden 71, 464–521.
1025	Ward, J.V., 1986. Early Cretaceous angiosperm pollen from the Cheyenne and Kiowa
1026	formations (Albian) of Kansas. U.S.A. Palaeontographica Abteilung B 202, 1-81.
1027	Wen-Ben, L., Batten, D.J., 1986. The Early Cretaceous megaspore Arcellites and closely
1028	related Crybelosporites microspores from northeast inner Mongolia, P.R. China.
1029	Review of Palaeobotany and Palynology 46, 189–208.
1030	Wing, S.L., Boucher, L.D., 1998. Ecological aspects of the Cretaceous flowering plant
1031	radiation. Annual Review of Earth and Planetary Sciences 26, 379-421.
1032	Wingate, F.H., 1980. Plant microfossils from the Denton shale member of the Bukchito
1033	Formation (Lower Cretaceous) in southern Oklahoma. Oklahoma Geological Survey,
1034	Bulletin 130, 94pp.
1035	Zavialova, N., Batten, D.J., 2018. Species of the water-fern megaspore genus <i>Molaspora</i> from
1036	a Cenomanian deposit in western France: occurrence, sporoderm ultrastructure and
1037	evolutionary relationships. Grana 57, 325–344.
1038	
1039	
1040	
1041	Figure captions
1042	
1043	
1044	Figure 1. Comparative table of the specific diversity of plant macro- and microfossils
1045	recovered from Cenomanian deposits of departments from western France in previous work,
1046	along with geographical location of the studied sites and their respective references. The

- location of Jaunay-Clan is indicated in red. The data are based on several publications, listed
- and numbered hereafter. ¹Azéma, 1979; ²Azéma et al., 1972; ³Azéma et al., 1981; ⁴Azéma et
- al., 1990; ⁵Batten et al., 2010; ⁶Berthelin and Pons, 1999; ⁷Boura et al., 2019; ⁸Boureau and
- Veillet-Bartoszewska, 1955; ⁹Coiffard et al., 2009; ¹⁰Crié, 1890; ¹¹Deák and Combaz, 1967;
- ¹²Fleury et al., 2017; ¹³Gomez et al., 2004; ¹⁴Juignet and Médus, 1971; ¹⁵Le Diouron, 2005
- 1052 (unpublished); ¹⁶Méon et al., 2004; ¹⁷Moreau, 1993a-b; ¹⁸Moreau et al., 2014; ¹⁹Moreau et al.,
- 1053 2017; ²⁰Néraudeau et al., 2002; ²¹Néraudeau et al., 2005; ²²Néraudeau et al., 2009;
- ²³Néraudeau et al., 2013; ²⁴Néraudeau et al., 2017; ²⁵Perrichot, 2003; ²⁶Peyrot et al., 2005;
- ²⁷Peyrot et al., 2019; ²⁸Pons, 1979; ²⁹Pons et al., 1980; ³⁰Robin et al., 2018; ³¹Valentin et al.,
- 2014;³²Azéma and Ters, 1971; ³³Durand and Ters, 1958; ³⁴Lecointre and Carpentier, 1939;
- 1057 ³⁵Alvárez-Ramis et al., 1981; ³⁶Néraudeau et al., 2003.
- Figure 2. Geological map of the Jaunay-Clan area based on the BRGM geological map
- 1/50000 n°567 Vouneuil-sur-Vienne (Bourgueil et al., 1976), with location of the outcrop
- 1061 (red star).

1062

1065

1068

- Figure 3. Stratigraphic section of Jaunay-Clan-Ormeau-Saint-Denis outcrop, with location of
- recovered samples and main features.
- Figure 4. Rarefaction curves of the palynological assemblages recovered from the Jaunay-
- 1067 Clan-Ormeau-Saint-Denis productive samples. Numerical data are provided in Appendix 3.
- Figure 5. Plots of the abundance and diversity of the Jaunay-Clan-Ormeau-Saint-Denis
- palynological assemblages, based on the botanical affinities of the various spore and pollen
- morphotypes (Appendix 2). A. Abundance and diversity of the main groups of palynomorphs.
- 1072 **B**. Abundance and diversity of bryophytic and fern spores. **C**. Abundance and diversity of
- gymnosperm pollen grains. **D**. Number of specimens and diversity of angiosperm pollen
- grains, which were not abundant enough to be displayed in a comparative relative abundance
- plot. Abundance plots are based on N=250 (except for JCO 8, N=163). Diversity plots are
- based on N=163–4100. Species list and numerical data are provided in Appendices 1, 3.
- 1078 **Plate I.** Dinoflagellate cysts, bryophyte and lycophyte spores recovered from the Jaunay-
- 1079 Clan-Ormeau-Saint-Denis samples. Accompanying data are palynological preparation
- followed by England Finder coordinates. Authors of taxa are noted in the species list (Table

- 1081 1). Scale bars represent 10 μm. A. Achomosphaera ramulifera, JCO 13, N26.4. B.
- 1082 Cribroperidinium sp., JCO 13, N43.1-2. C, D. Spiniferites ramosus, JCO 13, L52.0. E.
- 1083 Surculosphaeridium longifurcatum, JCO B, S42.0. F. Tehamadinium coummia, JCO 12,
- 1084 E29.3. G. Trichodinium castanea, JCO 15, W36.3. H. Trichodinium spinosum, JCO 13,
- 1085 W38.1. I. Cingutriletes clavus, JCO B, R41.0. J. Stereisporites antiquasporites, JCO A,
- W28.4. K. Stereisporites sp., JCO 15, X47.0. L. Triporoletes cenomanianus, JCO 8, H42.4.
- 1087 M. Triporoletes reticulatus, JCO 13, T33.3. N. Triporoletes simplex, JCO 8, J34.0. O, P.
- 1088 Camarozonosporites ambigens, JCO A, S38.2. Q. Camarozonosporites annulatus, JCO D,
- 1089 E41.4. R. Camarozonosporites hammenii, JCO A, M31.3. S. Camarozonosporites insignis,
- 1090 JCO B, N44.4-2. T. Camarozonosporites rudis, JCO A, S35.3.
- 1092 **Plate II.** Lycophyte and filicophyte spores recovered from the Jaunay-Clan-Ormeau-Saint-
- Denis samples. Accompanying data are palynological preparation followed by England Finder
- 1094 coordinates. Authors of taxa are noted in the species list (Table 1). Scale bars represent 10
- 1095 μm. **A**, **B**. Camarozonosporites sp. A, JCO A, H42.3; JCO B, X39.0. **C**, **D**.
- Camarozonosporites sp. B, JCO 13, D31.4; JCO B, H37.2. E, F. Camarozonosporites
- triradius, JCO A, Q44.0; JCO 13, J46.1. G. Camarozonosporites wrenni, JCO 15, X38.0. H.
- 1098 cf. Coronatispora valdensis, JCO 8, V39.3. I. Densoisporites microrugulatus, JCO 13, P29.4.
- J. cf. Lophotriletes babsae or basal Angiosperm pollen grain?, JCO 12, N35.2. K.
- Lycopodiacidites wardii, JCO 13, V43.0. L. aff. Lycopodiacidites tortus sensu Peyrot et al.,
- 1101 2019, JCO 13, V34.2. M. Retitriletes expansus, JCO 13, R36.1. N. Retitriletes sp. cf.
- 1102 Reticulatasporites dupliexinous, JCO 13, W33.2. O. Sestrosporites pseudoalveolatus, JCO 12,
- 1103 H45.0. P. Staplinisporites caminus, JCO 13, N28.4. O. cf. Wilsonisporites coronarius, JCO
- D, C27.0. R. Todisporites major, JCO 12, P38.0. S. cf. Clavifera triplex, JCO D, Q27.3. T.
- 1105 Gleicheniidites sp. A, JCO D, U27.2.

- 1107 **Plate III.** Filicophyte spores recovered from the Jaunay-Clan-Ormeau-Saint-Denis samples.
- Accompanying data are palynological preparation followed by England Finder coordinates.
- Authors of taxa are noted in the species list (Table 1). Scale bars represent 10 μm. A–C.
- 1110 Gleicheniidites senonicus; JCO 15, S40.0; JCO 13, R34.1; JCO 13, Y41.1. **D**.
- 1111 Dictyophyllidites equiexinus, JCO B, O35.1. E. Dictyophyllidites harrisii, JCO 5, S48.0. F.
- 1112 Dictyophyllidites trianguliformis, JCO D, W33.1. G. Matonisporites cooksoniae, JCO A,
- 1113 P32.0-2. H. Ischyosporites punctatus, JCO 13, V33.3. I. Trilobosporites trioreticulosus, JCO
- 1114 A, Q34.4. J. Scopusporis lautus, JCO A, O39.1. K. Appendicisporites bilateralis, JCO B,

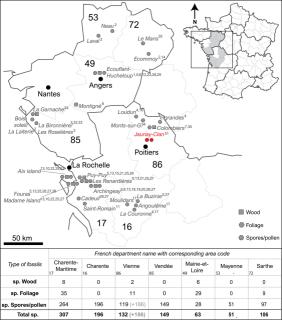
- 1115 O32.1. L. Appendicisporites bifurcatus, JCO 8, H46.0. M. Appendicisporites erdtmanii, JCO
- 1116 13, V35.3. N. Appendicisporites fucosus, JCO 5, H50.3. O. Appendicisporites potomacencis,
- JCO B, P38.2. **P**. Appendicisporites robustus, JCO 15, W48.0. **Q**. Appendicisporites sellingii,
- 1118 JCO 15, P32.0. **R**. Appendicisporites tricornitatus, JCO 13, H33.1. **S**. Appendicisporites
- undosus, JCO 13, W38.0. T. Ceratosporites sp. cf. C. equalis, JCO 12, C31.0.

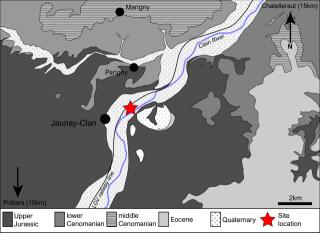
- 1121 Plate IV. Lycophyte, filicophyte spores and megaspore recovered from the Jaunay-Clan-
- Ormeau-Saint-Denis samples. Accompanying data are palynological preparation followed by
- England Finder coordinates. Authors of taxa are noted in the species list (Table 1). Scale bars
- represent 10 µm. A. Cicatricosisporites annulatus, JCO A, Q47.0. B. Cicatricosisporites
- exilioides, JCO 13, N38.0. C. Cicatricosisporites hughesi, JCO 13, M34.2. D.
- 1126 Cicatricosisporites ludbrooki, JCO 13, H46.0. E. Cicatricosisporites pseudotripartitus, JCO
- 13, E33.1. F. Cicatricosisporites venustus, JCO 12, W49.3. G. Costatoperforosporites sp.,
- JCO B, V36.1. **H**. Distaltriangulisporites perplexus, JCO D, G37.1. **I**. Arcellites reticulatus,
- JCO 5, W45.0. J. Crybelosporites pannuceus, JCO 13, O36.4. K. Cibotiumspora juncta, JCO
- 13, N29.4. L. Cyathidites minor, JCO B, T47.2. M. Laevigatosporites ovatus, JCO D, W43.3.
- 1131 N. Polypodiaceoisporites sp., JCO A, O30.0. O, P. Foveosporites subtriangularis, JCO 12,
- D41.4. **Q**. Foveotriletes sp. cf. F. parviretus, JCO 13, M29.0. **R**. Auritulinasporites sp., JCO
- 8, M31.3. S. Microreticulatisporites sacalii, JCO 13, X28.4. T. Microreticulatisporites
- 1134 *urkuticus*, JCO 8, V42.3.

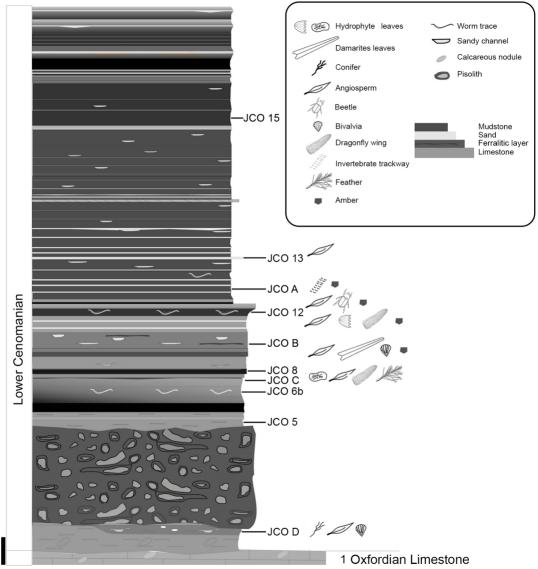
- 1136 **Plate V.** Filicophyte spores and gymnosperm pollen grains recovered from the Jaunay-Clan-
- Ormeau-Saint-Denis samples. Accompanying data are palynological preparation followed by
- England Finder coordinates. Authors of taxa are noted in the species list (Table 1). Scale bars
- represent 10 µm. A. Microreticulatisporites sp., JCO A, J41.4. B. Natronaspora? sp. 1 sensu
- Ravn, 1995, JCO B, T36.0. C. Patellasporites tavaredensis, JCO 13, P35.1. D-F.
- 1141 Patellasporites distaverrucosus, JCO 15, H44.1; JCO 13, S33.1. G. Undulatisporites sp. cf.
- 1142 Psilatriletes circumundulatus, JCO 13, Y42.4. H. Rugulatisporites sp. sensu Singh 1983, JCO
- 13, V39.4-3. I. Cycadopites sp., JCO B, T33.0. J. Alisporites bilateralis, JCO 8, D39.2. K.
- Alisporites thomasii, JCO 8, W32.1. L. Cedripites canadensis, JCO B, L35.3. M. Cedripites
- cretaceus, JCO 13, V39.4. **N.** Parvisaccites enigmatus, JCO A, O40.0. **O**. Parvisaccites
- radiatus, JCO D, H41.3. **P**. Pityosporites constrictus, JCO A, Q41.0. **Q**. Podocarpidites
- naumovai, JCO 13, V40.0. **R**, **S**. Pristinus pollenites inchoatus, JCO D, T42.2.; JCO B,
- 1148 H45.2. **T**. *Pristinus pollenites minimus*, JCO D, D44.0.

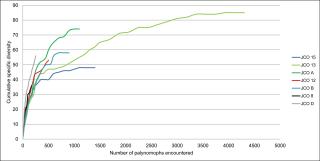
- Plate VI. Gymnosperm and angiosperm pollen grains recovered from the Jaunay-Clan-
- Ormeau-Saint-Denis samples. Accompanying data are palynological preparation followed by
- England Finder coordinates. Authors of taxa are noted in the species list (Table 1). Scale bars
- represent 10 µm. A. Rugubivesiculites sp. cf. R. convolutus, JCO 8, T29.3. B. Araucariacites
- australis, JCO 13, G36.4. C. Balmeiopsis limbata, JCO 12, Q43.1. D. Callialasporites
- dampieri, JCO 15, U27.2. E. Cerebropollenites mesozoicus, JCO A, N37.3. F.
- 1156 Uesuguipollenites callosus, JCO 13, O34.0. G. Classopollis torosus, JCO B, V44.0. H.
- Inaperturopollenites dubius, JCO 15, W51.0. I. Perinopollenites halonatus, JCO 13, X35.3.
- J. Taxodiaceaepollenites hiatus, JCO B, X52.0. K. Afropolllis jardinus, JCO 13, V33.0. L.
- Equisetosporites ovatus, JCO 15, G35.3. M. Eucommidites minor, JCO A, Q49.4. N.
- Eucommiidites troedssonii, JCO A, M46.1. **O**, **P**. Transitoripollis anulisulcatus, JCO B,
- T32.3; JCO B, S29.3. **Q**. Monosulcites chaloneri, JCO A, Y41.2. **R**. Stellatopollis
- barghoornii, JCO A, L36.4. S. Stellatopollis largissimus, JCO 13, P49.2. T. Eucommiidites
- 1163 sp., JCO B, G49.4. JCO 13, U36.3.
- 1164
- Plate VII. Angiosperm pollen grains and algae recovered from the Jaunay-Clan-Ormeau-
- Saint-Denis samples. Accompanying data are palynological preparation followed by England
- Finder coordinates. Authors of taxa are noted in the species list (Table 1). Scale bars represent
- 1168 10 µm. A. Clavatipollenites hughesii, JCO B, T32.0. B. Pennipollis sp. cf. P. reticulatus, JCO
- 15, W25.0. C. Pennipollis peroreticulatus, JCO 13, H34.0. D. Nyssapollenites albertensis,
- JCO D, T25.0. E. Phimopollenites pannosus, JCO 13, N43.1. F. Retitrescolpites sp. cf. R.
- kempiae, JCO A, E32.3. **G**. Rousea brenneri, JCO 15, Q51.3. **H**. Retitricolporites decorosus,
- JCO 13, W46.2. I. Striatopollis trochuensis, JCO 13, M45.1. J. Striatopollis paraneus, JCO
- 1173 13, P51.1. **K**. Aberrant tricolpate form, JCO 13, U36.3. L. *Tricolpites nemejcii*, JCO 15,
- 1174 X33.1. M. Tricolpites sp. cf. T. parvus, JCO B, G32.4. N. Tricolpites sp. cf. T. amplifissus
- sensu Ward 1986, JCO 15, V32.2. **O.** *Tricolpites* sp. cf. *T. vulgaris*, JCO 13, K32.4. **P**.
- 1176 Dichastopollenites ghazalatensis, JCO D, W39.1. Q. Dichastopollenites sp. cf. D.
- dunveganensis, JCO 13, Q52.2. **R**. Dichastopollenites reticulatus, JCO B, T46.4. **S**.
- 1178 Schizosporis reticulatus, JCO A, U47.2. T. Schizosporis rugulatus, JCO A, F35.2.
- 1179
- Plate VIII. Megaspores recovered from the clay sample MFP513. Scale bars represent 100
- 1181 µm. A. Minerisporites sp. B. Minerisporites sp. cf. M. sp. 1 sensu Batten in Batten et al.,

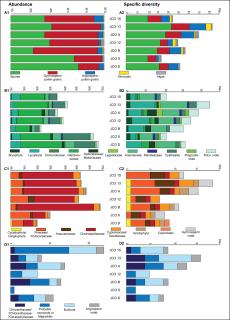
1182	2010. C. Paxillitriletes sp. D. Molaspora sp. cf. M. lobata (Dijkstra, 1949) Hall, in Hall and
1183	Peake, 1968.
1184	
1185	Table 1. Systematic list of foliage remains recovered from Cenomanian outcrops in western
1186	France, along with number of pollen and spores species identified in the associated strata. For
1187	location of outcrops and references, see Figure 1.
1188	
1189	Table 2. Similarity comparison of the JCO palynological assemblage with 12 Cenomanian
1190	assemblages from western France. For location of the sites, references and species list, see
1191	Figure 1 and Appendix 3.
1192	
1193	
1194	
1195	
1196	











	Jaunay- Clan	Les Renardières	Archingeay A2	Puy- Puy	Fouras	Aix Island	Madame Island	Colombiers	Monts-sur- Guesne	Hucheloup (Ecouflant)	Le Mans
Ferns											
cf. Osmonda cretacea				•						•	
Adiantites lacerus											•
Cladophlebis sp.	•									•	
Filicites vedensis											•
Laccopteris sp.											•
Osmondophyllum sp.	•										
Pteridophyte type 2				•							
Pteridophyte type 3				•							
Ruffordia goeppertii	•										
Sphenopteris sp.	•										
Tempskya sp.								•			
Gymnosperms											
?Geinitzia reichenbachii				•							
Brachyphyllum sp.	•		•			•				•	
Cycadale indet.		•									
Cycadites sarthacensis											•
Dammarophyllum sp.	•			•							
Dioonites sp.										•	
Eretmophyllum obtusum										•	
Frenelopsis alata		•	•		•	•	•		•	•	
Geinitzia reichenbachii										•	
Genitzia sp.			•								
Glenrosa spp.		•	•	•	•	•				•	
Nehvizdya andegavense		•	•								
Pagiophyllum sp. Widdringtonia sarthacensis	•										•
Zamites sp.				•							

Angiosperms Angiosperme Types A- Type U; Types 1-types 4 (20 forms described; see Gomez et al., 2004; Le Diouron, 2005)				•							
Dicotylophyllum sp. 1.										•	
Dicotylophyllum sp. 2.										•	
Dicotylophyllum sp. 3.										•	
Eucalyptolaurus depreii Eucalyptolaurus sp. cf. E. depreii	•		•							•	
Magnolia sarthacensis Palaeospathe sarthacensis											•
Phyllites cenomanensis											•
Ploufolia sp.	•										
Number of pollen and spores species in associated strata	171	59	137	0	55	39	27	0	0	29	0

	Number of continental species (spores/pollen/ megaspores)	Number of common species with JCO	Number of exclusive species shared with JCO	Similarity coefficient (Jaccard)	Percentage of similarity based on lowest diversity	Presence of foliage remains
□Les Renardières (A1)	59	29	0	0,14	49,2	Yes
□Archingeay (A2)	137	49	0	0,19	35,8	Yes
□Cadeuil (A2)	105	40	0	0,17	38,1	No
■Aix Island (B1)	32	20	0	0,11	62,5	Yes
■Aix Island (B2)	39	21	0	0,11	53,8	Yes
■Fouras (B2)	55	25	1	0,12	45,5	Yes
■La Buzinie (B2)	64	34	0	0,17	53,1	No
●Neau	50	11	1	0,05	22,0	No
●Laval	17	6	0	0,03	35,3	No
●La Garnache	45	20	5	0,10	44,4	No
●La Bironnière	74	17	0	0,07	23,0	No
●Hucheloup	29	10	2	0,05	34,5	Yes
Lower Cenomanian sites unit A (□)	157	51	8	0,18	32,5	_
Lower Cenomanian sites unit B (■)	108	48	2	0,21	44,4	_
Middle Cenomanian sites (●)	154	41	15	0,14	26,6	_