

Gas-phase rate coefficient of OH + cyclohexene oxide measured from 251 to 373 K

Hajar El Othmani, Yangang Ren, Wahid Mellouki, Véronique Daële, Max

Mcgillen

▶ To cite this version:

Hajar El Othmani, Yangang Ren, Wahid Mellouki, Véronique Daële, Max Mcgillen. Gas-phase rate coefficient of OH + cyclohexene oxide measured from 251 to 373 K. Chemical Physics Letters, 2021, 783, pp.139056. 10.1016/j.cplett.2021.139056 . insu-03352180

HAL Id: insu-03352180 https://insu.hal.science/insu-03352180

Submitted on 23 Sep 2021

HAL is a multi-disciplinary open access archive for the deposit and dissemination of scientific research documents, whether they are published or not. The documents may come from teaching and research institutions in France or abroad, or from public or private research centers. L'archive ouverte pluridisciplinaire **HAL**, est destinée au dépôt et à la diffusion de documents scientifiques de niveau recherche, publiés ou non, émanant des établissements d'enseignement et de recherche français ou étrangers, des laboratoires publics ou privés.

1 Gas-phase rate coefficient of OH + cyclohexene oxide measured from 251–373 K

2 Author list:

Hajar El Othmani,^{1,2} Yangang Ren,¹ Abdelwahid Mellouki,¹ Véronique Daële,¹ Max R.
McGillen¹*

¹ Institut de Combustion Aérothermique Réactivité et Environnement/OSUC-CNRS, 45071

6 Orléans, Cedex 2, France

⁷ ² Faculty of Science, Mohammed V University in Rabat, 10100 Rabat, Morocco

8 * corresponding author, email: max.mcgillen@cnrs-orleans.fr

9 Target journal:

10 *Chemical Physics Letters*

11 Abstract:

Absolute measurements of the rate coefficient of the title reaction are reported from 251–373

13 K using the laser-induced fluorescence–pulsed-laser photolysis technique, together with

14 room-temperature relative rate determinations using a simulation chamber. These are the first

reported values of this rate coefficient, which demonstrates a predominantly negative

16 temperature dependence that is more pronounced than with other epoxides, suggesting that

17 pre-reactive complexes contribute to the overall reactivity, and that these complexes are

18 comparatively stable for OH + cyclohexene oxide, which may result from its bicyclic

structure. This work provides new insights into the lesser-studied reactivity of the epoxide

20 functionality.

21 **Keywords:** epoxide, oxirane, hydroxyl, atmospheric chemistry, kinetics, rate constant

22

23 **1. Introduction**

24

25 There are many sources of epoxides in Earth's atmosphere, both natural and anthropogenic.

26 Epoxides can be formed in the troposphere, mainly through the oxidation of alkenes. Some

epoxides are generated directly, from the reactions of alkenes with O_3 [1], NO_3 [2] and $O(^{3}P)$

28 [3]. Whereas others can arise from the ring closure reactions of secondary radical species

29 formed from alkenes, such as the atmospherically important isoprene epoxydiols [4].

Epoxides may also be emitted directly to the atmosphere from floral scents [5], as well as
emissions being inferred from their various industrial applications [6].

32 Given the large global emission of olefinic precursor molecules, and the variety of these

unsaturated species, it is logical to expect that a large and diverse flux of epoxides enters the

34 atmosphere each year, and that knowledge of the atmospheric chemistry of epoxides is

required to understanding the total life-cycle of an alkene emission. Another potential source

of epoxides comes from the low-temperature combustion of hydrocarbons, which is known to

37 generate a variety of oxirane species [7].

38 Once they are released or formed in the troposphere, epoxides are expected to react with

radical species in the gas phase to form more oxidized species, or engage in acid-catalyzed

40 ring-opening reactions in the heterogeneous phase, forming low-volatility polyols [8]. The

41 competition between these processes will be defined by their respective reaction rates. At the

42 time of writing very few kinetic measurements are available for the oxidation of reactions of

43 epoxides with atmospheric oxidants such as OH or Cl [9], which limits our understanding of

the overall environmental fate of compounds possessing the epoxide functionality.

In this study, we report the rate coefficient of the following reaction over the temperature
range 251–373 K:

47

48 OH + cyclohexene oxide \rightarrow products (1)

49

50 Cyclohexene oxide (1,2-epoxycyclohexane) is larger than those epoxides studied previously 51 [10–13], and, by virtue of the fact that it contains more C–H bonds than other epoxides found 52 in the kinetic database [9], is expected to react comparatively rapidly with OH and be lost 53 primarily through Reaction (1) under atmospheric conditions. The bicyclic structure of 54 cyclohexene oxide also contrasts with previously studied epoxides, and may influence its 55 reaction with OH. We will therefore discuss the reactivity of this molecule within the context 56 of other epoxides that have been studied so far.

57 2. Experimental methods

58 Two complementary methods were used in this work to determine the kinetics of Reaction

59 (1). First, an absolute measurement, employing the pulsed-laser photolysis-laser-induced

- 60 fluorescence (PLP–LIF) technique to measure the rate coefficient as a function of
- 61 temperature. Second, a relative rate chamber method was used to measure the rate coefficient

at room temperature. The details of these measurements are described in the following

63 subsections.

64 2.1 Absolute measurements using the PLP–LIF

The PLP-LIF apparatus used in this work has been used in several previous studies, and will 65 be described only briefly here, for more details, please see these earlier publications [14,15]. 66 The LIF reactor is a jacketed 200 cm³ Pyrex cell, with 4 quartz windows orthogonal to each 67 other. Heated/ cooled thermal transfer fluid (water or ethanol) was circulated through the outer 68 jacket in order to control the temperature of the gases inside the cell between 251 and 373 K. 69 70 Bath gas (He) pressures of ~100 Torr were used in all measurements, and were performed under 71 pseudo-first-order conditions such that [cyclohexene oxide] >> [OH]. OH radicals were generated from the photolysis of precursor molecules using a 248 nm excimer laser operated at 72 73 10 Hz. To check for possible secondary interferences on OH decay profiles, two OH precursors were used, H₂O₂ and HNO₃, which form OH through the following reactions: 74

75
$$H_2O_2$$
 + $hv \rightarrow 2OH$ (2)
76 HNO_3 + $hv \rightarrow OH + NO_2$ (3)

Both of these precursors were introduced by sweeping over the headspace/ bubbling of liquid
samples with carrier gas (He). Given that both of these precursors have poor transmission
through mass flow controllers (MFCs), the flow of these precursors was controlled upstream
of the sample using an MFC. This leads to an uncertainty in the exact OH precursor
concentration, which we estimate instead, similar to previous work [16], using the following
equation:

83 [OH precursor] = $k_d/k(T)_{OH}$

84 where k_d represents the decay of OH in the absence of the cyclohexene oxide co-reactant, and

 $k(T)_{OH}$ is the temperature-dependent reaction rate of OH with the OH precursor molecule in question.

87 OH radicals were probed at 10 Hz using a frequency-doubled Nd:YAG pumped dye laser

tuned to the $A^2\Sigma^+$ (v = 1) $\leftarrow X^2\Pi$ (v = 0) transition near 282 nm. The resultant 308 nm

- 89 fluorescence was detected with a photomultiplier tube equipped with a bandpass filter
- 90 centered around 310 nm.
- 91 OH temporal decays were generated by varying the delay time between the photolysis and
- 92 probe pulses, thus changing the reaction time between OH and cyclohexene oxide. These

- 93 decays were found to abide by pseudo-first-order kinetics in each case, as described in the
- 94 following equation:

95
$$\ln\left(\frac{[OH]_t}{[OH]_0}\right) = \ln\left(\frac{S_t}{S_0}\right) = -(k[cyclohexene oxide] + k_d)t = -k't$$

96 where the concentrations of OH, [OH], are proportional to fluorescence signal, *S*, at times 0 97 and *t*, respectively; and k' and k_d are first-order decay rates in the presence of and absence of 98 co-reactant cyclohexene oxide. k_d represents the decay of OH as a consequence of reactions 99 with OH precursors and diffusion out of the reaction volume, and was found to be exponential 100 over typical reaction times of 10,000 µs, and ranged from ~70–500 s⁻¹ in our experiments. k'101 ranged from ~3000–50,000 s⁻¹, and was likewise found to be exponential under the 102 experimental conditions of this study. Rate coefficients, *k*, were determined from a weighted

- 103 linear least-squares fit to k' against [cyclohexene oxide].
- 104 To minimize experiment errors associated with co-reactant concentration, [cyclohexene
- 105 oxide] was monitored on-line using a multipass FTIR spectrometer, that was positioned
- 106 directly downstream of the LIF reactor. To be quantitative, the integrated band intensity was
- determined as part of this work, and the band located between 2800 and 3100 cm^{-1} with an
- integrated band intensity of 3.66×10^{-17} cm molecule⁻¹ was used in our analyses (see Figures
- 109 S1 and S2 for further details).

110 **2.2 Relative measurements using a chamber apparatus**

- 111 To complement the absolute measurements, a simulation chamber was used as an independent
- determination of the rate coefficient of Reaction (1). This system consists of a large PTFE
- 113 Teflon chamber equipped with *in situ* multipass FTIR and high-resolution time-of-flight
- 114 proton-transfer reaction mass spectrometry (PTR-ToF-MS) measurements. This apparatus has
- been employed recently to measure the reaction rates of compounds of low volatility [17], and
- is therefore considered to be a good additional test of kinetic determinations for potentially
- surface-active chemicals such as an epoxide, that may be affected by the higher surface
- 118 area:volume ratios as well as higher reactant and OH precursor concentrations –
- 119 encountered in the LIF reactor and its accompanying FTIR cell.
- 120 Measurements were conducted at 295 ± 2 K, in an atmosphere of purified air in a 7.3 m³
- 121 cuboidal chamber constructed of Teflon foil, described in detail elsewhere [18]. OH radicals
- were generated from methylnitrite, photolyzed at 365 nm using $24 \times UV$ -A T-40 L Viber-
- 123 Lourmat lamps in the following sequence of reactions:

124	CH ₃ ONO	+	hv	\rightarrow	$CH_{3}O + NO$	(4)
125	CH ₃ O	+	O_2	\rightarrow	$CH_2O + HO_2$	(5)
126	HO_2	+	NO	\rightarrow	$OH + NO_2$	(6)

127 A relative method was employed to determine the rate coefficient, by measuring the decay 128 rate of [cyclohexene oxide] relative to that of a reference compound (1-propanol) with a 129 known OH rate coefficient, $k_{reference}$. Comparison of these decays, taking into account dilution 130 rate and wall-losses, k_d , yields the rate coefficient, k, through the following equation:

131
$$\ln\left(\frac{[\text{cyclohexene oxide}]_0}{[\text{cyclohexene oxide}]_t}\right) - k_d t = \frac{k_{\text{cyclohexene oxide}}}{k_{\text{reference}}} \ln\left(\frac{[\text{reference}]_0}{[\text{reference}]_t}\right) - k_d t$$

132 2.3 Materials

133 Cyclohexene oxide (>98%, Aldrich) was passed through several freeze-pump-thaw cycles prior to use. Helium carrier gas (Alphagaz 2, Air Liquide, 99.999%) was used as supplied in 134 the PLP-LIF experiments. H_2O_2 (50 wt%, Alrich) was purified over the course of weeks with 135 a slow flow of purified air. Gas-phase HNO₃ was taken from the headspace of a sample of 136 70% redistilled HNO₃, dehydrated by the dropwise addition of pure H₂SO₄ in a HNO₃:H₂SO₄ 137 ratio of 1:2 by volume, and maintained at 0°C in an ice bath. Methylnitrite was synthesized by 138 dropwise addition of 50% H₂SO₄ in water into a stirred saturated solution of NaNO₂ in 139 methanol, maintained at 0°C, the gaseous methylnitrite was then carried through a water 140 141 bubbler and a u-tube containing P2O5 using a slow flow of nitrogen, and cold trapped at -196°C. 1- propanol (>99%, Aldrich) was used as supplied. 142

143 **3. Results and discussion**

144 Absolute measurements of the rate coefficient of Reaction (1) were measured using the PLP-

LIF apparatus between 251 and 373 K in 100 Torr (He). Second-order plots of k' against

- 146 [cyclohexene oxide] were of good quality in each case, with 2σ statistical errors between 2
- and 7%. An example of one of these plots is shown in Figure 1, and a summary of rate
- 148 coefficient measurements together with experimental conditions is provided in Table S1.
- 149 Total combined estimated uncertainties including cyclohexene oxide concentration (5%),
- 150 pressure (2%) and temperature (2%) varied from 7–15%.

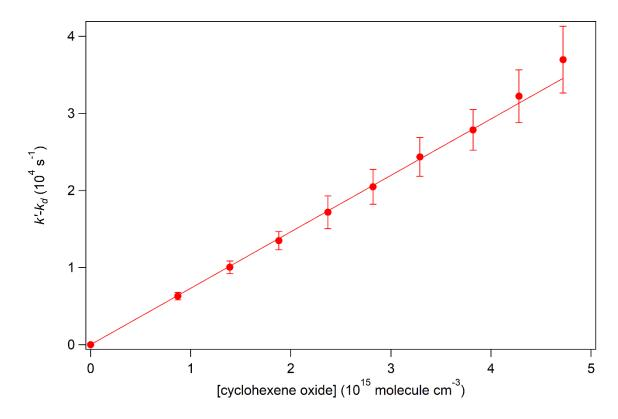
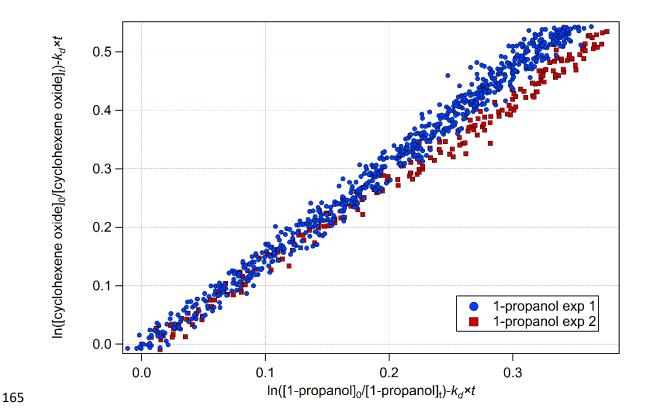


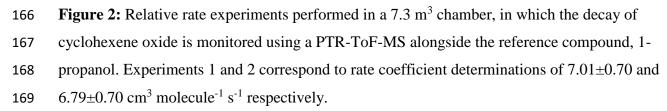


Figure 1: An example of a second-order plot measured at 274 K and 100 Torr (He).

Bimolecular rate coefficients are obtained from the slopes of error-weighted linear least-squares fits to data such as these.

The relative rate measurements at 295 K in an atmosphere of purified air using 1-propanol as 155 a reference generated relative rate plots of high linearity and negligible intercept as shown in 156 Figure 2. We made two separate determinations in this way, which were found to be self-157 consistent and also in excellent agreement with our absolute measurements. The consistency 158 between the chamber and PLP-LIF measurements suggests that there is no strong pressure or 159 bath gas dependence under our experimental conditions. Relative rate coefficient 160 determinations are tabulated in Table S2. Total combined uncertainties for relative 161 measurements were dominated by the absolute uncertainties in the 1-propanol reference rate 162 coefficient, which is 5.86×10^{-12} cm³ molecule⁻¹ s⁻¹ at room temperature, with estimated 163 uncertainties of 10% [9]. 164





170 There are no measurements available in the literature with which we can compare our current

data, and the only gas-phase rate coefficient data for cyclohexene oxide known to this study is

the reaction with atomic chlorine [19].

- 173 An Arrhenius diagram showing the dependence of the rate coefficient of Reaction (1) upon
- temperature is shown in Figure 3. A negative temperature dependence is observed, with some
- 175 minor curvature towards the higher temperatures of this study.

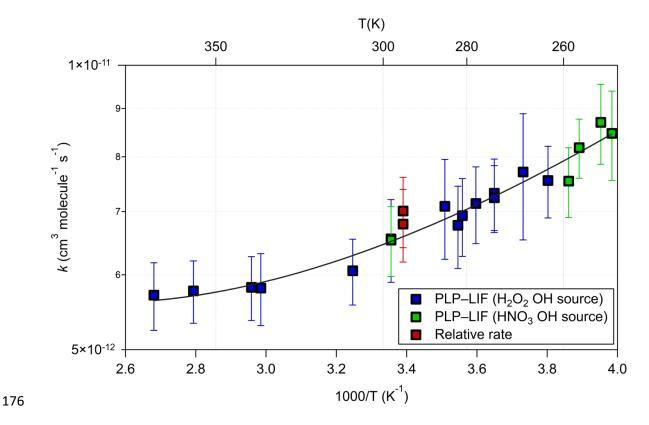


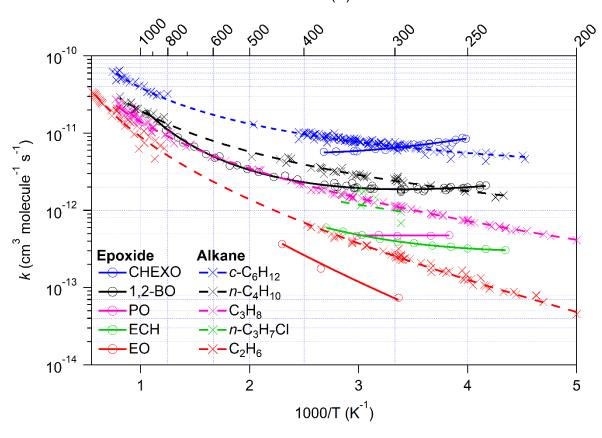
Figure 3: Arrhenius diagram showing the temperature dependence of the rate coefficient of
OH + cyclohexene oxide. Error bars represent the total combined uncertainties. The black line
represents a modified Arrhenius fit to the data.

A modified Arrhenius expression was found to fit the data adequately over the temperature
range of 251–373 K:

182
$$k_1 = 7.20 \times 10^{-14} \exp\left(\frac{1349}{T}\right) \left(\frac{T}{300}\right)^{3.4}$$

183 These results are qualitatively consistent with the reactions of OH with other epoxides as well as with other oxygenates, which tend to exhibit curvature and/ or negative temperature 184 185 dependence below room temperature. This suggests, as discussed in case of 1,2-epoxybutane, 186 that pre-reactive complexes may be facilitating these reactions at low temperatures [13]. What 187 remains uncertain is to what extent these complexes enhance the overall rate coefficient when compared with the direct hydrogen abstraction mechanisms that are available to these 188 189 molecules. To guide this discussion, we present the temperature dependence of a variety of epoxides together with their alkane analogs in Figure 4. From this diagram, it is apparent that 190 for much of the atmospheric temperature range, epoxides tend to be less reactive than their 191 corresponding alkane structure. As discussed by El Othmani et al. (2021) [13], this reduction 192

in reactivity is likely to relate to the increased bond dissociation energy of C-H bonds 193 adjacent to the epoxide moiety. However, at lower temperatures, the OH rate coefficient of an 194 epoxide can be larger than that of its alkane analog. This phenomenon can be explained by the 195 increased stability of hydrogen-bonded van der Waals (vdW) complexes, which in turn 196 increases the probability of quantum tunnelling in these reactions, as has been observed for 197 other oxygenated molecules [20]. Besides this, there are other possibilities, such as the 198 existence of a submerged barrier, a low barrier, or a barrierless reaction towards products. In 199 200 such circumstances, quantum tunnelling may not contribute to the overall rate coefficient. 201 Submerged and low barriers are encountered frequently under atmospheric conditions such as the electrophilic addition of OH to alkenes [21]. Low barriers are also observed in certain 202 203 hydrogen abstraction reactions, especially where weak C-H bonds are present, as is the case of the reaction of OH + formaldehyde [22]. However, given that this is considered to be a 204 205 hydrogen abstraction mechanism, and accounting for the fact that the presence of the oxirane functionality is calculated to increase bond strength in neighbouring C–H bonds [23], we 206 207 favour the hypothesis that vdW complexes are enhancing the overall rate coefficient at low 208 temperatures through quantum tunnelling.



T (K)

Figure 4: A comparison between the temperature dependences of epoxides and their alkane

- analogs. Epoxides are abbreviated as follows: CHEXO (cyclohexene oxide), 1,2-BO (1,2-
- butylene oxide), PO (propylene oxide), ECH (epichlorohydrin), EO (ethylene oxide). All
- kinetic data are taken from the database of McGillen et al. (2020) [9], except for the recent

data of El Othmani et al. [13].

215 The temperature at which the rate coefficient of the epoxide overtakes its alkane counterpart – 216 after some necessary extrapolation – appears to follow the order cyclohexene oxide > 1,2epoxybutane > propylene oxide > epichlorohydrin > ethylene oxide. This also follows the 217 order of decrease in the number of C-H bonds contained within each of these pairs. 218 219 Simultaneously, it can be seen that the proportion by which the rate coefficient is decreased 220 becomes less as the number of C-H bonds increases. This is intuitive, since the fraction of C-H bonds adjacent to the epoxide (i.e. the least reactive sites) decreases as the total number of 221 222 C-H bonds grows, with the corollary being that, for larger epoxides, the reactivity would tend towards that of the alkane analog. 223

224 Assuming that our hypothesis is valid, and that the overall rate coefficient is affected by 225 quantum tunnelling effects brought about by vdW complexes, the lifetime of the vdW complex will affect the extent to which the rate coefficient is enhanced by tunnelling 226 227 processes. This lifetime increases as temperature (and kinetic energy) decreases. However, there are several other factors that can influence this phenomenon. One example is the binding 228 229 energy of the complex, which will be largely dictated by the facility with which a molecule forms hydrogen bonds with the OH radical co-reactant. Carboxylic acids, for example, form 230 particularly stable complexes, which reside in a potential energy well of ~ 33 kJ mol⁻¹ [24], 231 and as a result, their OH rate coefficients tend to be large, with a pronounced negative 232 233 temperature dependence even at high temperatures [25]. A second factor is the entropic cost 234 of forming the vdW complexes. These tend to have a cyclic structure, and as a consequence, 235 have the capacity to shut down free rotors within molecules, which has been calculated to affect the phenomenological rate coefficient under some conditions [26]. Cyclohexene oxide 236 237 is an interesting counterexample, in that it is purely cyclic to begin with, which should make the formation of the vdW complex more favourable energetically, a second factor contributing 238 to this phenomenon is that the oxirane cycle is expected to be out-of-plane of the C_6 cycle, 239 which may facilitate the participation of the neighbouring CH₂ group in a vdW complex. Both 240 of which represent potential reasons why the onset of negative temperature dependence 241 occurs at a higher temperature for Reaction (1) than with other epoxides. A further effect may 242

come from an increase in the rate of vibrational relaxion that is afforded to molecules of a
larger size, which would explain why the reaction of OH with ethylene oxide shows no
negative temperature dependence within the temperature range that it has been studied so far
[10].

Other interpretations of the overall u-shaped Arrhenius profiles of the epoxides are possible, for example, this would be anticipated from modified transition state theory in systems with negative activation energies [27]. However, in the absence of high-level calculations, we cannot assess whether or not this is a better explanation of our kinetic results compared with the statistical complexes mentioned above.

4. Conclusions

253 We present the first reported absolute kinetic measurements of the gas-phase reaction of OH + cyclohexene oxide as a function of temperature between 251 and 373 K. This work serves to 254 255 extend the overall knowledge on the reactivity of epoxides towards the OH radical. Our results indicate that the presence of the epoxide moiety in cyclohexene oxide leads to an 256 enhancement of the rate coefficient compared with its alkane analog, cyclohexane. This 257 suggests that the dominant loss process for this epoxide will be with atmospheric oxidants 258 such as the OH radical, and that acid-catalyzed ring-opening reactions for larger, more 259 reactive epoxides such as this may be of less importance. Assuming a representative 260 tropospheric OH concentration of 2×10^6 molecule cm⁻³, and a room temperature rate 261 coefficient for Reaction (1) of 6.51×10^{-12} cm³ molecule⁻¹ s⁻¹, we estimate from the following 262 equation: 263

$$264 \quad \tau = \frac{1}{k[\text{OH}]}$$

that the tropospheric lifetime, τ , of cyclohexene oxide is approximately 1 day. As it becomes oxidized, this bicyclic molecule is expected (by analogy to the atmospheric fate of cyclohexyl peroxy/ cyclohexyl alkoxy radicals) to lead to ring-opened products [28]. These have an increased capacity for forming multifunctional oxygenated species, which we expect can contribute to secondary organic aerosol formation.

270 Acknowledgements:

- 271 This work is supported by Labex Voltaire (ANR-10-LABX-100-01) and the European
- 272 Union's Horizon 2020 research and innovation programme through the EUROCHAMP-2020

- 273 Infrastructure Activity under Grant Agreement No. 730997 and the Marie Skłodowska Curie
- Actions Programme (690958-MARSU-RISE-2015). M.R.M. thanks Le Studium for their
- support over the duration of this project.

276 **References:**

- [1] R. Atkinson, S.M. Aschmann, J. Arey, E.C. Tuazon, Formation yields of epoxides and
 O(³P) atoms from the gas-phase reactions of O₃ with a series of alkenes, Int. J. Chem.
 Kinet. 26 (1994) 945–950. https://doi.org/10.1002/kin.550260908.
 [2] L. Wänghang, L. Barnes, K.H. Barker, Braduct and Mashanistic Study of the Basetian of
- [2] I. Wängberg, I. Barnes, K.H. Becker, Product and Mechanistic Study of the Reaction of
 NO₃ Radicals with α-Pinene, Environ. Sci. Technol. 31 (1997) 2130–2135.
 https://doi.org/10.1021/es960958n.
- [3] R.J. Cvetanović, Molecular Rearrangements in the Reactions of Oxygen Atoms with
 Olefins, Can. J. Chem. 36 (1958) 623–634. https://doi.org/10.1139/v58-088.
- [4] F. Paulot, J.D. Crounse, H.G. Kjaergaard, A. Kurten, J.M. St. Clair, J.H. Seinfeld, P.O.
 Wennberg, Unexpected Epoxide Formation in the Gas-Phase Photooxidation of
 Isoprene, Science. 325 (2009) 730–733. https://doi.org/10.1126/science.1172910.
- [5] J.T. Knudsen, R. Eriksson, J. Gershenzon, B. Ståhl, Diversity and Distribution of Floral
 Scent, Bot. Rev. 72 (2006) 1–120. https://doi.org/10.1663/0006 8101(2006)72[1:DADOFS]2.0.CO;2.
- [6] H.Q. Pham, M.J. Marks, Epoxy Resins, in: Wiley-VCH Verlag GmbH & Co. KGaA (Ed.),
 Ullmanns Encycl. Ind. Chem., Wiley-VCH Verlag GmbH & Co. KGaA, Weinheim,
 Germany, 2005: p. a09_547.pub2. https://doi.org/10.1002/14356007.a09_547.pub2.
- [7] M.G. Christianson, A.C. Doner, M.M. Davis, A.L. Koritzke, J.M. Turney, H.F. Schaefer, L.
 Sheps, D.L. Osborn, C.A. Taatjes, B. Rotavera, Reaction mechanisms of a cyclic ether
 intermediate: Ethyloxirane, Int. J. Chem. Kinet. 53 (2021) 43–59.
 https://doi.org/10.1002/kin.21423.
- [8] E.C. Minerath, M.J. Elrod, Assessing the Potential for Diol and Hydroxy Sulfate Ester
 Formation from the Reaction of Epoxides in Tropospheric Aerosols, Environ. Sci.
 Technol. 43 (2009) 1386–1392. https://doi.org/10.1021/es8029076.
- M.R. McGillen, W.P.L. Carter, A. Mellouki, J.J. Orlando, B. Picquet-Varrault, T.J.
 Wallington, Database for the kinetics of the gas-phase atmospheric reactions of organic compounds, Earth Syst. Sci. Data. 12 (2020) 1203–1216. https://doi.org/10.5194/essd-12-1203-2020.
- [10] K. Lorenz, R. Zellner, Rate Constants and Vinoxy Product Yield in the Reaction OH +
 Ethylene Oxide, Berichte Bunsenges. Für Phys. Chem. 88 (1984) 1228–1231.
 https://doi.org/10.1002/bbpc.198400053.
- [11] V.L. Orkin, V.G. Khamaganov, S.N. Kozlov, M.J. Kurylo, Measurements of Rate Constants
 for the OH Reactions with Bromoform (CHBr₃), CHBr₂Cl, CHBrCl₂, and Epichlorohydrin
- 310 (C₃H₅ClO), J. Phys. Chem. A. 117 (2013) 3809–3818. https://doi.org/10.1021/jp3128753.
- [12] A. Virmani, M.P. Walavalkar, A. Sharma, S. Sengupta, A. Saha, A. Kumar, Kinetic studies
 of the gas phase reaction of 1,2-propylene oxide with the OH radical over a
- 313 temperature range of 261–335 K, Atmos. Environ. 237 (2020) 117709.
- 314 https://doi.org/10.1016/j.atmosenv.2020.117709.
- [13] H. El Othmani, Y. Ren, Y. Bedjanian, S. El Hajjaji, C. Tovar, P. Wiesen, A. Mellouki, M.R.
 McGillen, V. Daële, Gas-Phase Rate Coefficient of OH + 1,2-Epoxybutane Determined

- between 220 and 950 K, ACS Earth Space Chem. (2021) acsearthspacechem.1c00050.
 https://doi.org/10.1021/acsearthspacechem.1c00050.
- [14] A. Mellouki, S. Téton, G. Laverdet, A. Quilgars, G. Le Bras, Kinetic studies of OH
 reactions with H₂ O₂, C₃ H₈ and CH₄ using the pulsed laser photolysis laser induced
 fluorescence method, J. Chim. Phys. 91 (1994) 473–487.
- 322 https://doi.org/10.1051/jcp/1994910473.
- [15] Y. Ren, M. Cai, V. Daële, A. Mellouki, Rate coefficients for the reactions of OH radical
 and ozone with a series of unsaturated esters, Atmos. Environ. 200 (2019) 243–253.
 https://doi.org/10.1016/j.atmosenv.2018.12.017.
- [16] M.R. McGillen, M. Baasandorj, J.B. Burkholder, Gas-Phase Rate Coefficients for the OH
 n-, i-, s-, and *t*-Butanol Reactions Measured Between 220 and 380 K: Non-Arrhenius
 Behavior and Site-Specific Reactivity, J. Phys. Chem. A. 117 (2013) 4636–4656.
 https://doi.org/10.1021/jp402702u.
- [17] Y. Ren, M.R. McGillen, V. Daële, J. Casas, A. Mellouki, The fate of methyl salicylate in
 the environment and its role as signal in multitrophic interactions, Sci. Total Environ.
 749 (2020) 141406. https://doi.org/10.1016/j.scitotenv.2020.141406.
- [18] F. Bernard, G. Eyglunent, V. Daële, A. Mellouki, Kinetics and Products of Gas-Phase
 Reactions of Ozone with Methyl Methacrylate, Methyl Acrylate, and Ethyl Acrylate, J.
- 335 Phys. Chem. A. 114 (2010) 8376–8383. https://doi.org/10.1021/jp104451v.
- [19] C.M. Tovar, A. Haack, I. Barnes, I.G. Bejan, P. Wiesen, Experimental and theoretical
 study of the reactivity of a series of epoxides with chlorine atoms at 298 K, Phys. Chem.
 Chem. Phys. 23 (2021) 5176–5186. https://doi.org/10.1039/D0CP06033J.
- [20] D.E. Heard, Rapid Acceleration of Hydrogen Atom Abstraction Reactions of OH at Very
 Low Temperatures through Weakly Bound Complexes and Tunneling, Acc. Chem. Res.
 51 (2018) 2620–2627. https://doi.org/10.1021/acs.accounts.8b00304.
- J.P. Senosiain, S.J. Klippenstein, J.A. Miller, Reaction of Ethylene with Hydroxyl Radicals:
 A Theoretical Study⁺, J. Phys. Chem. A. 110 (2006) 6960–6970.
- 344 https://doi.org/10.1021/jp0566820.
- [22] A. Zanchet, P. del Mazo, A. Aguado, O. Roncero, E. Jiménez, A. Canosa, M. Agúndez, J.
 Cernicharo, Full dimensional potential energy surface and low temperature dynamics of
 the H₂ CO + OH → HCO + H₂ O reaction, Phys. Chem. Chem. Phys. 20 (2018) 5415–
 5426. https://doi.org/10.1039/C7CP05307J.
- [23] P.C. St. John, Y. Guan, Y. Kim, B.D. Etz, S. Kim, R.S. Paton, Quantum chemical
 calculations for over 200,000 organic radical species and 40,000 associated closed-shell
 molecules, Sci. Data. 7 (2020) 244. https://doi.org/10.1038/s41597-020-00588-x.
- [24] J. Mendes, C.-W. Zhou, H.J. Curran, Theoretical Chemical Kinetic Study of the H-Atom
 Abstraction Reactions from Aldehydes and Acids by H Atoms and OH, HO₂, and CH₃
 Radicals, J. Phys. Chem. A. 118 (2014) 12089–12104.
- 355 https://doi.org/10.1021/jp5072814.
- 356[25] V.G. Khamaganov, V.X. Bui, S.A. Carl, J. Peeters, Absolute Rate Coefficient of the OH +357 $CH_3 C(O)OH$ Reaction at T = 287-802 K. The Two Faces of Pre-reactive H-Bonding, J.358Phys. Chem. A. 110 (2006) 12852–12859. https://doi.org/10.1021/jp064922I.
- [26] C.-W. Zhou, J.M. Simmie, H.J. Curran, Rate constants for hydrogen-abstraction by O'H
 from n-butanol, Combust. Flame. 158 (2011) 726–731.
- 361 https://doi.org/10.1016/j.combustflame.2010.11.002.
- I.N. Krasnoperov, J. Peng, P. Marshall, Modified Transition State Theory and Negative
 Apparent Activation Energies of Simple Metathesis Reactions: Application to the

- 364 Reaction CH $_3$ + HBr \rightarrow CH $_4$ + Br $^+$, J. Phys. Chem. A. 110 (2006) 3110–3120.
- 365 https://doi.org/10.1021/jp054435q.
- 366 [28] J. Platz, J. Sehested, O.J. Nielsen, T.J. Wallington, Atmospheric Chemistry of
- 367 Cyclohexane: UV Spectra of $c-C_6H_{11}^{\circ}$ and $(c-C_6H_{11})O_2^{\circ}$ Radicals, Kinetics of the Reactions 368 of $(c-C_6H_{11})O_2^{\circ}$ Radicals with NO and NO₂, and the Fate of the Alkoxy Radical (c-
- 369 C₆H₁₁)O[•], J. Phys. Chem. A. 103 (1999) 2688–2695. https://doi.org/10.1021/jp984195x.