

Theoretical and experimental study of peroxy and alkoxy radicals in the NO 3 -initiated oxidation of isoprene

L. Vereecken, P. T M Carlsson, A. Novelli, F. Bernard, S. S Brown, C. Cho, J. N Crowley, H. Fuchs, Wahid Mellouki, D. Reimer, et al.

▶ To cite this version:

L. Vereecken, P. T M Carlsson, A. Novelli, F. Bernard, S. S Brown, et al.. Theoretical and experimental study of peroxy and alkoxy radicals in the NO 3 -initiated oxidation of isoprene. Physical Chemistry Chemical Physics, 2021, 23 (9), pp.5496-5515. 10.1039/d0cp06267g. insu-03352185

HAL Id: insu-03352185 https://insu.hal.science/insu-03352185

Submitted on 23 Sep 2021

HAL is a multi-disciplinary open access archive for the deposit and dissemination of scientific research documents, whether they are published or not. The documents may come from teaching and research institutions in France or abroad, or from public or private research centers. L'archive ouverte pluridisciplinaire **HAL**, est destinée au dépôt et à la diffusion de documents scientifiques de niveau recherche, publiés ou non, émanant des établissements d'enseignement et de recherche français ou étrangers, des laboratoires publics ou privés.





PAPER

View Article Online
View Journal | View Issue



Cite this: *Phys. Chem. Chem. Phys.*, 2021, **23**, 5496

Theoretical and experimental study of peroxy and alkoxy radicals in the NO₃-initiated oxidation of isoprene[†]

L. Vereecken, **D*** P. T. M. Carlsson, **D** A. Novelli, **D** F. Bernard, **D**
S. S. Brown, **D*** C. Cho, **D** J. N. Crowley, **D** H. Fuchs, **D** W. Mellouki, **D**
D. Reimer, **D** J. Shenolikar, **C. Tillmann, **D** L. Zhou, **S**
A. Kiendler-Scharr **D** and A. Wahner **D**

The initial stages of the nitrate radical (NO₃) initiated oxidation of isoprene, in particular the fate of the peroxy (RO₂) and alkoxy (RO) radicals, are examined by an extensive set of quantum chemical and theoretical kinetic calculations. It is shown that the oxidation mechanism is highly complex, and bears similarities to its OH-initiated oxidation mechanism as studied intensively over the last decade. The nascent nitrated RO₂ radicals can interconvert by successive O2 addition/elimination reactions, and potentially have access to a wide range of unimolecular reactions with rate coefficients as high as 35 s⁻¹; the contribution of this chemistry could not be ascertained experimentally. The chemistry of the alkoxy radicals derived from these peroxy radicals is affected by the nitrate moiety, and can lead to the formation of nitrated epoxy peroxy radicals in competition with isomerisation and decomposition channels that terminate the organic radical chain by NO₂ elimination. The theoretical predictions are implemented in the FZJ-NO₃-isoprene mechanism for NO₃-initiated atmospheric oxidation of isoprene. The model predictions are compared against peroxy radical (RO₂) and methyl vinyl ketone (MVK) measurements in a set of experiments on the isoprene + NO₃ reaction system performed in the SAPHIR environmental chamber (IsopNO₃ campaign). It is shown that the formation of NO₂ from the peroxy radicals can prevent a large fraction of the peroxy radicals from being measured by the laser-induced fluorescence (ROxLIF) technique that relies on a quantitative conversion of peroxy radicals to hydroxyl radicals. Accounting for the relative conversion efficiency of RO2 species in the experiments, the agreement between observations and the theory-based FZJ-NO3-isoprene model predictions improves significantly. In addition, MVK formation in the NO₃-initiated oxidation was found to be suppressed by the epoxidation of the unsaturated RO radical intermediates, allowing the model-predicted MVK concentrations to be in good agreement with the measurements. The FZJ-NO₃-isoprene mechanism is compared against the MCM v3.3.1 and Wennberg et al. (2018) mechanisms.

Received 3rd December 2020, Accepted 8th February 2021

DOI: 10.1039/d0cp06267g

rsc.li/pccp

1 Introduction

Of the volatile organic compounds (VOCs) emitted to the atmosphere, isoprene is among the most important, contributing

half of the mass of non-methane VOCs released. Its tropospheric oxidation is predominantly initiated by hydroxyl (OH) radicals during the daytime, but at nighttime the lack of photolytic sources of OH shifts the main initiation channels to the nitrate radical,

^a Institute for Energy and Climate Research, Forschungszentrum Jülich GmbH, 52428 Jülich, Germany. E-mail: l.vereecken@fz-juelich.de

b Institut de Combustion, Aérothermique, Réactivité et Environnement (ICARE), CNRS (UPR 3021)/OSUC, 1C Avenue de la Recherche Scientifique, 45071 Orléans CEDEX 2, France

^c NOAA Chemical Sciences Laboratory, 325 Broadway, Boulder, CO 80305, USA

^d Department of Chemistry, University of Colorado Boulder, Boulder, CO 80209, USA

^e Atmospheric Chemistry Department, Max-Planck-Institut für Chemie, 55128 Mainz, Germany

[†] Electronic supplementary information (ESI) available: Additional oxidation schemes, rate coefficients, experimental data, modeling results, RO₂ speciation and conversion efficiencies, discussion of converter- and fluorescence cell specific chemistry, the full FZJ-NO₃-isoprene model, and calculated geometries, frequencies and energies for all intermediates and transition states. See DOI: 10.1039/d0cp06267g

[‡] Present address: Laboratoire de Physique et Chimie de l'Environnement et de l'Espace (LPC2E), Centre National de la Recherche Scientifique (CNRS), Université d'Orléans, Observatoire des Sciences de l'Univers en Région Centre – Val de Loire (OSUC), Orléans, France.

[§] Present address: College of Architecture and Environment, Sichuan University, Chengdu, China.

NO₃, and ozone, O₃. ²⁻⁶ Although isoprene emissions are predominantly biogenic and light-driven, residual isoprene is left during the night, allowing a sizable fraction of the emitted isoprene to be oxidized by NO₃ in the nocturnal boundary layer.⁷⁻⁹ Furthermore, under some conditions NO₃ oxidation can still contribute for a sizable fraction to daytime atmospheric VOC oxidation. 10,11

The OH-initiated reaction of isoprene has been well-studied, where the last decade has seen many studies examining the complex oxidation pathways, the formation of oxygenated products, and the regeneration of OH radicals.4,12-22 The oxidation was shown to comprise a rapidly branching mechanism where correct treatment of the site-specificity of the initial OH addition and subsequent (reversible) O2 addition is critical:

isoprene + OH
$$\rightarrow$$
 HO-isoprene radicals (4 isomers) (R1)
HO-isoprene + O₂ \leftrightarrow HO-isoprene-OO $^{\bullet}$ peroxy radicals
(8 isomers) (R2)

The product speciation is sensitive to the rate of unimolecular reactions of the peroxy radicals (RO₂) formed, i.e. redissociation by O2 loss or isomerisation by H-migration, in competition with more traditional bimolecular reaction of these RO₂ with NO, NO₃, HO₂ and R'O₂ co-reactants. Due to the critical role of unimolecular RO2 reactions in OH/HOx regeneration, the formation of highly oxidized organic molecules (HOMs), and of low-volatility compounds partitioning to the aerosol phase, these reactions have received significant attention in recent years, both for isoprene and for other VOCs. 23-33

Although the reaction of the NO₃ radical with isoprene can be expected to show the same complexity and to proceed through similar pathways, currently available mechanisms such as the Master Chemical Mechanism³⁴⁻³⁶ or the recent model by Wennberg et al.4 tend to include only a simplified version with a selected set of intermediates. Similar to the OH-initiated oxidation though, analyses based on the full branched reaction mechanism are necessary to elucidate the chemistry, and to decide which reactions can be omitted in specific reaction conditions. As indicated in a recent perspective on mechanism development,³⁷ the formulation of such (near-)explicit models is an important tool in tackling modern challenges facing atmospheric sciences. Literature data³⁸ suggests that nitrate substitution leads to slower radical chemistry compared to OH-substitution, and the relative importance of the individual channels can be expected to be different between OH- and NO₃-initiated isoprene chemistry. A recent review by Wennberg et al. 4 gives a good overview of the status quaestionis of isoprene oxidation by OH and NO₃, based on the available literature on the NO₃-initiated oxidation of isoprene up to now.³⁹⁻⁴⁸

In this work, we investigate several aspects of the first stages of the NO₃-initiated oxidation of isoprene, and of measurements of nitrated RO₂ radicals, as summarized in Fig. 1. First, we present a combined theoretical and experimental study on the initial steps in the isoprene + NO_3 + O_2 reaction mechanism, *i.e.* the formation and destruction of the initial set of 8 nitrated alkylperoxy radical isomers (called nitrate-RO₂ hereafter). The subsequent chemistry of the isoprene-NO3 alkylperoxy and alkoxy radicals is likewise examined in detail. Their fate as governed by the competition between unimolecular and bimolecular reactions is important not only for the atmospheric chemistry of isoprene, but also plays a critical role in the experimental detection of the nitrate-RO₂ radicals by a ROxLIF instrument. For the latter, we extend the

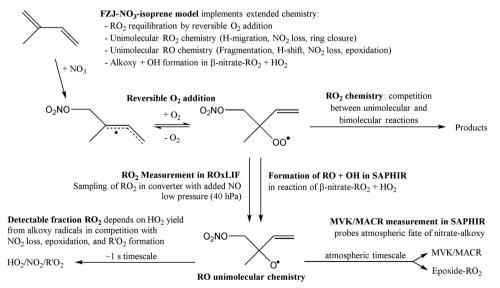


Fig. 1 Summarizing scheme showing the investigated steps, which includes the NO₃ and (reversible) O₂ addition (site- and stereospecificity omitted), unimolecular chemistry of the nitrate peroxy and alkoxy radicals, and interpretation of the experimental RO2 and MVK/MACR measurements. All chemistry is implemented in the FZJ-NO₃-isoprene model.

recent work by Novelli et al.49 on nitrate-substituted alkoxy radicals (called nitrate-RO hereafter) to the nitrate-RO derived from isoprene. The chemistry of these unsaturated alkoxy radicals can proceed by reversible epoxidation and subsequent O2 capture, which affects both the detection of RO2 in the ROxLIF instrument, and the yield of MVK and MACR in the SAPHIR chamber and the atmosphere. The chemistry characterized is implemented in the FZJ-NO₃-isoprene model.

2 Methodologies

2.1 Theoretical methodology

The nitrate-RO₂ and nitrate-RO radicals derived from isoprene + NO₃ were first optimized using the M06-2X/cc-pVDZ level of quantum chemical theory, 50,51 characterizing all conformers of reactants and transition states for the reactions studied. The resulting geometries were re-optimized at the M06-2X/aug-ccpVTZ level of theory,50 and combined with single point energy calculations on the lowest conformers at the CCSD(T)/aug-ccpVTZ level of theory. 52 ZPE corrections are done at the M06-2X/ aug-cc-pVTZ level of theory, with vibrational wavenumbers scaled by 0.971.53,54 All quantum chemical calculations were performed using the Gaussian-16 software suites.⁵⁵

The rate coefficients of the reactions are obtained using multi-conformer transition state theory, MC-TST, 56,57 incorporating the characteristics of all conformers in a rigid rotor harmonic oscillator approximation, as obtained at the CCSD(T)/ aug-cc-pVTZ//M06-2X/aug-cc-pVTZ level of theory. Tunneling is included using an asymmetric Eckart barrier correction. 58,59 At the chosen level of theory used here, the rate coefficients are expected to have an accuracy of a factor of 2 to 4. We also compare the rate coefficient predictions against available structureactivity relationships (SARs) for alkoxy decomposition 38,49 and H-migration, 60 and RO₂ radical H-migration. 33 The analysis of nitrate-RO2 thermal equilibrium population was likewise based on the ratios of the multi-conformer RO₂ partition functions. The method for calculating bulk rate coefficients across rapidly equilibrating groups of reactants is already described for conformer and isomer equilibration by internal rotation⁶¹ or H-migration;^{27,33} it is also applicable^{12,13} to RO₂ populations equilibrated by O2 addition/elimination as in the nitrate-RO2 radicals discussed in this work. Note that the rate of O2 addition forming the RO2 intermediates, and their reverse O2 elimination reactions, cannot be predicted a priori with the necessary accuracy for the task at hand, owing to the difficulties in characterizing the (near-)barrierless transition state on the flat potential energy surface for recombination of a doublet radical with a triplet biradical. We will thus base our analysis for the R to RO2 interconversion on the more reliable equilibrium constants, as discussed below.

The (de-)epoxidation reactions characterized in this work are fast, nearing the collision limit, and deviations from the Boltzmann distribution might occur. Any chemical activation effects depend on temperature, pressure, and the bath gas, and would be different for each source reaction of the epoxidizing

alkoxy radical as formed from the parent RO2 radical reacting with NO, NO₃, HO₂ and each of the individual R'O₂. Nguyen and Peeters²¹ examined the reaction rate of a similar epoxidation reaction based on energy-specific versus Boltzmann population based paradigms, but found only small differences. A second important criterion for thermalization is the rate of effective loss of conformers out of the epoxidation systems. In this work, these are unimolecular reactions and recombination with O2 removing the interconverting alkoxy and epoxy-alkyl radicals. The effective loss rates are typically slower than the (de-)epoxidation reactions, allowing for substantially more collisions than would be expected solely from the (de-)epoxidation rates, and hence provide better adherence to the thermal Boltzmann distribution across all conformers. To estimate the impact of chemical activation, we examined the fraction of prompt decomposition of 1-NO₃isoprene-2-O radicals, the main alkoxy radical in our system, to MVK + NO₂ (see ESI†).⁶² At 1 bar as in the SAPHIR chamber, we find that prompt decomposition is negligible, and all of the 1-NO₃-isoprene-2-O• radicals form epoxy-peroxy radicals. At 25 mbar, we find some prompt decomposition only at internal energies above 17 kcal mol⁻¹, and reaching a contribution of 10% only at 21 kcal mol⁻¹, while the internal energy is estimated to be on average less than that. As such, we estimate that chemical activation effects are not overly critical, and the product distributions predicted in this work are sufficiently accurate even if the absolute rate coefficient may carry a somewhat larger uncertainty, and the predicted detectability of the nitrate-RO₂ are likely somewhat overestimated. Quantifying the chemical activation effects, even in the low-pressure converter, are thus considered outside the scope of this work.

2.2 Experimental methodology

The experiments described here were part of a larger campaign on the NO₃-initiated oxidation of isoprene (IsopNO₃ campaign) conducted in the atmospheric simulation chamber SAPHIR. More details about the campaign can be found in Dewald et al.46 The SAPHIR chamber is made of a double-wall Teflon (FEP) film that is inert, and is kept under slightly higher than ambient pressure (by ~ 30 Pa) to avoid external air penetrating the chamber. Due to small leakages and air consumption by instruments, a steady replenishment flow keeps the overpressure constant, causing trace gases to be diluted at a rate of $\sim 6\% \text{ h}^{-1}$. More details regarding the chamber can be found elsewhere.63-65

For all three experiments described within this study, the chamber was cleaned before each experiment by flushing with more than 6 times its volume with ultra-pure synthetic air provided by mixing nitrogen and oxygen (Linde, >99.99990%). Isoprene, O₃ and NO₂ were injected several times over the course of one experiment. Between 1.8 and 6 ppbv of isoprene were injected directly from the liquid (99% purity, Sigma Aldrich), while O₃ was produced by a silent discharge ozonizer (O3onia) and added to reach concentrations between 40 and 110 ppbv. NO2 was added via calibrated flow controllers as a dilution of 519 ppm in N2 for concentrations between 3 and 25 ppbv. Two fans in the chamber ensure complete mixing of trace gases

within 2 min. The NO₃ oxidant is formed rapidly in the reaction of O₃ with NO₂:

$$NO_2 + O_3 \rightarrow NO_3 + O_2 \tag{R3}$$

Concentrations of HO2 and RO2 radicals were measured with the laser-induced fluorescence (LIF) instrument permanently in use at the SAPHIR chamber and described previously. 66,67 Briefly: the instrument measures HO2 by conversion to OH radicals in the fluorescence cell (~ 4 hPa) by reaction with NO. Several studies^{67,68} have highlighted how RO₂ radicals can interfere with the HO2 detection because the alkoxy radicals formed in the reaction of RO2 radicals with NO, may decompose and/or react with O₂ sufficiently fast such that a detectable amount of HO2 radical is produced despite the short residence time (<4 ms) in the fluorescence cell. In order to reduce the impact of this interference, the concentration of NO in the HO₂ detection cell was reduced to $\sim 2.5 \times 10^{13}$ molecule cm⁻³ in the experiments in this work. However, as discussed in detail in the ESI,† the modelled HO₂ still differs substantially by up to a factor 10 from the measured HO₂ radical concentrations, and at this time we are unable to ascertain whether this is due to missing chemistry in the model, remaining interference in the measurement, or a combination thereof. The analysis in this work will thus consider two limiting cases, one with the modelled HO2 concentration constrained to the measurement, and the other with the modelled HO2 unconstrained.

For the measurement of RO2 radicals using the ROxLIF system, these RO2 are first converted into alkoxy radicals in a converter (~25 hPa) by reactions with NO. Subsequent chemistry of these RO radicals leads to formation of HO2 radicals, which are sampled in the fluorescence cell (~ 4 hPa) downstream of the converter and are detected by OH fluorescence described above. The conversion efficiency through the ROxLIF system is calibrated using a reference RO₂ (CH₃OO). The final signal also includes the contribution from HO₂ radicals present in the air sampled from the chamber, and the RO2 concentration is derived by subtracting this contribution from the ROxLIF measurement based on the HO₂ LIF measurement described higher. A recent paper by Novelli et al. 49 highlights how the LIF technique is likely to be blind to specific nitrated RO₂ radicals due to the necessity of an OH or an HO2 radical to be formed for an RO2 radical to be detected. Specifically, it was found that the LIF technique cannot measure nitrated RO2 radicals formed from cis-2butene and 2,3-dimethyl-2-butene, as the corresponding alkoxy radicals decompose to NO₂ instead of forming HO_x radicals. Similarly, the theoretical rate predictions for isoprene alkoxy radical reactions by the SAR described in that paper indicate that many of the nitrate-RO2 radicals from isoprene would not form HO₂, and thus would not be detectable by the ROxLIF system. In this work, we estimate the conversion efficiencies of the dominant RO2 to detectable OH by explicit modelling of the converter and fluorescence cell chemistry (see ESI†).

Measurements of isoprene (Fig. S11, ESI†), as well as the sum of methyl vinyl ketone (MVK) and methacrolein (MACR)

were performed by VOCUS PTR-MS (Tofwerk AG and Aerodyne Research Inc.). The VOCUS isoprene concentration profiles were calibrated against the change in kOH and kNO3 (total OH and NO₃ reactivity measurements as shown for these experiments in Dewald et al. 46) at the time of injection, to correct for any dependence of the VOCUS signal on relative humidity. Our kinetic model (see below) finds MVK and MACR to be present in similar concentrations. Therefore, we convert the signal strength measured by the VOCUS to the summed concentration of MVK + MACR by applying the mean of their respective instrumental sensitivities. NO₃ concentrations (Fig. S11, ESI†) were measured by a custom-built cavity ring down spectroscopy instrument as described in Dewald et al. 46

3 Theoretical results on the initial NO₃ and O₂ addition on isoprene

The site- and stereo-specific NO₃ and O₂ addition chemical scheme for isoprene is reminiscent of the LIM^{12,13} mechanism for isoprene + OH, i.e. both OH and NO₃ addition leads to allylresonance stabilized alkyl radicals, which can reversibly add O2 on several radical sites forming distinct RO2 radicals. Such schemes for isoprene + OH are already implemented in the Master Chemical Mechanism, MCMv3.3.1, 36 and in the recent isoprene mechanism described by Wennberg et al.4 Fig. 2 depicts the scheme for the dominant NO3 radical addition channel on carbon C1 in isoprene, which constitutes⁴ 87% of the reaction flux. The ESI† has the corresponding schemes for addition on carbon C4, with a contribution of 13%, and on the inner carbons C2 and C3, which have only a minor contribution and are neglected here. The addition reaction is exothermic by $\sim 32 \text{ kcal mol}^{-1}$ for the formation of resonance-stabilized alkyl radicals. The redissociation of NO3-isoprene adducts to the reactants is negligible in our reaction conditions. Stereoisomerisation of the cis- and trans-alkyl radicals at thermal energies is slow compared to O2 addition and has no significant influence. Theoretical work by Peeters et al. 12,13 and Dibble 69 showed however that the internal rotation is fast at the internal energies available through the addition of the radical oxidant. As discussed in more detail in the ESI,† we adopt an initial distribution of 1:1 for cis:trans 1-NO3-isoprenyl, and 7:3 for cis: trans 4-NO₃-isoprenyl, based on these studies.

Similar to OH-adducts of isoprene, the O2 addition is not overly exothermic, ≤ 20 kcal mol⁻¹, and the O₂ addition is reversible, allowing re-equilibration of the RO₂ isomers by repetitive O2 elimination/addition events. This re-equilibration occurs in competition with unimolecular and bimolecular loss processes of the RO₂ radicals, as discussed in a later section. An a priori characterization of the O2 addition and elimination reaction rates at sufficient accuracy for a kinetic model is computationally very expensive due to the (nearly) barrierless addition process,12 and the complexity in the quantum chemical description of the spin states of the many unpaired electrons. At this time, we therefore choose not to predict rate coefficients for these reactions directly. Instead, we adopt O2

-00H

cis HPALD-I

PCCP

1 atm air (298 K) Pristine tropical forest (298 K) ONO₂ 5.3×10¹⁸ O₂ 5x108 NO, 109 HO2, 109 RO2 HO2/RO2/NO trans 1-ONO2-isoprene Ε-δ-1.4 $(E_r = -32.1 \text{ kcal mol}^{-1})$ $k \sim 2.5 \cdot 10^{-2} \text{ s}^{-1}$ = 1.5·10⁻³ s⁻¹ O₂NO \sim E-1-ONO₂-isoprene-4-OO 1,6-H-shift $E_r = -48.5 \text{ kcal mol}^{-1}$ HO2/RO2/NO Products $K = 2.2 \times 10^3 \text{ s}^{-1}$ + NO₃ $k = 4.7 \times 10^2$ $k \sim 2.5 \cdot 10^{-2} \text{ s}^{-1}$ 1.6×10⁷ s⁻¹ •oo $k < 10^{-6} \text{ s}^{-1}$ s-trans isoprene 1-ONO₂-isoprene-2-OO Unimolecular Products $E_r = 0.0 \text{ kcal mol}^{-1}$ $E_r = -50.8 \text{ kcal mol}^{-1}$ HO2/RO2/NO Products ONO₂ oo $k_{.02} = 170 \, s^{-1}$ cis 1-ONO2-isoprene $k = 1.2 \cdot 10^{-2} \text{ s}^{-1}$

Fig. 2 Reaction scheme for the site-specific addition of NO_3 on C1 of isoprene, and the subsequent stereo-specific addition of O_2 . The ESI† includes schemes for NO_3 -addition on carbons C2, C3 and C4. Co-reactant concentrations are taken as in Peeters *et al.*¹²

Z-1-ONO₂-isoprene-4-OO

 $E_r = -49.5 \text{ kcal mol}^{-1}$

addition rate coefficients as for the OH-isoprenyl + O_2 reaction in the MCM v3.3.1 as based on the available literature data^{12,13,18,36} and evaluated by Novelli *et al.*¹⁴ The detailed analysis of Novelli *et al.*¹⁴ showed that a suitable ratio of formation to destruction rates is critical for a correct product distribution. The rate coefficients for O_2 elimination from NO_3 -isoprene- O_2 radicals are then obtained from the forward O_2 -addition reaction rates and theory-derived equilibrium constants, similar to the approach by Peeters *et al.*¹³ More details, the temperature-dependent rate coefficients, and the equilibrium constants are provided in the ESI.†

 $(E_r = -31.1 \text{ kcal mol}^{-1})$

4 Theoretical results on nitrate-RO₂

4.1 Elementary reactions

Table 1 summarizes the rate coefficients obtained for the unimolecular reactions of RO_2 radicals formed in the isoprene + NO_3 + O_2 reaction. The theoretical results are compared against SAR predictions in the ESI.†

1,6-H-Migration of the α -nitrooxy H-atom (-CH₂ONO₂) is the most favorable transition state, followed by migration of the methyl H-atoms. 1,4-H-Migrations are never competitive, nor are H-migrations between trans-substituents of the double bond. HO₂ elimination with either the α-nitrooxy or the methyl H-atom was only examined for a single compound (1-ONO₂isoprene-2-OO*) but as expected this reaction has sizable barriers exceeding 26 kcal mol⁻¹, in agreement with earlier work, 70-73 and can be neglected. Ring closure reactions should be divided into three categories: formation of 5-membered peroxide rings with an endo-cyclic alkyl radical site, formation of 5-membered rings with an exo-cyclic radical site, and formation of 6-membered rings (here always with an endo-cyclic radical site). Most nitrate-RO2 discussed here only have access to the first category, which typically has higher barriers ≥25 kcal mol⁻¹, making them non-competitive. The barriers

are a direct result of the ring strain in the TS, where the double bond is still intact and reaching the outer alkenic carbon with a 5-membered ring structure induces significant ring strain. If, on the other hand, the ring closure occurs on the inner carbon of the double bond, as *e.g.* in 2-ONO_2 -isoprene- 1-OO^{\bullet} or 3-ONO_2 -isoprene- 4-OO^{\bullet} formed in the minor isoprene + NO₃ addition channels, the ring strain in the TS is significantly less and ring closure TS energies of $\sim 13\text{--}15$ kcal mol⁻¹ are found even for 5-membered rings. For 6-membered ring closure, here possible only in the latter two nitrate-RO₂, the ring strain is significantly reduced despite the endo-cyclic double bond in the TS, and attack on the outer alkenic carbon also has low barriers, 14--16 kcal mol⁻¹.

1,6-H-shift

Ζ-δ-1,4

Compared to the OH-substituted RO2 radicals formed in isoprene + OH, the unimolecular rate coefficients for nitrate-RO2 are generally slower. For example, the NO2-forming 1,6-Hmigration in Z-1-ONO2-isoprene-4-OO* forming HPALD has a calculated rate coefficient $k(298 \text{ K}) = 1.9 \times 10^{-2} \text{ s}^{-1}$, whereas the analogous OH-regenerating H-shift in Z-1-OH-isoprene-4-OO* has a predicted rate of $\sim 0.5 \text{ s}^{-1}$, $^{12-14,74}$ a factor of 25 faster. The few RO₂ for which faster reactions are accessible, such as ring closure in 2- and 3-ONO2-isoprene-RO2, are formed only in minor to negligible NO₃ addition channels on isoprene. Unimolecular reactions of nitrate-RO2 will thus be less important than for OH-RO2 under atmospheric conditions, and become negligible even for only moderately elevated NO_x, HO₂, and RO₂ concentrations. In the current experiments, the OH reaction still contributes for $\sim 10\%$ of the isoprene loss, and given the expected small yields through unimolecular channels in the NO₃-isoprene system, and the possibility of formation of isobaric products in other channels, products measurements such as for HPALD can likely not be used to verify a product yield prediction.

4.2 Equilibrium populations and bulk rate coefficients

As already discussed in detail in the literature on OH-initiated oxidation of isoprene and aromatic compounds, 12,13,75 a key

Table 1 Theoretical rate predictions for nitrated alkylperoxy radicals derived from isoprene + NO₃ + O₂, at the CCSD(T)/aug-cc-pVTZ//M06-2X/ aug-cc-pVTZ with MC-TST level of theory. Indicated are the ZPE-corrected barrier height (E_b , kcal mol⁻¹), the 298 K rate coefficient (k(298 K), s⁻¹), and the parameters for a Kooij expression k(T) = $A \times (T/K)^n \times \exp(-E_a/T)$ (A in s⁻¹, E_a in K). The rate coefficients are the rate of product formation across all equivalent H-atoms

<u> </u>		Machaniam and products	E	1(200 V)	4		
Reactant		Mechanism and products	E _b	k(298 K)	A 72 10=78	n	E _a
ONO_2	\circ	1,6-Migration of CH ₂ ONO ₂ H-atom forming OCHC(CH ₃)=CHCH ₂ OOH (HPALD I) + NO ₂	23.4	1.9×10^{-2}	7.72×10^{-78}	28.02	-4158
		Ringclosure to 5-membered ring	27.5	2.1×10^{-9}	2.07×10^9	0.42	13 062
	/	1,6-Migration of CH ₃ H-atom forming O ₂ NOCH ₂ C(C [•] H ₂)=CHCH ₂ OOH	50.4 ^a				
ONO ₂		1,6-Migration of CH ₃ H-atom forming O ₂ NOCH ₂ C(C*H ₂)=CHCH ₂ OOH	23.3	1.5×10^{-3}	2.58×10^{-84}	30.21	-4128
		Ringclosure to 5-membered ring	28.6	7.2×10^{-11}			13 292
		1,6-Migration of CH ₂ ONO ₂ H-atom forming OCHC(CH ₃)=CHCH ₂ OOH (HPALD I) + NO ₂	46.9 ^a				
/ `	<u>oo</u>	(III ALD I) + NO ₂					
O ₂ NO-	<u> </u>	Ringclosure to 5-membered ring	26.6	2.2×10^{-8}	3.87×10^4	2.13	12028
_	X	1,4-Migration of CH ₂ ONO ₂ H-atom forming NO ₂ + OCHC(CH ₃)(OOH)CH=CH ₂	33.1	1.8×10^{-8}	8.78×10^{-73}	26.48	827
•c	00′	1,4-Migration of CH ₃ H-atom forming O ₂ NOCH ₂ C(C [•] H ₂)(OOH)CH=CH ₂	35.9	1.6×10^{-10}	4.82×10^{-75}	27.35	2170
		HO ₂ elimination CH ₂ ONO ₂ H-atom forming O ₂ NOCH=C(CH ₃)CH=CH ₂	26.3	3.5×10^{-7}	4.09×10^{-38} 1.65×10^{-32}	16.41	6650
		HO ₂ elimination CH ₃ H-atom forming O ₂ NOCH ₂ C(=CH ₂)CH=CH ₂	28.8	6.1×10^{-9}		14.48	8418
oo•	ONO_2	1,6-Migration of CH ₂ ONO ₂ H-atom	22.3	5.4×10^{-2}	2.52×10^{-75}	27.06	-4374
		forming $HOOCH_2C(CH_3)$ =CHCHO (HPALD II) + NO_2 1,5-Migration of CH_3 H-atom forming $HOOCH_2C(C^{\bullet}H_2)$ =CHCH ₂ ONO ₂	25.2	3.3×10^{-4}	1.07×10^{-96}	34.33	-5178
\/		Ringclosure to 5-membered ring	27.4	3.1×10^{-9}	9.51×10^8		12 845
/				4	07		
·00		1,5-Migration of CH ₃ H-atom forming HOOCH ₂ C(C [•] H ₂)=CHCH ₂ ONO ₂ Ringclosure to 5-membered ring	24.4 26.7	4.8×10^{-4} 2.0×10^{-9}	2.94×10^{-97} 5.01×10^{7}		-5088 12514
/-	—ONO ₂	1,6-Migration of CH ₂ ONO ₂ H-atom forming	47.1^a	2.0 × 10	3.01 × 10	0.74	12 314
		$HOOCH_2C(CH_3) = CHCHO (HPALD II) + NO_2$					
	.oo*	1,5-Migration of CH ₃ H-atom forming CH ₂ =C(C [•] H ₂)CH(OOH)CH ₂ ONO ₂	24.0	8.5×10^{-4}	5.58×10^{-89}	32.05	-4050
\rightarrow		Ringclosure to 5-membered ring	27.7	5.1×10^{-9}	1.03×10^{7}	1.31	12722
	`—ONO₂						
·00—	ONO ₂	Ringclosure to 5-membered ring	14.4	7.7×10^{0}	1.04×10^{7}	1.19	6218
Ì	X	(R,S/S,R)-Product $(syn)(R,R/S,S)$ -Product $(anti)$	$14.5 \\ 14.4$	3.5×10^{0} 4.2×10^{0}	1.63×10^{7} 6.94×10^{6}	1.04 1.12	6348 6176
/		Ringclosure to 6-membered ring	14.7	2.1×10^{0}	2.69×10^{7}	0.91	6420
		1,5-Migration of CH_3 H-atom forming $HOOCH_2C(C^{\bullet}H_2)(ONO_2)CH = CH_2$	25.3	8.9×10^{-6}	6.45×10^{-40}	16.30	4235
	ONO ₂	Ringclosure to 5-membered ring	13.4	4.1×10^{1}	9.60 × 10 ⁹	0.12	5951
\rightarrow	\	(R,S/S,R)-Product $(anti)(R,R/S,S)-Product (syn)^b$	13.4 14.7	3.5×10^{1} 5.5×10^{0}	6.28×10^{11} 4.44×10^{11}	-0.57 -0.43	6060 6748
,	<u>00°</u>	Ringclosure to 6-membered ring	14.7 15.7	$5.5 \times 10^{\circ}$ 1.5×10^{0}	4.44×10^{13} 2.47×10^{13}	-0.43 -1.00	7384
		1,6-Migration of CH ₃ H-atom forming CH ₂ =C(C•H ₂)CH(ONO ₂)CH ₂ OOH	22.8	1.7×10^{-2}	8.97×10^{-67}	24.55	-2426

^a Energies at the M06-2X/aug-cc-pVTZ level of theory. Given the barrier height, CCSD(T) and rate calculations were not done. ^b Less favorable as the adjacent syn-positioned $-CH_3$ and $-ONO_2$ groups induce more geometric hindrance.

feature of the atmospheric chemistry of allylic radicals is the reversibility of the O_2 addition. For isoprene in particular this means that the RO_2 radicals can interconvert by redissociation and O_2 addition, in competition with unimolecular and bimolecular RO_2 loss processes. In this context, three RO_2 populations are of interest. The first is the nascent RO_2 distribution formed directly from the isoprene + NO_3 + O_2 reaction sequence. This distribution governs the product distribution at high rates of RO_2 loss, *e.g.* in experiments with very high co-reactant concentrations. The second is the equilibrium RO_2 population, established when the loss processes are negligible compared to re-equilibration by O_2 elimination/addition. Finally, there is the instantaneous RO_2 distribution, intermediate between the above two limiting

distributions and determined by the competition between RO₂ formation, reactive loss, and re-equilibration as governed by the specific reaction conditions; this distribution can be time-dependent if the environment (*e.g.* co-reactant concentrations) changes at a time scale comparable to the rate of population change.

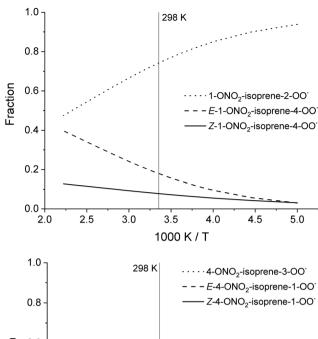
These distributions are derived and discussed in more detail the ESI.† Briefly: the nascent RO₂ distribution can in principle be derived from measured product ratios at high co-reactant concentrations (*e.g.* NO), where the re-equilibration is overwhelmed, but no sufficiently detailed data are available. In this work, we estimate the nascent distribution by assuming a *cis*: *trans* ratio for NO₃-isoprenyl radicals as calculated by Peeters *et al.*^{12,13} for the HO-isoprenyl radicals. Reaction rates of the subsequent O₂

addition are adopted from the MCM v3.3.1 for OH-isoprenyl + O₂, ³⁶ which are calibrated against the experimental data on RO₂ decomposition from Teng et al. 18 and evaluated in Novelli et al. 14 Combined, this yields the nascent RO₂ population (see ESI†). The equilibrium RO₂ populations can be predicted directly from the theoretical data. Strictly speaking, this distribution cannot be reached experimentally even in dilute conditions due to (slight) perturbations of the population due to unimolecular and bimolecular reactions. For the OH-initiated oxidation, it was found that in atmospheric conditions the instantaneous isoprene-RO2 concentration is intermediate between the nascent and equilibrium populations, and that kinetic models need to include all chemical pathways. 12-14 For nitrated RO2, unimolecular loss is slower and the instantaneous population is expected to be close to equilibrium distributions under atmospheric conditions, and under the conditions in our experiments.

To aid in the characterization of the nitrate-RO2, we provide the theoretically derived temperature-dependent equilibrium contributions to the population in Table 2, and shown in Fig. 3 (see ESI† for more populations). At temperatures below 450 K, the population is dominated by 1-ONO₂-isoprene-2-OO[•] isomers, the most stable of the RO2 isomers formed after the dominant NO3 addition on isoprene. The 4-ONO2-isoprene RO2 are not dominated by a single RO₂ isomer. The distribution of the RO₂ has its impact on the phenomenological rate coefficient, i.e. the bulk rate coefficient for product formation from the total pool of RO₂ isomers. For unimolecular reactions, these differ from the elementary reaction rates as the re-equilibration allows access to all reaction channels independent of the starting RO2 isomer, and because the effective

Table 2 Theoretical predictions for the equilibrium population for nitrated alkylperoxy radicals derived from isoprene + NO₃ + O₂, at the CCSD(T)/aug-cc-pVTZ//M06-2X/aug-cc-pVTZ with MC-TST level of theory. Indicated are the relative energies (kcal mol⁻¹) of the lowest conformer, the 298 K population fraction f (298 K), and the parameters for a Kooij expression $f(T) = F \times (T/K)^n \times \exp(-E_a/T)$ (E_a in K). This Boltzmann distribution is attained only in the absence of loss processes, but is closely adhered to under the conditions of our experiments (see ESI)

Reactant	$E_{ m rel}$	f(298 K)	F	n	Ea
ONO ₂ OO°	1.3	0.08	2.59×10^2	-0.96	788
ONO ₂	2.3	0.18	6.55×10^{9}	-3.18	1851
O ₂ NO	0.0	0.74	4.02×10^5	-2.10	365
OO° ONO ₂	0.3	0.20	1.03×10^{-3}	0.90	-34
*00—	0.8	0.40	2.72×10^2	-0.92	373
OO' ONO2	0.0	0.40	5.44 × 10	-0.50	-67



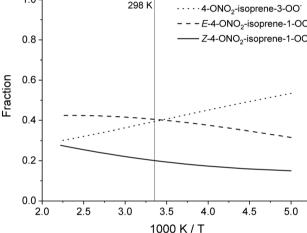


Fig. 3 Temperature-dependent equilibrium population contribution for the individual RO₂ isomers formed after NO₃ addition to C1 (top) or C4 (bottom) of isoprene.

reactant concentration for any particular channel is only a fraction of the total RO₂ concentration. In Table 3, we provide the bulk rate coefficients for the nitrated RO₂ in an equilibrium population; the experimental bulk rate coefficient can differ as the RO₂ distribution and re-equilibration will be different.

5 Theoretical results on nitrate-RO

Table 4 lists the predicted rate coefficients for the most important reaction pathways of the alkoxy radicals formed from the primary nitrate-RO2 from isoprene + NO3. The theoretical results are compared against SAR predictions in the ESI.† Decomposition reactions eliminating the nitrate-bearing moiety, and H-migration of the γ-ONO₂ hydrogen atoms are among the most important channels. These reactions lead to fragmentation of the nitrate moiety in the product γ-ONO₂ alkyl radicals, forming NO₂ and aborting the organic radical oxidation chain. In two cases, migration of a methyl H-atom is among the faster reactions, though these H-shifts are typically slower than migration of the γ-ONO₂

Table 3 Theoretical predictions for bulk rate coefficients of the main unimolecular loss channels for nitrated alkylperoxy radicals derived from isoprene + NO₃ + O₂, in their equilibrium concentrations, at the CCSD(T)/aug-cc-pVTZ//M06-2X/aug-cc-pVTZ with MC-TST level of theory. Indicated are the ZPE-corrected barrier height (kcal mol⁻¹), the 298 K rate coefficient (k(298 K), s⁻¹), and the parameters for a Kooij expression k(T) = $A \times (T/K)^n \times \exp(-E_a/T)$ (A = 1) (A = 1). The rate coefficients are the rate of product formation across all equivalent H-atoms

Reactant	Mechanism and products	$E_{ m b}$	k(298 K)	\boldsymbol{A}	n	$E_{\rm a}$
ONO ₂	Migration of CH ₂ -ONO ₂ H-atoms forming NO ₂ + O=CHC(CH ₃)=CHCH ₂ OOH (HPALD I)	24.7	1.5×10^{-3}	2.00×10^{-75}	27.06	-3369
	Migration of CH ₃ H-atoms forming	25.6	2.6×10^{-4}	1.69×10^{-74}	27.03	-2275
02NO	$O_2NOCH_2C(C^{\bullet}H_2) = CHCH_2OOH$ Total		1.7×10^{-3}	1.25×10^{-79}	28.62	-3663
ONO ₂ OO'						
·00—	Migration of CH ₂ ONO ₂ H-atoms forming NO ₂ + HOOCH ₂ C(CH ₃)=CHCHO (HPALD II)	22.7	1.1×10^{-2}	2.60×10^{-78}	27.97	-4410
↑ ONO₂	Migration of CH ₃ H-atoms forming	25.2	2.0×10^{-4}	8.02×10^{-95}	33.76	-4718
ONO ₂	$HOOCH_2C(C^{\bullet}H_2) = CHCH_2ONO_2$ Migration of CH_3 H-atoms forming $CH_2 = C(C^{\bullet}H_2)CH(OOH)CH_2ONO_2$	23.9	3.4×10^{-4}	3.04×10^{-88}	31.55	-4116
00° 1 0NO ₂	Total		1.1×10^{-2}	3.24×10^{-82}	29.36	-4732

hydrogen atoms. All the above nitrate-RO reactions are typically faster than the reaction of the nitrate-RO with O2, forming a carbonyl and HO2, thus often forgoing chain termination forming HO2 by formation of NO2 instead. It is important to note that reactions of the nitrate-RO are typically slower than the analogous reactions of hydroxylated alkoxy radicals formed in the OHinitiated oxidation of isoprene, enabling alternative reactions to become competitive. In particular, the adjacent double bond allows for epoxidation reactions (see Table 4), leading to the formation of nitrated epoxy alkyl radicals, which are isoenergetic with the parent nitrate-RO radicals within a few kcal mol⁻¹. Epoxidation reactions in unsaturated compounds has been studied before, mainly in the atmospheric oxidation of aromatic compounds, 75,76 and are found to be fast and reversible (see below). The competitive epoxidation has important ramifications for the predicted product distribution. For example, the main fate of 1-NO₃-isoprene-2-O• is now predicted to be formation of the epoxide, hampering formation of methyl vinyl ketone (MVK), a well-known product of atmospheric isoprene oxidation. This epoxidation channel would also preclude MVK formation as proposed by Wennberg et al.4 in the reaction of 1-NO3-isoprene-2-OO with HO₂. As the epoxidation is reversible, the final product formation from the nitrate-RO can only be assessed through an explicit chemical mechanism. Contrary to the ring closure reaction in nitrate-RO2, ring closure in the isoprene-derived nitrate-RO radicals across longer spans than epoxidation is not competitive.

6 Theoretical results for epoxy radicals

Chemical schemes for epoxidation and subsequent chemistry are shown in Fig. 4. Due to the highly branching nature of the chemistry, not all pathways were theoretically characterized, but rely on SAR predictions instead. The theoretical predictions available are discussed below.

6.1 Epoxy-alkyl radicals: ring breaking versus O2 addition

The epoxy-alkyl radicals formed from the nitrate-RO have two reaction pathways available: ring opening back to the nitrate-RO, or addition of an O2 molecule, forming an epoxy-nitrate-RO₂. The epoxy-alkyl radicals have an interesting impact on the stereo-specificity of the reaction, where the Z- and E-1-NO₃isoprene-4-O radicals form the same alkyl-epoxy radical (Table 5 and ESI†). As the internal rotation of the epoxymoiety is comparable in rate or faster than the epoxy ring opening,²¹ this enables Z/E-stereo-isomerisation by reversible epoxidation; similar stereo-isomerisation has been reported earlier by Nguyen and Peeters²¹ for other unsaturated alkoxy radicals. A different type of stereo-chemistry is found for the 1-NO₃-isoprene-2-O• radical, which leads to two stereo-specific alkyl-epoxy radicals with distinct chemistry (Table 5 and Fig. 4). Similar stereo-specific considerations apply to the intermediates formed after NO₃ addition on C4 of isoprene (see ESI†). As the epoxidation is essentially energy-neutral and the barriers for ring opening/closing are low, the ring opening is as fast as the epoxidation reaction, $k(298 \text{ K}) \sim 10^8 \text{ s}^{-1}$, enabling fast interconversion between the nitrate-RO and the epoxy-alkyl radical (Tables 4 and 5). The ultimate fate of the nitrate-RO is then determined by the competition between O2 addition on the epoxy-alkyl radical, versus the dissociation or H-migration in the nitrate-RO. Recombination reactions of larger alkyl radicals with O_2 are comparatively fast, $k(298 \text{ K}) \sim 5.6 \times$ 10^{-13} to 1.7×10^{-11} cm³ molecule⁻¹ s⁻¹.⁷⁷⁻⁸⁰ Contrary to the nitrate-RO2 discussed above, the product epoxy-RO2 are not expected to redissociate as the parent epoxy-alkyl radicals are not resonance stabilized. Adopting a value for O2 addition of

Table 4 Theoretical rate predictions for nitrate-RO radicals derived from isoprene + NO₃, at the CCSD(T)/aug-cc-pVTZ//M06-2X/aug-cc-pVTZ with MC-TST level of theory. Indicated are the ZPE-corrected barrier height (E_b , kcal mol⁻¹), the 298 K rate coefficient (k(298 K), s⁻¹), and the parameters for a Kooij expression $k(T) = A \times (T/K)^n \times \exp(-E_a/T)$ (A in s⁻¹, E_a in K). Reaction channels anticipated by SARs to be negligible are omitted

Reactant	Mechanism and products	E_{b}	k(298 K)	A	n	$E_{\rm a}$
ONO_2 O^{\bullet}	1,5-Shift of O ₂ NOCH ₂ H-atom forming	7.9	5.1×10^{7}	8.93×10^{-30}	13.31	-2629
	NO ₂ + O=CHC(CH ₃)=CHOH Epoxidation forming 1-NO ₃ -3,4-epoxy-isoprene-2-yl	5.6	2.3×10^{8}	1.62×10^{12}	-0.01	2622
>	Epoxidation forming 1-NO ₃ -5,4-epoxy-isoptene-2-yr	3.6	2.3 × 10	1.02 × 10	-0.01	2022
ONO ₂	1,5-Shift of CH ₃ H-atom forming O ₂ NOCH ₂ C(C•H ₂)=CH ₂ OH	9.7	2.2×10^{6}	2.08×10^{-37}	15.82	-2675
	Epoxidation forming 1-NO ₃ -3,4-epoxy-isoprene-2-yl	5.9	1.2×10^{8}	1.24×10^{10}	0.77	2682
>=						
O ₂ NO	Decomposition forming NO ₂ + CH ₂ O + MVK	9.5	2.7×10^5	2.69×10^{6}	2.24	4491
02110	Decomposition forming •CH ₃ + O ₂ NOCH ₂ C(=O)CH=CH ₂	13.6	8.0×10^2	1.00×10^6	2.47	6325
•0	Epoxidation forming syn-1-NO ₃ -2,3-epoxy-isoprene-4-yl	5.0	4.7×10^{8}	8.96×10^{9}	0.78	2207
Ŭ	Epoxidation forming <i>anti-</i> 1-NO ₃ -2,3-epoxy-isoprene-4-yl	4.7	9.8×10^{8}	4.24×10^{9}	0.92	1996
Q^{\bullet} QNO_2	1,5-Shift of CH ₂ ONO ₂ H-atom forming	7.9	2.7×10^{7}	1.35×10^{-27}	12.67	-1997
	HOCH ₂ C(CH ₃)=CHCH ₂ =O + NO ₂ Epoxidation forming 4-NO ₃ -1,2-epoxy-isoprene-3-yl	6.3	3.9×10^{7}	1.15×10^9	1.12	2906
••	Epontation forming 4 1003 132 epony isopicite 5 91	0.5	3.5 × 10	1.13 × 10	1.12	2300
ONO ₂	Epoxidation forming 4-NO ₃ -1,2-epoxy-isoprene-3-yl	7.3	8.6×10^6	8.91×10^8	1.09	3233
∞ .o•	Decomposition forming MACR + CH ₂ O + NO ₂	9.0	3.3×10^{5}	8.06×10^5	2.19	3981
>	Epoxidation syn-4-NO ₃ -2,3-epoxy-isoprene-1-yl forming	6.2	1.4×10^8	1.19×10^{12}	0.06	2795
ONO ₂	Epoxidation anti-4-NO ₃ -2,3-epoxy-isoprene-1-yl forming	6.3	5.2×10^{7}	2.31×10^{10}	0.54	2736
ONO ₂	Decomposition forming CH ₂ O + MVK + NO ₂	10.4	1.6×10^5	1.98×10^8	1.64	4901
0	4.5 Pinnelson Commission	14.9	8.8×10^{0}	6.92×10^{8}	0.87	6905
	1,5-Ring closure forming ONO ₂					
ONO_2	Decomposition forming MACR + NO ₂ + CH ₂ O	10.4	8.6×10^{4}	1.16×10^9	1.24	4931
\ \ \ \ \ \ \ \ \ \ \ \ \ \ \ \ \ \ \	1,5-shift of CH ₃ H-atom forming CH ₂ =C(C•H ₂)CH(ONO ₂)CH ₂ OH	10.2	3.4×10^5	5.53×10^{-33}	14.16	-1882
	1,5-Ring closure forming O ₂ NO	14.9	1.6×10^1	7.31×10^{11}	-0.08	7187
, o	Epoxidation forming <i>anti-</i> 5-NO ₃ -isoprene-2,3-epoxide-4-OH-1-yl	7.4	3.4×10^{7}	5.74×10^{13}	-0.49	3440
>	Epoxidation forming <i>syn</i> -5-NO ₃ -isoprene-2,3-epoxide-4-OH-1-yl	8.5	4.9×10^{6}	2.09×10^{16}	-1.40	4227
O_2NO — OH	Decomposition forming nitrooxy-methyl-acrolein + C [•] H ₂ OH	4.0	2.8×10^{9}	1.39×10^{6}	2.11	1314

 $k(298 \text{ K}) = 7.5 \times 10^{-12} \text{ cm}^3 \text{ molecule}^{-1} \text{ s}^{-1} \text{ leads, under atmo-}$ spheric conditions (0.2 atm O2), to a pseudo-first order rate coefficient of $k(298 \text{ K}) \approx 5 \times 10^7 \text{ s}^{-1}$. For many of the nitrate-RO radicals formed from isoprene, the main fate is then formation of an epoxy-nitrate-RO₂ radical.

The rate of opening of the epoxy-ring is of the same order of magnitude as the O₂ addition in most cases, such that bulk rate coefficients across the alkoxy/epoxy system are not valid. Still, for atmospheric modeling purposes, some model simplification remains possible. Between 250-350 K and 0.2 to 1 atm air, 1-NO₃-isoprene-2-O $^{\bullet}$ radicals convert to 68 \pm 2% anti-1-NO₃-2,3epoxy-isoprene-4-OO*, with the remainder forming syn-1-NO₃-2,3-epoxy-isoprene-4-OO*, while direct alkoxy radical reaction with O₂ or alkoxy dissociation to NO₂ constitute less than 0.1%. For 4-NO₃-isoprene-3-O $^{\bullet}$ radicals we find 26 \pm 3% anti-4-NO₃-2,3-epoxy-isoprene-1-OO*, with the remainder forming syn-4-NO₃-2,3-epoxy-isoprene-1-OO•, while direct reactions with O₂ and dissociation to NO2 constitute less than 0.4%. For the 1-NO₃-2,3-epoxy-4-OH-isoprene-5-yl and 5-NO₃-4-OH-isoprene-3-O radicals (Fig. 4) the near-exclusive fate is formation of

nitrated MACR + HCHO + HO2, owing to the fast decomposition in the alkoxy radical. For the other nitrate-RO2, the unimolecular reactions are more competitive against O2 addition in the epoxyalkyl radical, and the final product distribution shows stronger temperature- and pressure dependencies that are not readily reduced to a single value.

It is interesting to note that unsaturated, hydroxylated RO radicals are less likely to form epoxy-RO₂ radicals than unsaturated nitrate-RO radicals. Compared to a nitrate group, an -OH substituent tends to lead to faster isomerisation and decomposition reactions, 38,49,60 which often dominate over the O2 addition in the epoxy-alkyl intermediate. Examples include the fast elimination of C[•]H₂OH radicals from the β-OH-alkoxy radical in Fig. 4, or the fast H-migration in the δ-OH-alkoxy radical studied by Nguyen and Peeters. 21 This suggests that formation of epoxides could be more prevalent in nighttime NO3-initiated oxidation of terpenoids, compared to the OH-initiated oxidation dominant during daytime, which may have repercussions for aerosol formation and growth by reactive uptake. In judging the impact of epoxidation, one should also consider that

Fig. 4 Oxidation scheme showing the dominant pathways for 1-NO₃-isoprene-2-O• radicals formed in the NO₃-initiated oxidation of isoprene. The dotted arrows indicates alkoxy radical formation in the reaction of RO₂ with NO, NO₃, HO₂, or R'O₂; these reactions are not depicted. In the high-NO low-pressure conditions of the converter, anti-stereoisomers will be detectable by partially forming HO2, while syn-isomers will eliminate NO2 and can not be detected by ROxLIF.

subsequent chemistry of the epoxy radicals formed could form β-epoxy-alkyl radicals that de-epoxidize, and thus reduce the yield of epoxidized products. Fig. 4 shows an example for 1-NO₃-isoprene-2-O• radicals: about two thirds of this nitrate-RO radical forms anti-substituted epoxy-RO2, but subsequent H-migration in the product alkoxy radical allows for rapid de-epoxidation and fragmentation forming nitrated MACR + HCHO + HO₂ as the main product under oxidative conditions.

6.2 H-Migration reactions in epoxidized nitrate-RO₂ radicals

Table 6 lists a set of calculations on epoxy-nitrate-RO2 radicals derived from isoprene. H-Migration of an aliphatic or an α-ONO₂-H-atom across the epoxide functionality is an order of magnitude faster than the predictions by the SAR by Vereecken and Nozière for corresponding H-migrations in non-cyclic RO2 radicals. This contrasts with the results for epoxidized alkoxy radicals by Novelli et al.,49 who found little

Table 5 Theoretical rate predictions for ring opening in nitrate-epoxy-alkyl radicals derived from isoprene + NO₃, at the CCSD(T)/aug-cc-pVTZ//M06-2X/aug-cc-pVTZ with MC-TST level of theory. Indicated are the ZPE-corrected barrier height (E_b , kcal mol⁻¹), the 298 K rate coefficient (k(298 K), s⁻¹), and the parameters for a Kooij expression $k(T) = A \times (T/K)^n \times \exp(-E_a/T)$ (A in s⁻¹, E_a in K). The rate of recombination with O_2 molecules under atmospheric conditions is estimated at $k(298 \text{ K}) \approx 5 \times 10^7 \text{ s}^{-1}$ (see text)

Reactant	Products	$E_{\mathbf{b}}$	k(298 K)	\boldsymbol{A}	n	E_{a}
1-NO ₃ -3,4-epoxy-isoprene-2-yl	Z-1-NO₃-isoprene-4-O•	6.0	7.3×10^{7}	7.51×10^{8}	1.10	2556
	E-1-NO ₃ -isoprene-4-O•	6.3	$1.5 imes 10^8$	3.86×10^{10}	0.72	2877
syn-1-NO ₃ -2,3-epoxy-isoprene-4-yl	1-NO ₃ -isoprene-2-O•	5.6	3.4×10^{8}	7.42×10^{9}	0.95	2535
anti-1-NO ₃ -2,3-epoxy-isoprene-4-yl	1-NO ₃ -isoprene-2-O•	5.6	3.5×10^{8}	1.57×10^{10}	0.80	2489
4-NO ₃ -1,2-epoxy-isoprene-3-yl	Z-4-NO ₃ -isoprene-1-O•	6.9	4.9×10^{7}	3.46×10^{10}	0.77	3270
, i i i i	E-4-NO ₃ -isoprene-1-O•	7.6	2.8×10^{7}	9.63×10^{11}	0.37	3745
syn-4-NO ₃ -2,3-epoxy-isoprene-1-yl	4-NO ₃ -isoprene-3-O•	5.4	8.1×10^{8}	$8.15 imes 10^{10}$	0.65	2475
anti-1-NO ₃ -2,3-epoxy-isoprene-1-yl	4-NO ₃ -isoprene-3-O•	5.0	8.5×10^{8}	5.53×10^{9}	0.93	2142
anti-5-NO ₃ -isoprene-2,3-epoxide-4-OH-1-yl	5-NO ₃ -isoprene-4-OH-3-O•	4.7	1.2×10^{9}	$1.66 imes 10^8$	1.33	1652
<i>syn</i> -5-NO ₃ -isoprene-2,3-epoxide-4-OH-1-yl	5-NO ₃ -isoprene-4-OH-3-O•	5.4	5.4×10^8	4.04×10^{11}	0.24	2377

Table 6 Theoretical predictions for a series of epoxy-peroxy and epoxy-nitrate-peroxy radicals, at the CCSD(T)/aug-cc-pVTZ/M06-2X/aug-cc-pVTZ with MC-TST level of theory. Indicated are the ZPE-corrected barrier height (E_b , kcal mol⁻¹), the 298 K rate coefficient (k(298 K), s⁻¹), and the parameters for a Kooij expression k(T) = $A \times (T/K)^n \times \exp(-E_a/T)$ (A in s⁻¹, E_a in K)

Reactant	Mechanism and products	Stereo ^a	$E_{ m b}$	k(298 K)	A	n	E_{a}
0 ₂ NO	1,6-H-shift of O ₂ NOCH ₂ H-atom NO ₂ + OOOH		24.0	3.7×10^{-3}	1.77×10^{-83}	30.09	-4035
O₂NO , , , , , , , , , , , , , , , , , , ,	1,6-H-shift of CH_3 H-atom $O_2 NO OOH$ $O_2 NO OOH$		24.8	1.2×10^{-4}	1.71×10^{-96}	34.52	-4434
02N0	1,5-H-shift of α -epoxy H-atom O_2NO .	(R,S)/(S,R) (R,R)/(S,S) Geom. ave.	24.5 25.2	3.6×10^{-4} 9.7×10^{-5} 1.9×10^{-4}	1.35×10^{-93} 7.30×10^{-98} 9.92×10^{-96}	33.70 35.03 34.36	-4165 -4442 -4304

^a Stereo-designator and stereo-specific rate coefficient for molecules with 2 chiral centers. Also indicated is the geometric average over the stereoisomers, as used in the kinetic model.

influence of the ring structure for H-migration across an epoxide ring. Similar to the findings of Novelli *et al.*, we find that migration of an α -epoxy H-atom is not very favorable, despite the presence of an oxygen atom, and is only as fast as migration of an aliphatic H-atom. All the calculated H-migrations are slow, $k(298 \text{ K}) \leq 10^{-3} \text{ s}^{-1}$, and do not contribute significantly in our experimental conditions.

6.3 Isomerisation and decomposition of epoxidized nitrate-RO radicals

The rate coefficients for decomposition and isomerisation of a set of β-epoxidized alkoxy radicals are listed in Table 7. Decomposition forming an α-epoxy-alkyl radical is slow, due to high barriers owing to the increase in ring strain in these products. This is in agreement with our earlier work that found that a β -epoxy-moiety is less effective in lowering the barrier height for decomposition than alkyl or oxygenated substituents. 49 Likewise, the barrier heights for the unfavorable elimination of a bare methyl radical product are comparatively high, making this reaction slow. Elimination of a *CH₂ONO₂ radical, where possible, is the most favorable decomposition; this radical readily decomposes further to HCHO + NO₂. The decomposition barriers for all these processes are reproduced within 1 kcal mol⁻¹ by the SARs by Vereecken and Peeters³⁸ and Novelli et al. 38,49 The fastest reactions for the set of alkoxy radicals listed in Table 7 are syn-1,5-H-migrations across the epoxy moiety, either of a methyl H-atom, or more favorably of a -CH2ONO2 hydrogen leading to NO2 elimination. As already anticipated by Novelli et al.,49 the rate coefficients for H-migration across the epoxy moiety are within a factor of 2 of the rate of isomerisation in aliphatic alkoxy radicals (see SAR by Vereecken and Peeters^{57,60}), where the α-ONO₂ substituent has a similar impact on the rate as an alkyl group.

7 Chemical mechanism implementation

The reactions and their theory-derived rate coefficients described in the earlier sections embedded in extended oxidation mechanisms for the relevant RO₂ and RO radicals, are implemented in a zerodimensional box model, called FZJ-NO₃-isoprene henceforth, which can be used for modeling the trace gas concentration time series in the experiments.

As discussed higher, the rates of the re-equilibration reactions of the primary nitrate-RO₂ radicals by O₂-elimination/re-addiction are optimized to reproduce the theoretically derived RO₂ equilibrium distribution in the absence of other loss processes. Since the system of variables is under-determined, we choose to approximate the oxygen addition rates to have the same rates as for the alkyl radicals in the OH + isoprene system. ¹²⁻¹⁴ The ESI† lists k(T) values for all isoprene-derived RO₂ radicals, while the resulting rates at 298 K are illustrated in Fig. 2 for the main addition channel. Note that this approach only yields correct rate ratios between O₂ addition and elimination, where the absolute magnitude of the values is inherited from the isoprene + OH + O₂ system. The site- and stereo-specificity of the initial NO₃ addition is obtained from literature data (see above).

Unimolecular reaction rates for nitrate-RO₂, nitrate-RO, and epoxy-RO radicals from isoprene were taken from theoretical calculations in this work. Where necessary to derive extended oxidation schemes (see Fig. 4 and ESI†), these were supplemented by application of the pertinent SARs. 33,38,49,60 The RO₂ bimolecular rate coefficients and product distributions were derived using the structure–activity relationship (SAR) by Jenkin *et al.*, 81 which does not explicitly incorporate the effect of the nitrate substituent. However, for the reaction rates for nitrate-RO₂ + NO₃, we used the data by Dewald *et al.* 46 In addition, an OH-product channel is added to the reaction of β -ONO₂-RO₂ + HO₂, as introduced in earlier work. $^{4,41-43,49,82}$

As discussed in Novelli *et al.*, ⁴⁹ the mechanism for this reaction likely requires strong H-bonding between the nitrate group and the HO_x moiety, or at least an inductive effect by a neighbouring nitrate group, which is possible for β -nitrate- RO_2 + HO_2 but is unlikely to be effective for longer separations between the nitrate

Table 7 Theoretical predictions for a series of epoxy-alkoxy and epoxy-nitrate-alkoxy radicals, at the CCSD(T)/aug-cc-pVTZ/M06-2X/aug-cc-pVTZ with MC-TST level of theory. Indicated are the ZPE-corrected barrier height (E_b , kcal mol⁻¹), the 298 K rate coefficient (K(298 K), s⁻¹), and the parameters for a Kooij expression K(T) = $A \times (T/K)^n \times \exp(-E_a/T)$ (A in s⁻¹, E_a in K)

Reactant	Mechanism and products	Stereo ^a	E_{b}	k(298 K)	A	n	$E_{\rm a}$
0.00	1,5-H-Shift of O ₂ NOCH ₂ H-atom						
0.	NO ₂ + OH		8.8	6.0×10^6	4.14×10^{-16}	8.68	-477
	Decomposition		17.9	$1.5 imes 10^0$	3.65×10^{10}	1.02	8861
	$HCHO + O_2NO$						
0 0.	1,5-H-Shift of CH ₃ H-atom						
O ₂ NO	O₂NO OH		10.6	1.9×10^5	3.23×10^{-23}	10.99	-400
	Decomposition		18.3	4.3×10^{-1}	9.28×10^8	1.61	9134
	$HCHO + O_2NO$						
\ O*	Decomposition	(R,S)/(S,R)	9.9	4.0×10^4	2.44×10^{5}	2.28	4416
O ₂ NO	NO_2 + HCHO + 1,2-epoxy-3-butanone	(R,R)/(S,S)	11.4	1.1×10^{4}	2.33×10^{7}	1.83	5376
		Geom. ave.		2.1×10^4	2.38×10^{6}	2.06	4896
	Decomposition	(R,S)/(S,R)	14.5	1.7×10^2	5.12×10^6	2.22	6852
	$CH_3 + 1$ -ONO ₂ -3,4-epoxy-2-butanone	(R,R)/(S,S) Geom. ave.	13.9	$2.4 \times 10^{2} \ 2.0 \times 10^{2}$	$5.22 imes 10^{2} \ 5.17 imes 10^{4}$	3.52 2.87	6209 6530
	Decomposition	(R,S)/(S,R)	13.0	3.1×10^{3}	1.33×10^9	1.48	6372
	1,2-Epoxy-ethyl + 1-ONO ₂ -2-propanone	(R,R)/(S,S)	12.5	5.5×10^3	3.84×10^{8}	1.56	5978
	, I Jan	Geom. ave.		4.1×10^3	7.14×10^8	1.52	6175

^a Stereo-designator and stereo-specific rate coefficient for molecules with 2 chiral centers. Also indicated is the geometric average over the stereoisomers, as used in the kinetic model.

and peroxy groups. Contrary to the mechanism by Wennberg $et~al.^4$ (called CalTech from here onward), we therefore do not include this channel for the γ - and δ -nitrate-RO $_2$ radicals. At this time, we adopt a nitrate-RO + OH yield of \sim 50%, compatible with the available literature, $^{4,41-43,49}$ while retaining the total rate coefficient for an aliphatic RO $_2$ + HO $_2$ reaction. This potentially underestimates the reaction rate somewhat, as similarly to the acylperoxy + HO $_2$ reaction, the RO + OH product channel (occurring on the singlet electronic surface) does not compete against the ROOH channel (proceeding on the triplet surface) but is rather an additional reaction pathway that enhances the total reaction rate. 79,83,84

As we focus mainly on the formation and consumption of the initial RO_2 , the subsequent chemistry of the products following RO_2 uni- or bimolecular reactions is included following the CalTech mechanism or, if none is provided there, we adopt the chemistry as described by the Master Chemical Mechanism v3.3.1^{34–36} (available at http://mcm.leeds.ac.uk). The isoprene ozonolysis mechanism is updated based on the literature data and is described in detail in the ESI.† The chemistry following the NO_3 -addition on the central carbons of isoprene is not fully expanded in our current model. The yields for these channels are expected to be low, and we currently do not have product information that would allow determining these yields. These channels are rendered inoperable in the current model with a zero yield. The resulting FZJ- NO_3 -isoprene model is provided in the ESI.†

For modeling the current set of experiments, the model also incorporates chamber-specific processes. A dilution coefficient

was added for all trace gases in the model. This is necessary due to the replenishment flow required to keep the over-pressure in the chamber (see Experimental methodology). Isoprene, O₃ and NO₂ injections in the experiment were incorporated into the model as a short-period source reaction optimized to yield concentrations in agreement with their respective measurements, leaving these species concentrations otherwise unconstrained; Fig. S11 (ESI†) shows a comparison of the measured against modelled isoprene concentrations. The concentration of NO₃ was constrained to the measurement in order to reduce the impact of uncertainty in NO3 and/or N2O5 loss on the chamber wall, which can be significant⁴⁶ and variable in time. Temperature, pressure and water content were also constrained to the measurements. As discussed in detail in the ESI,† there is an unresolved discrepancy between the modelled HO2 concentration in the simulations, and the HO₂ measurement from the LIF system, with the latter higher by up to a factor of 10. Two limiting cases are considered: (i) the discrepancy is assumed to be solely due to missing sources of HO₂ radicals in the models, and therefore the modelled HO2 concentration is constrained to the measured HO2 radicals, and (ii) the discrepancy is assumed to be fully due to RO₂ radicals interfering in the LIF HO₂ measurement, 67 and the HO₂ and RO₂ measurement are corrected for accordingly. These two limiting cases allows bracketing the impact of the uncertainty on the HO₂ radical concentrations in the experiments described. It is important to underline that the chemical conditions within the experiments described in this study, specifically the lack of NO, result in much larger RO2 radical concentrations as compared to the HO₂ radicals (a factor of 10 more). Therefore,

even a small interference (less than 10%) from the RO₂ radicals would drastically affect the measured HO₂ radicals (Fig. S9, ESI†).

The main differences between the MCM v3.3.1, CalTech, and FZJ-NO₃-isoprene models can be summarized as follows. The CalTech mechanism by Wennberg et al. ignores the stereospecificity of the δ-NO₃-isoprene-OO isomers, lumping the Z- and E-isomers into a single species despite their distinct chemistry both at the RO2 and the subsequent RO stage. After NO₃ addition on isoprene, the CalTech model favors O₂ addition on the δ -position over the β -position, whereas the FZJ-NO₃isoprene model predicts a much higher contribution of the β-ONO₂-RO₂ radicals based on the theoretical Boltzmann distribution (Fig. 3). The CalTech mechanism also does not include the reversible epoxidation reactions for β-unsaturated nitrate-RO. Finally, the CalTech mechanism applies an OH-forming channel in the nitrate-RO₂ + HO₂ reaction irrespective of the distance between the -ONO2 and -OO substituents, whereas FZJ-NO3isoprene considers this path viable only for β-nitrate-RO₂. The MCM v3.3.1 model incorporates only a single nitrate-RO₂ isomer with limited subsequent chemistry. As such, it does not yet include nuances in chemistry such as the RO₂ re-equilibration (which is implemented for isoprene + OH), RO2 unimolecular reactions, epoxidation in nitrate-RO, or the OH-channel in nitrate- $RO_2 + HO_2$.

8 Prediction of the ROxLIF detectable RO₂ fraction

The RO₂ radicals are sampled from the SAPHIR chamber in the ROxLIF converter at a lower pressure (25 hPa), and NO is added; due to the low pressure, bimolecular reactions other than with NO and O2 are negligible. During the residence time in the ROxLIF converter, ~0.6 s, the RO2 radicals react with NO forming RO radicals, which in turn are expected to convert to HO₂, as described below. Finally, the ROxLIF system measures the HO₂ concentration by sampling in a fluorescence cell, where HO2 gets converted to OH in reaction with NO, and detected by LIF. The ROxLIF system thus measures the sum of HO₂ formed from RO₂ in the converter, and the HO₂ radicals already present in the sampled SAPHIR chamber air; subtracting the SAPHIR HO2 and OH concentrations as measured directly by two additional and separate fluorescence cells (OH and HO_x cells) then yields the HO_2 signal attributable to conversion of RO₂. Calibration of this signal relative to a known CH₃O₂ standard allows determination of absolute total RO₂ concentrations, thus accounting for residence time, wall losses, and other characteristics of the converter.

The observation of RO_2 radicals in the ROxLIF instrument thus hinges on the formation of OH or HO_2 radicals from the alkoxy radicals derived from these RO_2 radicals under the high-NO conditions of the converter. Aliphatic and hydroxylated alkoxy radicals react with O_2 (R5) and (R6), possibly after one or more decomposition steps, to form HO_2 and are thus typically detectable. However, as already studied in detail by Novelli *et al.*, ⁴⁹ nitrate-substituted RO_2 radicals can undergo chain termination

by decomposition of the nitrate group (R7), forming NO₂, and are thus undetectable in the ROxLIF measurement.

$$CH-O' \xrightarrow{+O_2} C=O + HO_2$$
 (R5)

Also, if the alkoxy radical isomerises, *e.g.* by H-migration or epoxidation, followed by O₂ addition, the resulting new RO₂ radical must again react with NO to allow HO₂ formation. Thus, dependent on the residence time and NO concentration in the converter, some RO₂ may not yield HO₂. Such additional steps can thus lead to reduced conversion of the parent RO₂ to HO₂.

To aid the interpretation of the RO₂ measurements in the NO₃-initiated oxidation experiments on isoprene, we modelled the fate of the RO₂ radicals under the reaction conditions in the converter (25 hPa, 0.55 ppmv of NO, 0.17% CO, residence time ~ 0.6 s), 85 using the relevant subsets of the FZJ-NO₃-isoprene model for the target RO2 radicals. From these model calculations, we find that the isoprene-derived nitrate-RO2 radicals, and the RO2 radicals formed in their subsequent reactions in the SAPHIR chamber, are not converted fully to OH or HO2 radicals but rather generate NO2 under the conditions in the converter, and will thus remain partially invisible in the LIF measurement of RO2. For example, at 298 K the main nitrate-RO2 species 1-NO3-isoprene-2-OO and 1-NO3-isoprene-4-OO are estimated to produce only 25% and 11-15% HO_x, respectively, in the fluorescence cell relative to the calibrating CH₃O₂ radical, with the remainder forming undetectable NO2 or remaining as one of the intermediate RO2. For the nitrate-RO2 formed in the minor addition channel, 4-NO₃-isoprene-3-OO• and 4-NO₃-isoprene-1-OO•, less than 3% are predicted to be detectable. The temperaturedependent detectability for all relevant nitrate-RO2 and nitrateepoxy-RO2 is listed in Table S2 in the ESI.† The ROxLIF instrument in use at the SAPHIR chamber is thus not expected to return the sum of all RO2 concentrations (called "total RO2" hereafter) as predicted in the model, but measurements instead correspond to the summation of all RO2 concentrations weighted by their speciated HO_r yields to obtain the so-called "detectable RO₂" sum. For non-nitrated RO2, we adopt unity HO2 formation efficiency relative to the calibrating CH₃O₂ radical.⁸⁵ As the relative nitrate-RO₂ radical detectability depends on the conditions in the converter and fluorescence cell, e.g. NO concentration, pressure, etc., the detectability can't be generalized to other ROxLIF instruments, and each system needs to be experimentally characterized. The a priori predictions of the detectability in the current work do not benefit from any such experimental calibration, and are thus affected by the combined uncertainties on temperature, pressure, converter and fluorescence cell residence time, wall losses, rate coefficients, chemical activation, and possible unknown reactions in a complex reaction mechanism. Several of these aspects are discussed in more detail in the ESI.† Overall, we

estimate an uncertainty of about a factor of 2 to 3 on the estimated relative conversion efficiency governing the detectability of RO2, mostly due to the uncertainties on the various rate coefficients in the kinetic model used to derive these conversion efficiencies. It must be stressed that the reduced O2 concentrations in the converter affects the chemistry rather significantly. Under atmospheric conditions, formation of epoxy-RO2 is expected to be more prevalent, whereas in the converter, direct alkoxy decomposition and isomerisation reactions are more competitive.

9 Comparison to experimental observations

9.1 Peroxy radical concentration

Modelling the experiments using the FZJ-NO₃-isoprene mechanism indicates that oxidation of isoprene by NO3 was the dominant degradation pathway, with 10-15% of isoprene oxidized each by ozone and hydroxyl radicals. Isoprene ozonolysis forms mainly stable products and has only a small contribution to the RO₂ pool; these ozone-RO2 are not discussed further in this work. RO2 radicals from the oxidation of isoprene by OH radicals contribute about 20% to the total RO2 according to our model, and all these RO₂ are detectable in the ROxLIF instrument. ^{38,49,60} The bulk of the RO₂ radicals in the reaction mixture of the experiments, however, is nitrate-RO2 radicals which, as discussed above, are only partially detectable (see Fig. S14 in the ESI†). As shown in Fig. 5 and additional figures in the ESI,† we predict for all three experiment days large discrepancies between the total RO2 and the RO2 detected by the ROxLIF instrument. The modelled detectable RO2, however, differs from the measured RO2 concentration only by about a factor of 2, if the FZJ-NO₃-isoprene chemical mechanism is applied. The fate of the nitrate-RO₂ is strongly affected by the O₂-driven RO₂ re-equilibration as implemented in the FZJ-NO₃isoprene model. This re-equilibration is rapid compared to the rate of RO₂ loss processes, such that the instantaneous RO₂ population is always close to the equilibrium fractions, with 1-NO₃-isoprene-2peroxy radicals being the dominant RO₂ species (Fig. 3), with 70 to 75% contribution in the 1-NO₃-isoprene peroxy radical pool, depending on the temperature. This tertiary peroxy radical acts as a reservoir species, owing to its comparatively slow bimolecular loss processes ($k \sim 1.6 \times 10^{-2} \text{ s}^{-1}$ for HO₂/RO₂/NO₃ combined, see below),81 and combined with the slow unimolecular reactions $(k \sim 1.8 \times 10^{-3} \text{ s}^{-1})$, Table 3) this leads to lifetimes of about 2 min for 1-NO₃-RO₂ radicals. In contrast, bimolecular and unimolecular reactions of 4-nitrooxy RO2 radicals have overall higher (pseudofirst order) rate coefficients (respectively 2.1×10^{-2} and 1.1×10^{-2} 10^2 s^{-1} , Table 3), have lifetimes of around 1 min, and contribute significantly less to the RO2 concentration. Table 8 list the contributions of the respective loss processes for each nitrate-RO₂. Overall, the majority of the nitrate-RO₂ are lost by reaction with HO₂ and NO₃. RO₂ + RO₂ reactions are never dominant, even for the experiment with the highest modelled peak RO₂ concentrations in excess of 8×10^9 molecule cm⁻³. Some nitrate-RO2 have a fast unimolecular loss channel, which can

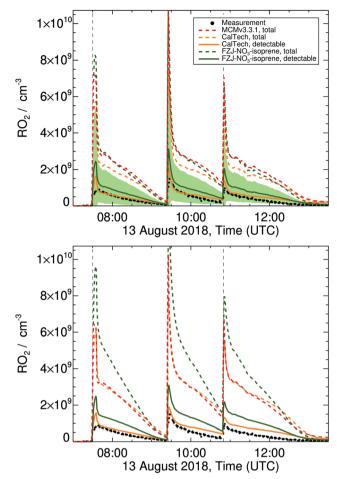


Fig. 5 Measured and modelled RO₂ concentration time profiles for the experiment on 13 Aug 2018, as described in Dewald et al., 46 with reaction conditions shown in ESI† Section K. Dashed lines represent the total RO2 predicted by the models; upper panel: model results with HO₂ constrained to measurements, bottom panel: unconstrained HO2. For the more detailed CalTech and FZJ-NO3-isoprene models, additional traces (solid lines) show the estimated detectable RO2, which can be compared to the measurements. The shaded area shows a factor of 2 uncertainty on the estimated conversion efficiency factors of the detectable RO₂ predicted by the FZJ-NO₃-isoprene model.

become the dominant loss path for these specific isomers but has only a small overall contribution.

If the MCM v3.3.1 mechanism instead of FZJ-NO₃-isoprene is used in the model, the nitrate-RO₂ population is represented by a single RO₂ isomer (E-1-NO₃-isoprene-4-OO•) and at room temperature only 15% of this RO₂ isomer would be detectable in the ROxLIF. However, due to the reduction in the MCM to only one RO2 isomer, measured and modelled RO2 concentrations can hardly be compared.

If the CalTech mechanism is applied, the predicted detectable RO2 also reproduces the experimental measurements well (Fig. 5), indicating that the more refined description of the nitrate-RO₂ radicals similar to the FZJ-NO₃-isoprene model is beneficial. The lower ratio of 1-NO₃-isoprene-2-OO[•] to 1-NO₃isoprene-4-OO radicals in the CalTech mechanism compared to the FZJ-NO₃-isoprene mechanism leads to a shorter chemical

Table 8 Modelled fates of the nitrate-RO₂, averaged across the three experiment days. HO_2 concentrations were in the range of $0.1-8\times10^8$ molecule cm $^{-3}$, NO $_3$ concentrations were in the range of 1–50 \times 10 8 molecule cm $^{-3}$, and sustained RO $_2$ concentrations were at 1–3 \times 10 9 molecule cm $^{-3}$ The range or value before the slash shows the fates when constraining HO2 concentrations to the measurement, and uses an HO2 concentration of 5×10^8 molecule cm⁻³ to estimate the lifetime. The values after the slash correspond to the unconstrained model, using 1×10^8 molecule cm⁻³ of HO₂ for the lifetime estimate

Reactant	Unimolecular	HO_2	NO_3	RO_2
ONO ₂ OO'	46-79%/49-82%	9-21%/2-4%	5-12%/5-12%	6-21%/10-35%
ONO ₂	_	36-44%/8-13%	20-25%/22-28%	31-44%/59-70%
O ₂ NO	_	63-64%/26-32%	35-38%/67-72%	0-1%/1-2%
All 1-NO₃-isoprene-RO₂ average lifetime: ~113/164 s	4-6%/4-7%	54-57%/20-27%	30-34%/53-59%	6-10%/12-17%
OO° ONO ₂	72-92%/76-93%	3-11%/1-2%	2-6%/2-7%	2-10%/3-16%
*00———————————————————————————————————	_	41-44%/9-14%	23-28%/27-32%	28-36%/51-65%
OO ONO2	_	53-55%/17-22%	31-35%/49-53%	11-15%/24-35%
All 4-NO ₃ -isoprene-RO ₂ average lifetime: $\sim 65/73$ s All isoprene-RO ₂ average lifetime: $\sim 107/153$ s	14-18%/15-19% 5-8%/5-8%	38-42%/10-15% 52-55%/19-25%	22-26%/30-36% 29-33%/51-56%	16-22%/30-43% 7-12%/14-20%

lifetime of the nitrate-RO₂ and hence lower RO₂ concentrations. Given the uncertainty of the estimated detectability, however, we cannot confirm that these lower predicted detectable RO₂ concentrations are in better agreement with the experiment. The RO₂ concentrations predicted with the CalTech mechanism are more constant over time, while the FZJ-NO3-isoprene mechanism follows a more gradual decrease in RO2 concentration (Fig. 5). This suggests that the modeling of the RO₂ population may be further improved by explicitly incorporating the distinct stereo-specific chemistry of Z- and E-nitrate-RO₂ radicals, and basing the nitrate-RO2 populations on the theoryderived equilibria, as done in FZJ-NO3-isoprene. Without accurate calibration of the detectability of the nitrate-RO2, it is hard to further characterize the relative performance of the CalTech and FZJ-NO₃-isoprene mechanisms on the RO₂ concentration. This is especially true for later times in the experiment where secondary chemistry becomes increasingly important, and the uncertainty in the modelled value increases as the chemical mechanism for these species has not yet been updated to the latest chemical insights.

Methyl vinyl ketone and methacrolein yields

Prominent stable products from isoprene oxidation are methyl vinyl ketone (MVK) and methacrolein (MACR), produced from and destroyed by various reaction channels such as ozonolyis, NO₃ and OH reactions. Therefore, differences between measured and modelled MVK and MACR concentrations can be caused by incorrect production or loss from either one of the pathways. For the conditions of the experiments in this work,

80% of isoprene is lost in the reaction with NO₃. In the FZJ-NO₃isoprene model, however, less than 1% of the modelled MVK and MACR concentrations originate from the NO₃ + isoprene oxidation. The remaining part is formed through the isoprene + OH chemistry (80%) and through ozonolysis (19%) although these two channels represent only ~ 10 –15% each of the isoprene loss. The FZJ-NO₃-isoprene mechanism reproduces the measured MVK + MACR concentrations within 25% (Fig. 6 and additional figures in the ESI†). This difference is close to the uncertainty of the MVK and MACR yields in the mechanism and the measurement uncertainty ($\pm 14\%$). The latter is partially due to the difference in sensitivities for MVK and MACR in the VOCUS PTR-MS, such that the comparison depends on the knowledge of the MACR to MVK ratio.

Applying the MCM v3.3.1 mechanism, MVK + MACR concentrations are reproduced within 15%, even though no formation of these compounds from NO₃ chemistry is included. This is compensated by a higher MVK yield from isoprene ozonolysis, compared to the FZJ-NO₃-isoprene scheme (see ESI†). In contrast to the FZJ-NO₃-isoprene and MCM v3.3.1 mechanisms, the CalTech mechanism overestimates MVK + MACR concentrations by between 250 to 400%, mainly due to the complete conversion of 1-NO₃-isoprene-2-O• radicals, formed in the 1-NO₃-isoprene-2-OO + HO₂/RO₂/NO₃ reactions, to MVK. In the FZJ-NO₃-isoprene model these nitrate-RO radicals are also formed, but their decomposition to MVK is overwhelmed by the epoxidation reactions described above. Without the competing epoxidation channel, the MVK + MACR concentration predicted by FZJ-NO₃-isoprene would even exceed that predicted by CalTech model, owing to the larger

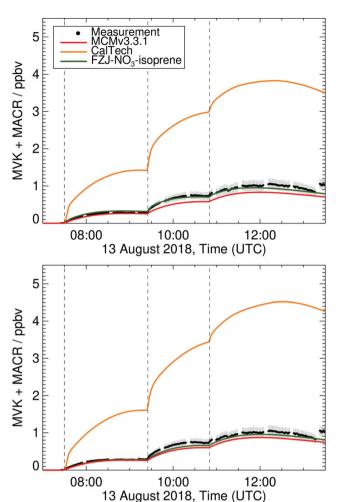


Fig. 6 Measured and modelled methyl vinyl ketone + methacrolein (MVK + MACR) concentration time profiles for the experiment on 13 Aug 2018 as described in Dewald et al., 46 with reaction conditions shown in ESI† Section K. Upper panel: Model results with HO $_{\!\!2}$ constrained to measurements; bottom panel: unconstrained HO $_{\!\!2}$. The measurement assumes equal amounts of MVK and MACR are present to account for the differing sensitivities. For the conditions present in these experiments, this assumption is validated by the modelling.

fraction of 1-NO₃-isoprene-2-OO $^{\bullet}$ radicals in the nitrate-RO₂ population. A prominent source of 1-NO₃-isoprene-2-O $^{\bullet}$ radicals is the reaction of nitrate-RO₂ + HO₂ forming nitrate-RO + OH (reaction (R4)). The need for OH formation in this channel as put to evidence by other experimental studies, ^{41–43} combined with the low measured MVK + MACR concentrations in our experiments indirectly validates the proposed epoxidation with O₂ addition chemistry in the FZJ-NO₃-isoprene model. Due to the competing, faster bimolecular reactions and its lower yield, the decomposition of the 4-NO₃-isoprene-3-OO $^{\bullet}$ to MACR only plays a minor role.

10 Conclusions

The NO_3 -initiated chemistry of isoprene appears to be as complex as the OH-initiated oxidation of isoprene. The available theoretical and experimental data indicates that, similar to the

LIM-mechanism for OH-initiated oxidation, 12,13 the initial steps of the isoprene + NO₃ mechanism must take the siteand stereo-specificity of the NO3 and O2 addition into account, as well as the re-equilibration of the RO2 isomers by O2 elimination/re-addition. The nitrate-RO2 radicals show several reaction channels that may be competitive in pristine environments. For the main NO3-addition channels on the outer carbons of isoprene, the dominant unimolecular reactions of the RO₂ formed, with k(298 K) up to $5 \times 10^{-2} \text{ s}^{-1}$, are the migration of the CH₂ONO₂ H-atoms, forming HPALD + NO₂, thus linking the mechanism to the OH-initiated oxidation of isoprene where HPALD is thought to be a key intermediate in OH regeneration. 14,19,86 The rate predictions for RO₂ H-migration are found to be in good agreement with a recent SAR by Vereecken and Nozière³³ for H-migration in RO₂ radicals. The rate coefficients for H-migration in nitrate-RO2 are generally slower than in hydroxylated RO2, such that the impact of unimolecular RO₂ chemistry in the atmosphere will be significantly less for isoprene + NO₃ than for isoprene + OH; at this time we have no experimental evidence for significant HPALD formation in the NO3-initiated oxidation. Only for the RO2 formed in the minor addition channels, i.e. with NO3 adding on the central carbons, are fast ring closure reactions with k(298 K) exceeding 1 s⁻¹ possible that might prove competitive against bimolecular reactions, and might lead to highly oxygenated molecules, albeit in small yields. We observed no products we could assign uniquely to these channels.

The chemistry of the nitrated alkoxy radicals shows several fast decomposition and isomerisation reactions leading to the fragmentation of the nitrate group, forming a carbonyl compound and NO₂. Decomposition and isomerisation reactions of nitrate-RO radicals are typically slower than in the analogous OHsubstituted alkoxy radicals, 38,49,60 allowing epoxidation reactions in unsaturated nitrate-RO to become competitive. The role of these epoxidized compounds is not fully elucidated yet, but has important impact on the predicted product formation. For example, the theoretical predictions indicate a very small yield of methyl-vinyl-ketone (MVK) from 1-NO3-isoprene-2-O radicals, contrary to expectations by Wennberg et al. 4 The predicted MVK + MACR yields are in good agreement with the experimental observations, provided epoxidation is taken into account. The formation of epoxides could indicate a higher propensity for aerosol formation at nighttime due to reactive uptake on particles. Still, a strong contribution of epoxidation also does not necessarily imply a high yield of epoxidized products, as the epoxide may undergo ring opening in subsequent reaction steps. For example, the dominant epoxidation channel in the important 1-NO3isoprene-2-O radical still leads mainly to non-epoxidized nitrated MACR, due to ring reopening after a hydrogen shift (Fig. 4).

As predicted in a recent study by Novelli *et al.*,⁴⁹ the observation of nitrated RO₂ radicals formed from isoprene using a LIF instrument by their conversion to alkoxy radicals and ultimately HO₂ with an excess NO is not straightforward, owing to the potential NO₂ elimination. When considering this chemistry in the comparison between model and experiment, we find that less than a third of the nitrate-RO₂ are detectable, and

agreement within a factor ~ 2 is obtained, subject to considerable uncertainties on the exact relative conversion efficiency.

Though the current work has characterized a large number of reactions important in the initial stages of the NO3-initiated oxidation of isoprene, further work is needed to elucidate the later stages of the chemistry. The theoretically characterized pathways may also be of importance in the NO3-driven atmospheric chemistry of other unsaturated organic compounds. Finally, though the results in this work are only weakly dependent on the HO₂ concentration, further investigation of the cause of the difference between modelled and measured HO₂ would be useful.

Author contributions

All authors contributed to the conceptualization, execution and discussion of the campaign on NO₃-initiated isoprene oxidation. LV performed the quantum chemical and theoretical kinetic calculations, and derived the oxidation schemes. PC, LV and AN implemented the mechanisms and performed the modeling studies. HF and SSB planned the experiments and organized them. RT and DR provided isoprene and MVK + MACR data. FB, JC, SSB, WM, JS, and LZ provided NO₃ data. AN and CC provided the RO₂ and HO₂ data. LV, AN, PC, and HF wrote the paper.

Conflicts of interest

There are no conflicts to declare.

Acknowledgements

This research has received support by Horizon 2020 Projects EUROCHAMP-2020 (grant no. 730997) and SARLEP (grant no. 681529).

References

- 1 A. B. Guenther, X. Jiang, C. L. Heald, T. Sakulyanontvittaya, T. Duhl, L. K. Emmons and X. Wang, The model of emissions of gases and aerosols from nature version 2.1 (MEGAN2.1): An extended and updated framework for modeling biogenic emissions, Geosci. Model Dev., 2012, 5, 1471-1492.
- 2 R. P. Wayne, I. Barnes, P. Biggs, J. P. Burrows, C. E. Canosa-Mas, J. Hjorth, G. Le Bras, G. K. Moortgat, D. Perner, G. Poulet, G. Restelli and H. Sidebottom, The nitrate radical: Physics, chemistry, and the atmosphere, Atmos. Environ., 1991, 25, 1-203.
- 3 R. Atkinson, Gas-phase tropospheric chemistry of organic compounds: A review, Atmos. Environ., 2007, 41(Supplement), 200-240.
- 4 P. O. Wennberg, K. H. Bates, J. D. Crounse, L. G. Dodson, R. C. McVay, L. A. Mertens, T. B. Nguyen, E. Praske, R. H. Schwantes, M. D. Smarte, J. M. St Clair, A. P. Teng, X. Zhang and J. H. Seinfeld, Gas-phase reactions of isoprene

- and its major oxidation products, Chem. Rev., 2018, 118, 3337-3390.
- 5 A. Geyer, B. Alicke, S. Konrad, T. Schmitz, J. Stutz and U. Platt, Chemistry and oxidation capacity of the nitrate radical in the continental boundary layer near Berlin, I. Geophys. Res.: Atmos., 2001, 106, 8013-8025.
- 6 B. J. Finlayson-Pitts and J. N. Pitts, Chemistry of the Upper and Lower Atmosphere: Theory, Experiments, and Applications, Academic Press, San Diego, 1999.
- 7 J. Liebmann, E. Karu, N. Sobanski, J. Schuladen, M. Ehn, S. Schallhart, L. Quelever, H. Hellen, H. Hakola, T. Hoffmann, J. Williams, H. Fischer, J. Lelieveld and J. N. Crowley, Direct measurement of NO₃ radical reactivity in a boreal forest, Atmos. Chem. Phys., 2018, 18, 3799-3815.
- 8 C. Warneke, J. A. de Gouw, P. D. Goldan, W. C. Kuster, E. J. Williams, B. M. Lerner, R. Jakoubek, S. S. Brown, H. Stark, M. Aldener, A. R. Ravishankara, J. M. Roberts, M. Marchewka, S. Bertman, D. T. Sueper, S. A. McKeen, J. F. Meagher and F. C. Fehsenfeld, Comparison of daytime and nighttime oxidation of biogenic and anthropogenic VOCs along the New England coast in summer during New England Air Quality Study 2002, J. Geophys. Res.: Atmos., 2004, 109, D10309.
- 9 S. S. Brown, W. P. Dube, J. Peischl, T. B. Ryerson, E. Atlas, C. Warneke, J. A. de Gouw, S. te, L. Hekkert, C. A. Brock, F. Flocke, M. Trainer, D. D. Parrish, F. C. Feshenfeld and A. R. Ravishankara, Budgets for nocturnal VOC oxidation by nitrate radicals aloft during the 2006 Texas Air Quality Study, J. Geophys. Res.: Atmos., 2011, 116, D24305.
- 10 J. M. Liebmann, J. B. A. Muller, D. Kubistin, A. Claude, R. Holla, C. Plass-Duelmer, J. Lelieveld and J. N. Crowley, Direct measurements of NO3 reactivity in and above the boundary layer of a mountaintop site: Identification of reactive trace gases and comparison with OH reactivity, Atmos. Chem. Phys., 2018, 18, 12045-12059.
- 11 J. Liebmann, N. Sobanski, J. Schuladen, E. Karu, H. Hellén, H. Hakola, Q. Zha, M. Ehn, M. Riva, L. Heikkinen, J. Williams, H. Fischer, J. Lelieveld and J. N. Crowley, Alkyl nitrates in the boreal forest: formation via the NO₃-, OHand O3-induced oxidation of biogenic volatile organic compounds and ambient lifetimes, Atmos. Chem. Phys., 2019, 19, 10391-10403.
- 12 J. Peeters, T. L. Nguyen and L. Vereecken, HOx radical regeneration in the oxidation of isoprene, Phys. Chem. Chem. Phys., 2009, 11, 5935-5939.
- 13 J. Peeters, J.-F. J. Müller, T. Stavrakou and V. S. Nguyen, Hydroxyl radical recycling in isoprene oxidation driven by hydrogen bonding and hydrogen tunneling: The upgraded LIM1 mechanism, J. Phys. Chem. A, 2014, 118, 8625-8643.
- 14 A. Novelli, L. Vereecken, B. Bohn, H.-P. Dorn, G. I. Gkatzelis, A. Hofzumahaus, F. Holland, D. Reimer, F. Rohrer, S. Rosanka, D. Taraborrelli, R. Tillmann, R. Wegener, Z. Yu, A. Kiendler-Scharr, A. Wahner and H. Fuchs, Importance of isomerization reactions for the OH radical regeneration from photo-oxidation of isoprene investigated in the

- atmospheric simulation chamber SAPHIR, *Atmos. Chem. Phys.*, 2020, **20**, 3333–3355.
- 15 J. Lelieveld, T. M. Butler, J. N. Crowley, T. J. Dillon, H. Fischer, L. Ganzeveld, H. Harder, M. G. Lawrence, M. Martinez, D. Taraborrelli and J. Williams, Atmospheric oxidation capacity sustained by a tropical forest, *Nature*, 2008, 452, 737–740.
- 16 K. H. Møller, K. H. Bates and H. G. Kjaergaard, The importance of peroxy radical hydrogen-shift reactions in atmospheric isoprene oxidation, *J. Phys. Chem. A*, 2019, 123, 920–932.
- 17 T. Berndt, Formation of carbonyls and hydroperoxyenals (HPALDs) from the OH radical reaction of isoprene for low-NOx conditions: Influence of temperature and water vapour content, *J. Atmos. Chem.*, 2012, **69**, 253–272.
- 18 A. P. Teng, J. D. Crounse and P. O. Wennberg, Isoprene peroxy radical dynamics, *J. Am. Chem. Soc.*, 2017, **139**, 5367–5377.
- 19 J.-F. Müller, T. Stavrakou and J. Peeters, Chemistry and deposition in the model of atmospheric composition at global and regional scales using inversion techniques for trace gas emissions (MAGRITTE v1.1) – Part 1: Chemical mechanism, *Geosci. Model Dev.*, 2019, 12, 2307–2356.
- 20 H. Fuchs, A. Hofzumahaus, F. Rohrer, B. Bohn, T. Brauers, H.-P. Dorn, R. Häseler, F. Holland, M. Kaminski, X. Li, K. Lu, S. Nehr, R. Tillmann, R. Wegener and A. Wahner, Experimental evidence for efficient hydroxyl radical regeneration in isoprene oxidation, *Nat. Geosci.*, 2013, 6, 1023–1026.
- 21 V. S. Nguyen and J. Peeters, Fast (*E*)–(*Z*) isomerization mechanisms of substituted allyloxy radicals in isoprene oxidation, *J. Phys. Chem. A*, 2015, **119**, 7270–7276.
- 22 J. Peeters and T. L. Nguyen, Unusually fast 1,6-H shifts of enolic hydrogens in peroxy radicals: Formation of the first-generation C2 and C3 carbonyls in the oxidation of isoprene, *J. Phys. Chem. A*, 2012, **116**, 6134–6141.
- 23 J. D. Crounse, F. Paulot, H. G. Kjaergaard and P. O. Wennberg, Peroxy radical isomerization in the oxidation of isoprene, *Phys. Chem. Chem. Phys.*, 2011, 13, 13607–13613.
- 24 J. D. Crounse, L. B. Nielsen, S. Jørgensen, H. G. Kjaergaard and P. O. Wennberg, Autoxidation of organic compounds in the atmosphere, *J. Phys. Chem. Lett.*, 2013, 4, 3513–3520.
- 25 G. da Silva, Oxidation of carboxylic acids regenerates hydroxyl radicals in the unpolluted and nighttime troposphere, *J. Phys. Chem. A*, 2010, 114, 6861–6869.
- 26 S. Wang, M. Riva, C. Yan, M. Ehn and L. Wang, Primary formation of highly oxidized multifunctional products in the OH-initiated oxidation of isoprene: A combined theoretical and experimental study, *Environ. Sci. Technol.*, 2018, 52, 12255–12264.
- 27 B. Nozière and L. Vereecken, Direct observation of aliphatic peroxy radical autoxidation and water effects: An experimental and theoretical study, *Angew. Chem., Int. Ed.*, 2019, 58, 13976–13982.
- 28 E. Praske, R. V. Otkjær, J. D. Crounse, J. C. Hethcox, B. M. Stoltz, H. G. Kjaergaard and P. O. Wennberg,

- Intramolecular hydrogen shift chemistry of hydroperoxy-substituted peroxy radicals, *J. Phys. Chem. A*, 2019, **123**, 590–600.
- 29 L. Xu, K. H. Møller, J. D. Crounse, R. Otkær, H. G. Kjaergaard and P. O. Wennberg, Unimolecular reactions of peroxy radicals formed in the oxidation of α -pinene and β -pinene by hydroxyl radicals, *J. Phys. Chem. A*, 2019, **123**, 1661–1674.
- 30 R. V. Otkjær, H. H. Jakobsen, C. M. Tram and H. G. Kjaergaard, Calculated hydrogen shift rate constants in substituted alkyl peroxy radicals, *J. Phys. Chem. A*, 2018, 112, 8665–8673.
- 31 A. Miyoshi, Systematic computational study on the unimolecular reactions of alkylperoxy (RO₂), Hydroperoxyalkyl (QOOH), and hydroperoxyalkylperoxy (O₂QOOH) radicals, *J. Phys. Chem. A*, 2011, 115, 3301–3325.
- 32 S. Sharma, S. Raman and W. H. Green, Intramolecular hydrogen migration in alkylperoxy and hydroperoxyalkylperoxy radicals: Accurate treatment of hindered rotors, *J. Phys. Chem. A*, 2010, 114, 5689–5701.
- 33 L. Vereecken and B. Nozière, H migration in peroxy radicals under atmospheric conditions, *Atmos. Chem. Phys.*, 2020, 20, 7429–7458.
- 34 M. E. Jenkin, S. M. Saunders and M. J. Pilling, The tropospheric degradation of volatile organic compounds: A protocol for mechanism development, *Atmos. Environ.*, 1997, 31, 81–104.
- 35 S. M. Saunders, M. E. Jenkin, R. G. Derwent and M. J. Pilling, Protocol for the development of the Master Chemical Mechanism, MCM v3 (Part A): Tropospheric degradation of non-aromatic volatile organic compounds, *Atmos. Chem. Phys.*, 2003, 3, 161–180.
- 36 M. E. Jenkin, J. C. Young and A. R. Rickard, The MCM v3.3.1 degradation scheme for isoprene, *Atmos. Chem. Phys.*, 2015, 15, 11433–11459.
- 37 L. Vereecken, B. Aumont, I. Barnes, J. W. Bozzelli, M. J. Goldman, W. H. Green, S. Madronich, M. R. McGillen, A. Mellouki, J. J. Orlando, B. Picquet-Varrault, A. R. Rickard, W. R. Stockwell, T. J. Wallington and W. P. L. Carter, Perspective on mechanism development and structure–activity relationships for gas-phase atmospheric chemistry, *Int. J. Chem. Kinet.*, 2018, 50, 435–469.
- 38 L. Vereecken and J. Peeters, Decomposition of substituted alkoxy radicals—part I: A generalized structure-activity relationship for reaction barrier heights, *Phys. Chem. Chem. Phys.*, 2009, **11**, 9062–9074.
- 39 T. Berndt and O. Böge, Gas-phase reaction of NO3 radicals with isoprene: A kinetic and mechanistic study, *Int. J. Chem. Kinet.*, 1997, **29**, 755–765.
- 40 I. Suh, W. Lei and R. Zhang, Experimental and theoretical studies of isoprene reaction with NO₃, *J. Phys. Chem. A*, 2001, 105, 6471–6478.
- 41 A. W. Rollins, A. Kiendler-Scharr, J. L. Fry, T. Brauers, S. S. Brown, H.-P. Dorn, W. P. Dube, H. Fuchs, A. Mensah, T. F. Mentel, F. Rohrer, R. Tillmann, R. Wegener, P. J. Wooldridge and R. C. Cohen, Isoprene oxidation by

nitrate radical: Alkyl nitrate and secondary organic aerosol yields, *Atmos. Chem. Phys.*, 2009, **9**, 6685–6703.

- 42 R. H. Schwantes, A. P. Teng, T. B. Nguyen, M. M. Coggon, J. D. Crounse, J. M. St Clair, X. Zhang, K. A. Schilling, J. H. Seinfeld and P. O. Wennberg, Isoprene NO₃ oxidation products from the RO₂ + HO₂ pathway, *J. Phys. Chem. A*, 2015, 119, 10158–10171.
- 43 A. J. Kwan, A. W. H. Chan, N. L. Ng, H. G. Kjaergaard, J. H. Seinfeld and P. O. Wennberg, Peroxy radical chemistry and OH radical production during the NO₃-initiated oxidation of isoprene, *Atmos. Chem. Phys.*, 2012, **12**, 7499–7515.
- 44 E. S. C. Kwok, S. M. Aschmann, J. Arey and R. Atkinson, Product formation from the reaction of the NO₃ radical with isoprene and rate constants for the reactions of methacrolein and methyl vinyl ketone with the NO₃ radical, *Int. J. Chem. Kinet.*, 1996, 28, 925–934.
- 45 D. Casanova, F. P. Rotzinger and M. Graetzel, Computational study of promising organic dyes for high-performance sensitized solar cells, *J. Chem. Theory Comput.*, 2010, 6, 1219–1227.
- 46 P. Dewald, J. M. Liebmann, N. Friedrich, J. Shenolikar, J. Schuladen, F. Rohrer, D. Reimer, R. Tillmann, A. Novelli, C. Cho, K. Xu, R. Holzinger, F. Bernard, L. Zhou, W. Mellouki, S. S. Brown, H. Fuchs, J. Lelieveld and J. N. Crowley, Evolution of NO₃ reactivity during the oxidation of isoprene, *Atmos. Chem. Phys.*, 2020, 20, 10459–10475.
- 47 M. A. H. Khan, B.-L. Schlich, M. E. Jenkin, M. C. Cooke, R. G. Derwent, J. L. Neu, C. J. Percival and D. E. Shallcross, Changes to simulated global atmospheric composition resulting from recent revisions to isoprene oxidation chemistry, *Atmos. Environ.*, 2021, 244, 117914.
- 48 J. Zhao and R. Zhang, A theoretical investigation of nitrooxyalkyl peroxy radicals from NO3-initiated oxidation of isoprene, *Atmos. Environ.*, 2008, **42**, 5849–5858.
- 49 A. Novelli, C. Cho, H. Fuchs, A. Hofzumahaus, F. Rohrer, R. Tillmann, A. Kiendler-Scharr, A. Wahner and L. Vereecken, Experimental and theoretical study on the impact of a nitrate group on the chemistry of alkoxy radicals, *Phys. Chem. Chem. Phys.*, 2021, DOI: 10.1039/d0cp05555g.
- 50 T. H. Dunning, Gaussian basis sets for use in correlated molecular calculations. I. The atoms boron through neon and hydrogen, *J. Chem. Phys.*, 1989, **90**, 1007–1023.
- 51 Y. Zhao and D. G. Truhlar, The M06 suite of density functionals for main group thermochemistry, thermochemical kinetics, noncovalent interactions, excited states, and transition elements: Two new functionals and systematic testing of four M06-class functionals and 12 other functionals, *Theor. Chem. Acc.*, 2008, **120**, 215–241.
- 52 G. D. Purvis and R. J. Bartlett, A full coupled-cluster singles and doubles model: The inclusion of disconnected triples, *J. Chem. Phys.*, 1982, **76**, 1910.
- 53 I. M. Alecu, J. Zheng, Y. Zhao and D. G. Truhlar, Computational thermochemistry: Scale factor databases and scale factors for vibrational frequencies obtained from electronic model chemistries, *J. Chem. Theory Comput.*, 2010, 6, 2872–2887.

- 54 J. L. Bao, J. Zheng, I. M. Alecu, B. J. Lynch, Y. Zhao and D. G. Truhlar, Database of Frequency Scale Factors for Electronic Model Chemistries (Version 4), http://comp.chem.umn.edu/freqscale/index.html.
- 55 M. J. Frisch, G. W. Trucks, H. B. Schlegel, G. E. Scuseria, M. A. Robb, J. R. Cheeseman, G. Scalmani, V. Barone, B. Mennucci, G. A. Petersson, H. Nakatsuji, X. Li, M. Caricato, A. V. Marenich, J. Bloino, B. G. Janesko, R. Gomperts, B. Mennucci, H. P. Hratchian, J. V. Ortiz, A. F. Izmaylov, J. L. Sonnenberg, D. Williams-Young, Ding, F. Lipparini, F. Egidi, J. Goings, B. Peng, Petrone, T. Henderson, D. Ranasinghe, V. G. Zakrzewski, J. Gao, N. Rega, G. Zheng, W. Liang, M. Hada, M. Eara, K. Toyota, R. Fukuda, J. Hasegawa, M. Ishida, T. Nakajima, Y. Honda, O. Kitao, H. Nakai, T. Vreven, K. Throssell, J. A. Mntgomery, Jr., J. E. Peralta, F. Ogliaro, M. J. Bearpark, J. J. Heyd, E. N. Brothers, K. N. Kudin, V. N. Staroverov, T. A. Keith, R. Kobayashi, J. Normand, K. Raghavachari, A. P. Rendell, J. C. Burant, S. S. Iyengar, J. Tomasi, M. Cossi, J. M. Millam, M. Klene, C. Adamo, R. Cammi, J. W. Ochterski, R. L. Martin, K. Morokuma, O. Farkas, J. B. Foresman and D. J. Fox, Gaussian 16, Revision B.01, Gaussian Inc., Wallington, CT, 2016.
- 56 D. G. Truhlar, B. C. Garrett and S. J. Klippenstein, Current status of transition-state theory, *J. Phys. Chem.*, 1996, **100**, 12771–12800.
- 57 L. Vereecken and J. Peeters, The 1,5-H-shift in 1-butoxy: A case study in the rigorous implementation of transition state theory for a multirotamer system, *J. Chem. Phys.*, 2003, **119**, 5159–5170.
- 58 C. Eckart, The penetration of a potential barrier by electrons, *Phys. Rev.*, 1930, **35**, 1303–1309.
- 59 H. S. Johnston and J. Heicklen, Tunneling corrections for unsymmetrical Eckart potential energy barriers, *J. Phys. Chem.*, 1962, **66**, 532–533.
- 60 L. Vereecken and J. Peeters, A structure–activity relationship for the rate coefficient of H-migration in substituted alkoxy radicals, *Phys. Chem. Chem. Phys.*, 2010, 12, 12608–12620.
- 61 L. Vereecken, A. Novelli and D. Taraborrelli, Unimolecular decay strongly limits concentration of Criegee intermediates in the atmosphere, *Phys. Chem. Chem. Phys.*, 2017, 19, 31599–31612.
- 62 L. Vereecken, G. Huyberechts and J. Peeters, Stochastic simulation of chemically activated unimolecular reactions, *J. Chem. Phys.*, 1997, **106**, 6564–6573.
- 63 F. Rohrer, B. Bohn, T. Brauers, D. Bruning, F. J. Johnen, A. Wahner and J. Kleffmann, Characterisation of the photolytic HONO-source in the atmosphere simulation chamber SAPHIR, *Atmos. Chem. Phys.*, 2005, 5, 2189–2201.
- 64 D. Poppe, T. Brauers, H.-P. Dorn, M. Karl, T. Mentel, E. Schlosser, R. Tillmann, R. Wegener and A. Wahner, OH-Initiated degradation of several hydrocarbons in the atmosphere simulation chamber SAPHIR, *J. Atmos. Chem.*, 2007, 57, 203–214.
- 65 E. Schlosser, B. Bohn, T. Brauers, H.-P. Dorn, H. Fuchs, R. Haeseler, A. Hofzumahaus, F. Holland, F. Rohrer, L. O. Rupp, M. Siese, R. Tillmann and A. Wahner,

- Intercomparison of two hydroxyl radical measurement techniques at the atmosphere simulation chamber SAPHIR, J. Atmos. Chem., 2007, 56, 187-205.
- 66 F. Holland, A. Hofzumahaus, R. Schafer, A. Kraus and H. W. Patz, Measurements of OH and HO2 radical concentrations and photolysis frequencies during BERLIOZ, J. Geophys. Res.: Atmos., 2003, 108, 8246.
- 67 H. Fuchs, B. Bohn, A. Hofzumahaus, F. Holland, K. D. Lu, S. Nehr, F. Rohrer and A. Wahner, Detection of HO₂ by laserinduced fluorescence: Calibration and interferences from RO₂ radicals, Atmos. Meas. Tech., 2011, 4, 1209-1225.
- 68 L. K. Whalley, M. A. Blitz, M. Desservettaz, P. W. Seakins and D. E. Heard, Reporting the sensitivity of laser-induced fluorescence instruments used for HO2 detection to an interference from RO2 radicals and introducing a novel approach that enables HO2 and certain RO2 types to be selectively measured, Atmos. Meas. Tech., 2013, 6, 3425-3440.
- 69 T. S. Dibble, Isomerization of OH-isoprene adducts and hydroxyalkoxy isoprene radicals, J. Phys. Chem. A, 2002, 106, 6643-6650.
- 70 H. Fuchs, S. Albrecht, I. Acir, B. Bohn, M. Breitenlechner, H.-P. Dorn, G. I. Gkatzelis, A. Hofzumahaus, F. Holland, M. Kaminski, F. N. Keutsch, A. Novelli, D. Reimer, F. Rohrer, R. Tillmann, L. Vereecken, R. Wegener, A. Zaytsev, A. Kiendler-Scharr and A. Wahner, Investigation of the oxidation of methyl vinyl ketone (MVK) by OH radicals in the atmospheric simulation chamber SAPHIR, Atmos. Chem. Phys., 2018, 18, 8001-8016.
- 71 X. T. Le, T. V.-T. Mai, K. C. Lin and L. K. Huynh, Low temperature oxidation kinetics of biodiesel molecules: Rate rules for concerted HO2 elimination from alkyl ester peroxy radicals, J. Phys. Chem. A, 2018, 122(42), 8259-8273.
- 72 J. A. Miller and S. J. Klippenstein, The reaction between ethyl and molecular oxygen II: Further analysis, Int. J. Chem. Kinet., 2001, 33, 654-668.
- 73 S. M. Villano, L. K. Huynh, H.-H. Carstensen and A. M. Dean, High-pressure rate rules for alkyl + O2 reactions. 1. The dissociation, concerted elimination, and isomerization channels of the alkyl peroxy radical, J. Phys. Chem. A, 2011, **115**, 13425-13442.
- 74 T. L. Nguyen, L. Vereecken and J. Peeters, HOx Regeneration in the oxidation of isoprene III: Theoretical study of the key isomerisation of the Z-δ-hydroxy-peroxy isoprene radicals, ChemPhysChem, 2010, 11, 3996-4001.
- 75 L. Vereecken, in Advances in Atmospheric Chemistry, Organic Oxidation and Multiphase Chemistry, ed. J. R. Barker, A. L. Steiner and T. J. Wallington, World Scientific

- Publishing Co. Pte. Ltd, Singapore, 1st edn, 2019, vol. 2, pp. 377-527.
- 76 L. Wang, R. Wu and C. Xu, Atmospheric oxidation mechanism of benzene. Fates of alkoxy radical intermediates and revised mechanism, J. Phys. Chem. A, 2013, 117, 14163-14168.
- C. A. Whelan, M. A. Blitz, R. Shannon, L. Onel, J. P. Lockhart, P. W. Seakins and D. Stone, Temperature and pressure dependent kinetics of QOOH decomposition and reaction with O2: Experimental and theoretical investigations of QOOH radicals derived from Cl + (CH₃)₃COOH, J. Phys. Chem. A, 2019, 123, 10254-10262.
- 78 T. M. Lenhardt, C. E. Mcdade and K. D. Bayes, Rates of reaction of butyl radicals with molecular-oxygen, J. Chem. Phys., 1980, 72, 304-310.
- 79 IUPAC Subcommittee on Atmospheric Chemical Kinetic Data Evaluation, Evaluated Kinetic Data, 2017, available at: http:// iupac.pole-ether.fr/index.html.
- 80 J. Zádor, H. Huang, O. Welz, J. Zetterberg, D. L. Osborn and C. A. Taatjes, Directly measuring reaction kinetics of OOOH - A crucial but elusive intermediate in hydrocarbon autoignition, Phys. Chem. Chem. Phys., 2013, 15, 10753-10760.
- 81 M. E. Jenkin, R. Valorso, B. Aumont and A. R. Rickard, Estimation of rate coefficients and branching ratios for reactions of organic peroxy radicals for use in automated mechanism construction, Atmos. Chem. Phys., 2019, 19, 7691-7717.
- 82 T. Kurtén, K. H. Møller, T. B. Nguyen, R. H. Schwantes, P. K. Misztal, L. Su, P. O. Wennberg, J. L. Fry and H. G. Kjaergaard, Alkoxy radical bond scissions explain the anomalously low secondary organic aerosol and organonitrate yields from α-pinene + NO₃, J. Phys. Chem. Lett., 2017, 8, 2826-2834.
- 83 A. S. Hasson, G. S. Tyndall, J. J. Orlando, S. Singh, S. Q. Hernandez, S. Campbell and Y. Ibarra, Branching ratios for the reaction of selected carbonyl-containing peroxy radicals with hydroperoxy radicals, J. Phys. Chem. A, 2012, 116, 6264-6281.
- 84 J.-P. Le Crâne, M.-T. Rayez, J.-C. Rayez and E. Villenave, A reinvestigation of the kinetics and the mechanism of the CH₃C(O)O₂ + HO₂ reaction using both experimental and theoretical approaches, Phys. Chem. Chem. Phys., 2006, 8, 2163-2171.
- 85 H. Fuchs, F. Holland and A. Hofzumahaus, Measurement of tropospheric RO2 and HO2 radicals by a laser-induced fluorescence instrument, Rev. Sci. Instrum., 2008, 79, 084104.
- 86 T. Berndt, N. Hyttinen, H. Herrmann and A. Hansel, First oxidation products from the reaction of hydroxyl radicals with isoprene for pristine environmental conditions, Chem. Commun., 2019, 2, 21.