

# Sensitivity of tropospheric ozone to halogen chemistry in the chemistry-climate model LMDZ-INCA vNMHC

Cyril Caram, Sophie Laval-Szopa, Anne Cozic, Slimane Bekki, Carlos A.

Cuevas, Alfonso Saiz-Lopez

### ► To cite this version:

Cyril Caram, Sophie Laval-Szopa, Anne Cozic, Slimane Bekki, Carlos A. Cuevas, et al.. Sensitivity of tropospheric ozone to halogen chemistry in the chemistry-climate model LMDZ-INCA vNMHC. 2021. insu-03466412v1

## HAL Id: insu-03466412 https://insu.hal.science/insu-03466412v1

Preprint submitted on 5 Dec 2021 (v1), last revised 29 Jul 2023 (v2)

**HAL** is a multi-disciplinary open access archive for the deposit and dissemination of scientific research documents, whether they are published or not. The documents may come from teaching and research institutions in France or abroad, or from public or private research centers. L'archive ouverte pluridisciplinaire **HAL**, est destinée au dépôt et à la diffusion de documents scientifiques de niveau recherche, publiés ou non, émanant des établissements d'enseignement et de recherche français ou étrangers, des laboratoires publics ou privés.



Distributed under a Creative Commons Attribution 4.0 International License



5



## Sensitivity of tropospheric ozone to halogen chemistry in the chemistry-climate model LMDZ-INCA vNMHC

Cyril Caram<sup>1</sup>, Sophie Szopa<sup>1</sup>, Anne Cozic<sup>1</sup>, Slimane Bekki<sup>2</sup>, Carlos A. Cuevas<sup>3</sup> and Alfonso Saiz-Lopez<sup>3</sup>

<sup>1</sup>Laboratoire des Sciences du Climat et de l'Environnement, LSCE/IPSL, CEA-CNRS-UVSQ, Université Paris-Saclay, Gifsur-Yvette, France

<sup>2</sup>Laboratoire Atmosphère, Milieux, Observations Spatiales, Institut Pierre Simon Laplace, LATMOS/IPSL, CNRS-UVSQ-Sorbonne Université, Guyancourt and Paris, France

<sup>3</sup>Department of Atmospheric Chemistry and Climate, Institute of Physical Chemistry Rocasolano, CSIC, Madrid, Spain

Correspondence to: Sophie Szopa (sophie.szopa@lsce.ipsl.fr)

- 10 Abstract. The atmospheric chemistry of halogenated species (Cl, Br, I) participates in the global chemical sink of tropospheric ozone and perturbs the oxidizing capacity of the troposphere, notably influencing the atmospheric lifetime of methane. Global chemistry-climate models are commonly used to assess the global budget of ozone, its sensitivity to emissions of its precursors, and to project its long-term evolution. Here, we report on the implementation of tropospheric halogens chemistry in the chemistry-climate model LMDZ-INCA and its effects on the tropospheric ozone budget. Overall, the results show that the
- 15 model simulates satisfactorily the impact of halogens on the photooxidizing system in the troposphere, in particular in the marine boundary layer. To elucidate the mechanisms and quantify the effects, standard metrics representative of the behavior of the tropospheric chemical system (O<sub>x</sub>, HO<sub>x</sub>, NO<sub>x</sub>, CH<sub>4</sub>, and NMVOCs) are computed with and without halogen chemistry. Tropospheric halogens in the LMDZ-INCA model lead to a decrease of 22% in the ozone burden, 8% in OH, and 33% in NOx. Additional sensitivity simulations show that the inclusion of halogens chemistry makes ozone more sensitive to perturbations
- 20 in CH<sub>4</sub>, NO<sub>x</sub>, and NMVOCs. Consistent with other global model studies, the sensitivity of the tropospheric ozone burden to changes from pre-industrial to present-day emissions is found to be ~20% lower when tropospheric halogens are taken into account.

#### **1** Introduction

- The atmospheric chemistry of halogenated species has been the focus of multiple studies early on because of its importance for the composition of the stratosphere and in particular the ozone layer (Molina and Rowland, 1974; Stolarski and Cicerone, 1974). The role of halogens in tropospheric chemistry has also been investigated but to a lesser extent than for stratospheric chemistry. With the progress of measurement techniques, marine aerosols were suspected to harbor and release reactive halogens into the gas-phase (Cicerone, 1981). Later on, halogenated species were found to be responsible for ozone destruction in the Arctic troposphere (Bottenheim et al., 1990; Oltmans and Komhyr, 1986). Meanwhile, natural and anthropogenic sources
- 30 of halogens have started to be identified and characterized (Graedel and Keene, 1995; Lobert et al., 1999; McCulloch et al., 1999; Carpenter, 2003; Platt and Hönninger, 2003). In recent years, the addition of halogenated species into atmospheric chemistry models have revealed their significant influence on the photo-oxidizing chemistry of the troposphere on a global scale (Saiz-Lopez et al., 2012a; Simpson et al., 2015). This influence arises from the high reactivity of atomic halogens (e.g., Cl, Br, I) and halogen oxides radicals (e.g., ClO, BrO, IO and higher oxides), which are produced in the atmosphere by the
- 35 decomposition of very short-lived halogenated substances (VSLS). These reactive halogens do not only destroy ozone but are also powerful oxidants, thereby contributing to the oxidization of organic and inorganic compounds throughout the troposphere.

The most important families of halogenated compounds for tropospheric chemistry are chlorine, bromine, and iodine. Details on their respective tropospheric chemistry can be found in review articles (e.g. Saiz-Lopez and von Glasow, 2012; Simpson et





- 40 al., 2015). The main effects about reactive halogen species is that they (1) modify the partitioning of  $HO_x$  ( $HO_2 + OH$ ) and nitrogen oxides ( $NO_x = NO_2 + NO$ ), (2) are involved in the oxidation of non-methane volatile organic compounds (NMVOCs) and mercury, (3) participate in the formation of new particles (Giorgi and Chameides, 1985; O'Dowd et al., 2002; von Glasow et al., 2004; Gómez Martín et al., 2020; Saiz-lopez et al., 2012), and (4) constitute a sink for tropospheric ozone at the global scale. Halogenated species play a role in the ozone and hydroxyl radical (OH) budgets and therefore influence the oxidative
- 45 capacity of the troposphere (Iglesias-Suarez et al., 2020). In addition, by influencing the abundances of methane, ozone and particles, which all are radiative active agents, halogens can indirectly affect the climate (Saiz-Lopez et al., 2012b; Hossaini et al., 2015; Sherwen et al., 2017).

The loss of ozone by halogens can be induced by iodine, bromine and chlorine species (Sherwen et al., 2016a) and can be caused by direct catalytic ozone destruction and reduction in ozone production through the removal of  $NO_2$  by halogen radicals.

- 50 Halogen chemistry is thought to be especially active in pristine atmospheres that host 60 to 70% of the global burden of tropospheric ozone (Holmes et al., 2013). Based on model calculations, the halogen-driven ozone loss is estimated to be around 30% in the marine boundary layer (von Glasow et al., 2002, 2004; Saiz-Lopez et al., 2014; Sherwen et al., 2016a) and 5% to 20% globally (Yang et al., 2005; Saiz-Lopez et al., 2012b, 2014; Sherwen et al., 2016a), going up to 25 to 30% in Badia et al., 2019. Consequently, it might be important to consider halogens in chemistry-climate models. It could also help to reconstruct
- 55 more reliably past atmospheric compositions (Saiz-Lopez et al., 2014; Young et al., 2013). Chemistry-climate models are often used to assess the importance of specific chemical species on large scales and how changes in anthropogenic and natural emissions of gases and aerosols since the preindustrial period may have affected the atmospheric composition and the global climate. Such global models are also used to evaluate the effects of international policies (e.g. air pollution abatement strategies) through model intercomparison projects (e.g. HTAP, ACCMIP, AerChemMIP) (Fiore et al.,
- 60 2009; Young et al., 2013; Stevenson et al., 2020). To this day, chemistry-climate models participating in ACCMIP exercises (Naik et al., 2013; Young et al., 2013), AerChemMIP (Collins et al., 2017; Stevenson et al., 2020) or CMIP6 (Griffiths et al., 2021) do not account for halogen chemistry.

The purpose of this work is to assess the potential importance of iodine, bromine and chlorine chemistry for global tropospheric ozone budget using such a global chemistry-climate model, the LMDZ-INCA model (Laboratoire de Météorologie Dynamique

- 65 (LMD) General Circulation Model, LMDZ; Interactions with Chemistry and Aerosols, INCA). This work first focuses on the integration of tropospheric halogens chemistry in the LMDZ-INCA model. First, we evaluate the performances of the model by comparing our simulations to results of the few equivalent models with halogen chemistry (concentrations and fluxes through reactions and mechanisms of sources and sinks) and to compilations of in-situ observations of halogenated species. The representation of this chemistry in our model is shown to be sufficiently satisfactory to simulate the impact of halogens
- 70 on the tropospheric photooxidizing system. Second, we investigate the sensitivity of ozone, methane and hydroxyl radical to perturbations in emissions of photooxidant precursors and explore changes in ozone burden and net destruction in simulations considering present-day (PD) and pre-industrial (PI) emissions. Finally, the last section recall key findings and we conclude with implications for chemistry-climate simulations of tropospheric ozone evolution.

#### 2 Methodology

#### 75 2.1 Model description

#### 2.1.1 LMDZ-INCA

LMDZ is an atmospheric general circulation model developed by Sadourny and Laval (1984). The primitive equations of the GCM are solved with a time step of 3 minutes, a large-scale transport of tracers is carried out every 15 minutes and the physical processes are calculated at a time interval of 30 minutes. The LMDZ model provides at each time step the physical quantities





80 (temperature, pressure, water vapor, turbulence, boundary layer, etc.) needed for the calculation of the reaction and transport constants in INCA.

INCA is an atmospheric chemistry model developed at LSCE (Laboratoire des Sciences du Climat et de l'Environnement).
The model takes into account the primary emissions from natural sources or by anthropogenic activities. It computes physical processes such as dry and wet deposition and photochemical reactions (Hauglustaine et al., 2004). The atmospheric concentration fields are computed by solving differential equations with a time step of 30 minutes.

The gaseous species included in the NMHC version v\_5.2.1 of the INCA chemistry model are in particular the inorganic species  $O_{x_0}$  NO<sub>x</sub> and HO<sub>x</sub> system as well as CH<sub>4</sub>, CO, non-methane hydrocarbons (NMHC), volatile organic compounds (NMVOCs) and their photooxidized products (Folberth et al., 2006). Biogenic emissions like those of isoprene are provided by the global vegetation model ORCHIDEE (Folberth et al., 2006). Anthropogenic emissions are based on the CEDS v2016-

90 07-2 emission inventory for the year 2010 (Hoesly et al., 2018).

The LMDZ-INCA model has been used and assessed in numerous model intercomparison exercises aimed at simulating the preindustrial, present and future tropospheric composition (e.g. Szopa et al., 2013), the Hemispheric Transport of Air Pollution (HTAP) or chemistry/climate interactions such as ACCMIP (Naik et al., 2013).

#### 2.1.2 Halogen chemistry

- 95 The chemistry of halogenated compounds implemented in LMDZ-INCA is essentially based on the scheme developed for CAM-Chem (Fernandez et al., 2014b; Ordóñez et al., 2012; Prados-Roman et al., 2015a; Saiz-Lopez et al., 2012b, 2014, 2015) and GEOS-Chem described in Sherwen et al. (2016b). In total, 42 halogenated species and 160 chemical reactions were added to the INCA chemical scheme. A complete list of the halogen chemistry implemented in LMDZ-INCA can be found in Tables S1, S2, S3, S4 and S5 provided in the supplement. This includes photolysis, gas-phase and heterogeneous reactions occurring
- 100 on sea salt and sulfate aerosols.

The heterogeneous chemistry on sea salt and sulfate aerosols is included while the heterogeneous bromine reactions on water droplets and ice crystals are not. A study by Badia et al. (2019) using WRF-Chem suggested that including heterogeneous halogen chemistry results in better Br<sub>y</sub> partitioning vertically, but contributes little (~6%) to ozone loss compared to gas-phase halogen chemistry (25%) on a global scale. The first aim of this work being to investigate the effect of halogenated chemistry

- 105 on ozone budgets, we decided to discard ice chemistry as a relevant compromise to ensure bromine recycling in the MBL. This choice allows to reproduce bromine-mediated ozone loss in the marine boundary layer and halogen-mediated ozone loss in the global troposphere. Photolysis reactions of halogens as well as relative quantum yields and absorption cross-sections are listed in Table S2. Uptake coefficients for heterogeneous reactions are reported in Table S5 and are based on literature values (Jacob, 2000; Sander et al., 2006; Ordóñez et al., 2012). Dry deposition is calculated with the Wesely scheme (Wesely, 1989)
- 110 while washout of gases by precipitation is simulated by using Henry's law constants detailed in Table S6.





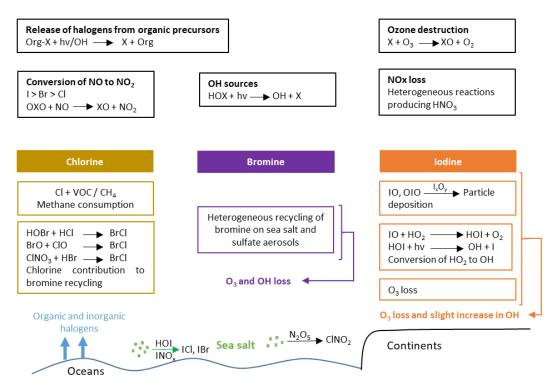


Figure 1: Schematic of the most important tropospheric chemical processes involving halogenated compounds (containing Cl, Br, I) as represented in LMDZ-INCA.

#### 2.2 Simulations

- 115 For these developments, LMDZ-INCA is used with a 3.75 ° × 1.9 ° resolution over 39 vertical layers. This resolution is lower than the resolution now commonly used in the CMIP6 model exercise, but it was the standard LMDZ resolution for CMIP5 and allows faster simulations necessary in model development phase. The LMDZ wind fields and sea surface temperature are nudged on ECMWF reanalysis for the year 2010 (climate is thus representative of PD in all simulations). The aerosol distribution and monthly variations considered for heterogeneous reactions comes from climatologies precomputed with the
- 120 same model and a consistent framework. All simulations cover 1 year (2010), and follow a spin-up period of one year. Three types of simulations have been performed to simulate (i) PD conditions, (ii) preindustrial conditions, and (iii) sensitivity to ozone precursors. For sensitivity tests, simulations with individual emission perturbations of photooxidant precursors (-20%) of NO<sub>x</sub>, CO and NMVOCs and concentration reduction (-20%) of CH<sub>4</sub>, were performed. For each type of simulation, two versions of the model are applied: one accounting for the halogen chemistry (called Halo simulations hereafter) and a reference
- 125 simulation without halogen chemistry called "NoHalo".

#### 2.2.1 Present-day set-up

Primary halogenated compounds can originate from both inorganic and organic sources. Inorganic species are reactive species emitted by different sources, but also result from atmospheric reactions (Simpson et al., 2015). Organic species are only of primary origin and photolyze in the atmosphere to form halogen radicals (Simpson et al., 2015). Table 1 shows the emissions

130 of halogenated compounds as considered in INCA. Organo-bromines (CHBr<sub>3</sub>, CH<sub>2</sub>Br<sub>2</sub>), organo-iodines (CH<sub>3</sub>I, CH<sub>2</sub>I<sub>2</sub>) and interhalogen species (CH<sub>2</sub>IBr, CH<sub>2</sub>ICl) are those used by the CAM-Chem model (Ordóñez et al., 2012).





Sources of organic chlorine are diverse, mainly originating from biological activity on the surface of the oceans and from forest fires. The emissions of these chlorocarbons are detailed in Table S7. In INCA, inorganic chlorine, HCl - the major reservoir of chlorine in the atmosphere - is considered as being emitted by sea salts (90 000 Gg Cl.yr<sup>-1</sup>) and by forest fires (6400 Gg

- 135 Cl.yr<sup>-1</sup>) (Lobert et al., 1999; Hossaini et al., 2016;). Note that more realistic but complex to implement approaches rely on pH dependent parameterization of the dechlorination of sea salts as considered in CAM-Chem and GEOS-Chem. HCl emissions from industrial sources (McCulloch et al., 1999) are neglected as recommended by Wang et al. (2019), to avoid overestimating HCl in urban areas. ClNO<sub>2</sub> is emitted by the heterogeneous reaction of N<sub>2</sub>O<sub>5</sub> on sea salt and produces 2217 Gg Cl.yr<sup>-1</sup>. CH<sub>3</sub>Br emissions are from oceanic origin (40%) and from agriculture (60%) (Barker et al., 2016) and represent 91 Gg of
- 140 Br.yr<sup>-1</sup> (Schmidt et al. (2016). IBr and ICl originate from the heterogeneous reaction of HOI, INO<sub>2</sub> and INO<sub>3</sub> on sea salt aerosols (Table S5) as recommended in other models (Saiz-Lopez et al., 2014; Sherwen et al., 2017), but without accounting for pH dependence (McFiggans et al., 2000).

The inorganic iodine distribution of emissions (HOI and  $I_2$ ) are from (Prados-Roman et al., 2015a) and have been computed by the CAM-Chem model in which the sea-air fluxes depend on the oxidation of aqueous iodide by atmospheric ozone on the

145 ocean surface (Carpenter et al., 2013; MacDonald et al., 2014), the deposition of ozone to the ocean surface, the sea surface temperature and the wind speed (Prados-Roman et al., 2015b).

#### 2.2.2 Preindustrial set-up

160

Only emissions from natural sources are considered to simulate the pre-industrial troposphere. Emissions of halogenated compounds from biomass burning are reduced to 10% of their current values (Wang and Jacob, 1998). The methane concentration is set at 700 ppbv (IPCC, 2014).

Organo-iodine emissions are almost unchanged between the PI and PD. For organo-bromines,  $CHBr_3$  and  $CH_2Br_2$  preindustrial emissions are equivalent to the PD ones, following the methodology of Parrella et al. (2012). A concentration of ~ 5 ppbv of  $CH_3Br$  is considered to match the recordings from ice cores (Saltzman et al., 2004). Preindustrial emissions of  $CH_3Cl$ ,  $CHCl_3$  and  $CH_2Cl_2$  (see table S7) are from (Carpenter et al., 2014; Carpenter, 2003; Hu, 2012; Montzka et al., 2011; Worton et al.,

155 2006). HOI and I<sub>2</sub> emissions are ~ 40% lower than today because they are sensitive to atmospheric ozone content which was lower in the pre-industrial era (Prados-Roman et al., 2015a; Sherwen et al., 2017). Global emissions for each primary halogenated compound are reported in Table 1.

Table 1: Emission of halogen gases for preindutrial and present-day simulations. Sources of long-lived species (CH<sub>3</sub>X, CH<sub>2</sub>X<sub>2</sub>, CHX<sub>3</sub>) are shown in terms of emissions. I<sub>2</sub> and HOI are the inorganic oceanic source that depends on surface ozone (Carpenter et al., 2013). IBr and ICl is released following gaseous iodine uptake on sea salt. ClNO<sub>2</sub> is emitted by absorption of N<sub>2</sub>O<sub>5</sub> on sea salt.

	$I(Tg I.an^{-1})$		Br (Tg Br.an <sup>-1</sup> )		Cl (Tg Cl.an <sup>-1</sup> )	
Compounds	Preindustrial	Present	Preindustrial	Present	Preindustrial	Present
CH <sub>3</sub> X	209	219	36	91	2081	2166
$CH_2X_2$	108	108	62	62	199	628
CHX <sub>3</sub>	-	-	506	506	236	315
HOI	1361	2448	-	-	-	-
$I_2$	34	59	-	-	-	-
CINO <sub>2</sub>	-	-	-	-	169	2217
CH <sub>2</sub> IBr	50	50	32	32	-	-
CH <sub>2</sub> ICl	168	168	-	-	47	47
IBr, ICl	-	-	495	799	1244	2008
HC1	-	-	-	-	96429	96429
Total	1930	3052	1131	1490	100406	103810





#### 3 Evaluation of model halogen simulations

Before assessing the sensitivity of the modelled ozone to halogen chemistry, we first evaluate the performances of the model regarding simulating halogen species. In order to do so, model outputs are compared to a range of halogen observations and

165 previous simulations from other models which contain halogen chemistry. An analysis of the model tropospheric budgets of key halogen species is also performed.

#### 3.1 Present-day budgets for halogenated species in LMDZ-INCA

In order to reflect the role played by the halogenated species in their respective cycle, inorganic halogens are presented hereafter under the name  $X_y$  which can be divided into HX and X\*. HX in LMDZ-INCA takes part in heterogeneous

- bimolecular reactions. In CAM-Chem and GEOS-Chem, the representation of this chemistry is more detailed: HX can associate with droplets or particles and dissociate (Fernandez et al., 2014b; Ordóñez et al., 2012; Prados-Roman et al., 2015a; Saiz-Lopez et al., 2012b, 2014, 2015) and GEOS-Chem described in Sherwen et al. (2016b). X\* is subdivided into two: the reservoir species X<sub>2</sub>, HOX, XNO<sub>2</sub>, XNO<sub>3</sub> and which have a relatively long lifetime. These species are formed mostly at night and serve as reservoirs of reactive halogens far from its primary sources. The term "reactive halogen" is used hereafter to describe the radical species XO<sub>x</sub> = X + XO\*.
- In the following subsections, we present, for each halogen, the species considered in each reservoir, their respective tropospheric mass burden and the main fluxes between these reservoirs. The purpose is to evaluate the recycling of species and to compare the balances and cycles of chlorine, bromine and iodine with the outputs of other models available in the literature. Finally, subsection 2.4 reports the capacity of the model to reproduce the measurements of Cl\*, ClNO<sub>2</sub> and HCl
- 180 available and a compilation of surface measurements of BrO and IO.

#### 3.1.1 Chlorine

The total tropospheric burden of Cl<sub>y</sub> (inorganic chlorine) is 290 Gg of Cl, largely dominated by HCl. The total load of HCl is smaller than the one found using GEOS-Chem (Wang et al., 2019) essentially because of the difference in the representation of the emissions. However, the total burden of reservoir species has a similar magnitude (10.4 Gg Cl). The halogens' chemistry in INCA leads to a 25% higher quantity of available reactive compounds (ClO \* and Cl).

- Atomic chlorine evolves in two main ways: the first and most important in terms of reaction flux, is the transformation of atomic Cl into ClO\*. This conversion takes place mainly by reaction with ozone (99.5%), while the conversion of ClO<sub>x</sub> to Cl is dominated by reaction with NO (93.9%). The second path is represented by the chemical loss of reactive chlorine Cl to inactive chlorine HCl. As shown in Fig. 2, this pathway is linked to the reactions of Cl with methane and several NMVOCs.
- 190 These ratios are very similar to those in Wang et al. (2019), especially considering that differences in NMVOC and CH<sub>4</sub> concentrations exist between the two models. The conversion of Cl to ClO\* is in strong competition with the second route. By dividing the fluxes of the conversion Cl to ClO\* by the flux of conversion of Cl to HCl, we find that the chain length is short and equal to 1.3 ( $4.8 \times 10^4$  /  $3.6 \times 10^4$ ). This is close to the chain length of 1.6 calculated by Wang et al. (2019) and shows that the branching ratios are in the same order of magnitude in both models. Overall, we find that the partition between Cl and
- 195 CIO\* is correct in the model as well as the balance between radical and non-radical species although the latter is a little more shifted towards reactive species in INCA, compared to GEOS-Chem.





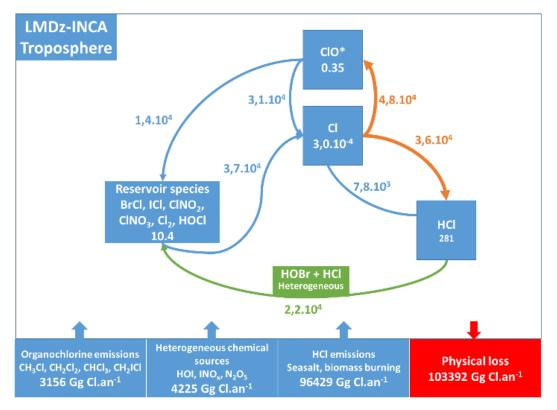


Figure 2: Simplified cycle of tropospheric Cl<sub>y</sub> species in the reference simulation. Fluxes through the reactions are in Gg Cl.yr<sup>1</sup>. Heterogeneous reactions are represented in green. The main loss pathways for atomic chlorine are in orange. The numbers in the boxes represent the mass balances of the species families in Gg Cl.

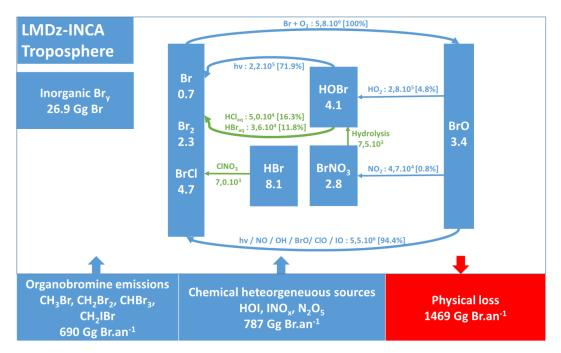
#### 3.1.2 Bromine

The simplified tropospheric bromine cycle illustrated in Fig. 3 shows that the recycling of bromine is efficient in LMDZ-INCA, but within the lower limit of what is reported in older versions of GEOS-Chem (Parrella et al., 2012a; Schmidt et al., 2016; Sherwen et al., 2016a; Zhu et al., 2019) where heterogeneous phase processes were enhanced. The total inorganic

- 205 bromine is ~ 27 Gg in the troposphere in LMDZ-INCA, close to the 28 Gg reported in the most recent version of GEOS-Chem (Wang et al., 2021). On an annual average, daytime BrO values in the FT are ~0.3 pptv within the tropics, close to what is suggested by CAM-Chem (~0.2 pptv) (Fernandez et al., 2014). At an altitude of 17km, the modeled tropical BrO concentrations in INCA are ~3 pptv, close to the CAM-Chem modelling result of 2.0±1.5 pptv at 17 km and the observed concentrations of 3.2±1.6 pptv at 18 km (Dorf et al., 2008; Fernandez et al., 2014a).
- 210 Since our goal is to simulate the impact on global and ground-level ozone, rather than simulating a state-of-the-art partition within inorganic bromine, we make sure that the bromine cycle is chemically active by investigating the fluxes through the main reactions. In terms of percentages, reaction pathway percentages are consistent with Schmidt et al., (2016) even though reaction fluxes are a factor of 1 to 2 smaller in INCA.







215 Figure 3: Simplified cycle of tropospheric Bry species in the reference simulation. Fluxes through the reactions are in Gg Br.yr<sup>1</sup>. Heterogeneous reactions are represented in green. The numbers in the boxes represent the mass balances of the species families in Gg Br.

#### 3.1.3 Iodine

- The simplified iodine cycle is shown schematically in Fig. 4. The burden of inorganic iodine excluding IBr / ICl and iodine in 220 aerosols is ~ 22.0 Gg in the troposphere in LMDZ-INCA, comparable to the value of ~ 27.9 Gg proposed by Sherwen et al., (2016a). HOI is the most abundant iodine species and its wet deposition controls the total atmospheric iodine burden. The concentrations of HI, INO<sub>2</sub>, and I<sub>2</sub> are lower than what is reported in GEOS-Chem (Sherwen et al., 2016a). The difference in I<sub>2</sub> is explained by the assumptions made about the fate of INO<sub>3</sub>, INO<sub>2</sub> and HOI, which here photodissociate to produce IBr and ICl. Other quantifications in the literature are lacking to explain the differences in INO<sub>2</sub> and HI, however, Saiz-Lopez et al.
- (2014) groups these species in CAM-Chem into a group defined as minor iodine species (I<sub>min</sub> = HI + OIO + INO<sub>2</sub> + INO) that represent less than 5% of the mass in tropospheric inorganic iodine (2.3% in our case). Lastly, in the tropics (20° S 20° N), IO in INCA (0.35 ppt) is in agreement at surface level with CAM-Chem (~0.4 ppt) (Saiz-Lopez et al., 2014). In the free troposphere IO levels reach 0.46 ppt (10km) in INCA while CAM-Chem in its most recent setup for the upper troposphere, recycling on sea ice crystals contributes to IO levels and suggests 0.16 ppt (Saiz-Lopez et al., 2015). Note also that there are
- 230 differences in the geographical representation of organic / inorganic iodine sources between the models which can have considerable effects on the atmospheric iodine burden.

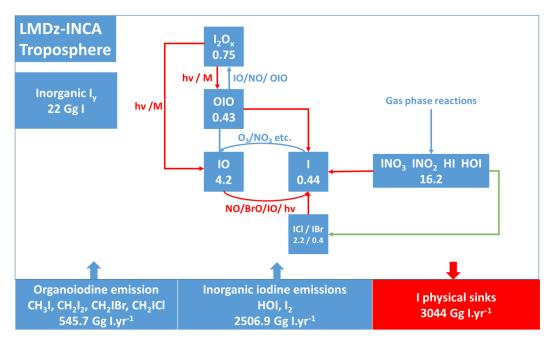
#### Iodine fluxes

The IO<sub>x</sub> family influences the oxidative capacity of the troposphere through the catalytic cycles of ozone depletion (Brasseur, 2005), modifies the HO<sub>x</sub> (HO<sub>2</sub> / OH) and NO<sub>x</sub> (NO<sub>2</sub> / NO) ratios (Bloss et al., 2010) and produces photolabile higher order

iodine oxides  $(I_xO_y)$  (Gómez Martín et al., 2020; Lewis et al., 2020) and generates different forms of inorganic iodine (Saiz-Lopez et al., 2012a). For that reason, we next study the branching ratios and the generation and loss of IO<sub>x</sub>. Globally, IO<sub>x</sub> production is dominated by inorganic photolysis of HOI (80.5%), OIO (10.2%), INO<sub>3</sub> (5.4%) and I<sub>2</sub>O<sub>x</sub> (3.9%). The main IO<sub>x</sub> loss pathway is the production of HOI by IO reaction with HO<sub>2</sub> (78.5%), with additional loss pathways by self-reaction, reaction with NO<sub>x</sub> and BrO contributing 11.3%, 5.7% and 4.5%, respectively.







240

255

Figure 4: Simplified cycle of tropospheric I<sub>y</sub> species in the reference simulation. Heterogeneous reactions are shown in green. Photolysis reactions are in red. The numbers in the boxes represent the mass balances of the species families in Gg I.

#### 3.2 Evaluation of the reference simulation compared to inorganic halogen observations

The average simulated HCl surface mixing ratios are 193 pptv according to LMDZ-INCA, 246 pptv according to GEOS-Chem

- (Wang et al., 2019) and 196 pptv according to observations on coastal sites and over the oceans, the results are detailed in Fig. S1. However, for continental regions, LMDZ-INCA underestimates the HCl concentrations compared to observations due to the choice to neglect industrial emissions. LMDZ-INCA underestimates the continental ClNO<sub>2</sub> content for many sites. This could be due to the coarse resolution of the model with respect to the spatial inhomogeneity of these observations (Sherwen et al., 2016b) and the absence of ClNO<sub>2</sub> production in sulphate-nitrate-ammonium aerosols (Wang et al., 2019). The chlorine Cl\*
- 250 measurements to which we compare LMDZ-INCA results represent the sum of Cl<sub>2</sub>, HOCl, ClNO<sub>2</sub>, ClNO<sub>3</sub> and other minor components as explained in (Pszenny, 1993) and are in a satisfactory order of magnitude compared to the measurements (see table S9).

Overall, the diurnal tropospheric mean of BrO is 0.6 pptv (in agreement with what Parrella et al. (2012) also find) which is in the lower range of 0.5 to 2 pptv often cited in the literature (Stone et al., 2012). Comparisons with observations are detailed in the table 2 and show overall a good agreement at the surface and higher altitudes.

- In the troposphere, the mean of I<sub>y</sub> is 1.3 pptv, which is larger than what previous model studies suggest (~ 0.5-1 pptv) (Saiz-Lopez et al., 2014; Sherwen et al., 2016a, 2016b). Overall, the annual mean surface concentrations of IO over the oceans is approximately 0.2 pptv which approximates the range that Sherwen et al. (2016a) found (0.25 1 pptv). Mixing ratios range from 0.4 to 1 ppt during the Malaspina 2010 campaign in the marine boundary layer (Prados-Roman et al., 2015b), while
- 260 LMDZ-INCA suggests values ranging from 0.3 to 0.7 ppt in different latitudes. Comparisons with observations are detailed in the table 2 and show overall a good agreement at the surface and but an overestimation of IO in the tropical FT.

Table 2: Comparison of BrO and IO measurements with LMDZ-INCA results. The symbol "<" indicates that mixing ratios are<br/>below detection limit. Measured concentrations in bold represent daily maxima while regular values are diurnal averages. LMDZ-<br/>INCA values are all diurnal averages calculated in accordance to measurement months, location and altitude, as reported in the<br/>references.





Species	Measurement	Location	Modelled (ppt)	Measured (ppt)	Reference
	Ground-based	Hawaii	0.6	< 2.0	Sander et al., 2003
	Ground-based	Crete	0.4	< 0.7	Sander et al., 2003
	Ground-based	Cabo Verde	0.9	$2.5\pm1.9$	Mahajan et al., 2010; Read et al., 2008
	Ground-based	Tenerife island	0.2	3.0	Keene et al., 2007
	Ship-based	Atlantic Ocean	0.8	~ 1.0	Leser et al., 2003; Martin et al., 2009; Saiz-
					Lopez et al., 2012
BrO	Ship-based	Atlantic Ocean	0.7	<1.0-3.6	Leser et al., 2003
	Aircraft-based (FT)	Eastern tropical	0.4	$0.26\pm0.15$	Dix et al., 2016; Volkamer et al., 2015; Wang
	Allefult bused (11)	Pacific Ocean	0.1		et al., 2015
	Aircraft-based (FT)	Western tropical	0.9	$0.63\pm0.74$	Chen et al., 2016
	Alleran based (11)	Pacific Ocean			
	Aircraft-based (FT)	Western tropical	0.3	$0.28\pm0.16$	Le Breton et al., 2017
	Allelate-based (11)	Pacific Ocean			Le bleon et al., 2017
	Aircraft-based (FT)	Svalbard	2.0	1.5	Prados-Roman et al., 2011
	Ground-based	Cabo Verde	2	2.0	Read et al., 2008
	Ground-based	Tropical ocean	0.5	0.6	Dix et al., 2013
ю	Aircraft-based (surface)	Eastern Pacific	0.65	0.37	Volkamer et al., 2015; Wang et al., 2015
	Aircraft-based (FT)	North subtropical	0.2	0.4	Puentedura et al., 2012
	Aircraft-based (FT)	Tropics	0.6	0.1	Dix et al., 2013

#### 4 Model ozone sensitivity to halogen chemistry

- 270 The focus of this section is mostly on the impact of halogen chemistry on the tropospheric ozone budget. The impact on OH radical concentrations and the subsequent effect on CH<sub>4</sub> are also discussed. The model ozone budget is compared whenever possible to results from the GEOS-Chem model with bromine and iodine chemistry (Sherwen et al., 2016a) and with chlorine, bromine, and iodine chemistry (Sherwen et al., 2016b) and to results from the CAM-Chem model (Saiz-Lopez et al., 2012; Saiz Lopez et al., 2014; Iglesias-Suarez et al., 2020). These comparisons with other models also allow us to complete the
- 275 evaluation of the model performances. The budget analysis is used to quantify the impact of halogen chemistry on the photooxidizing chemistry, notably the sensitivity of tropospheric ozone to halogens. The evolution of the model ozone sensitivity from the pre-industrial period to the present-day is also assessed.

#### 4.1 Impact on ozone loss in present-day

Overall, the annual mean mixing ratio of ozone is reduced by 9.7 ppbv (compared to 9.4 ppbv in GEOS-Chem, Sherwen et al.,
2016b) with the inclusion of halogens. This corresponds to a 22% reduction in the tropospheric ozone burden and is in the 5-25% range reported by other models (Yang et al., 2005; Saiz-Lopez et al., 2012; Saiz-Lopez et al., 2015, 2012a; Sherwen et al., 2016b; Badia et al., 2019). The annually averaged tropical tropospheric ozone column decreases by 8 ppbv (21%) which is double the amount of the relative change reported in Saiz-Lopez et al. (2012b). Surface ozone in continental areas undergoes a decrease of 6 ppbv (23%) while surface ozone in oceanic areas, where the majority of primary halogenated compounds are

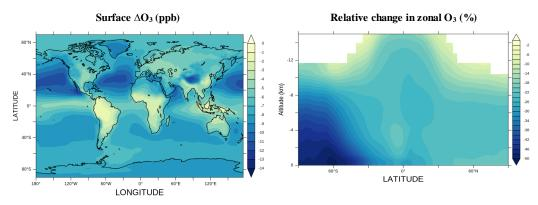
285 emitted, decreases by 7.7 ppbv (32%) (reported range in other studies is 20-33%; Saiz-Lopez et al., 2014; Long et al., 2014; Prados-Roman et al., 2015a; Sherwen et al., 2016b).

The tropospheric ozone burden is 250 Tg (against 339 Tg in GEOS-Chem) while the current value proposed by the AR5 is 370 Tg and that of the CMIP6 simulations (without halogen chemistry) is  $356 \pm 31$  Tg (Griffiths et al., 2021). This difference in the ozone mass balance is due to the different assumptions considered in the models, in particular NMVOC emissions.





Figure 5 shows the absolute changes in surface ozone and relative change in zonal ozone between simulations with and without halogen chemistry. Significant relative losses are observed in the Southern Hemisphere, which testifies to the strong emissions of halogenated species between the ocean and the atmosphere in this region (Long et al., 2014; Saiz-lopez et al., 2012; Schmidt et al., 2016; Sherwen et al., 2016b, 2016a). Most of the change in total tropospheric ozone concentration occurs in the free troposphere between 350 hPa and 900 hPa (63%). This result is similar in magnitude to the relative change reports in GEOS-



295 Chem (65%; Sherwen et al., 2016b) and CAM-Chem (65%; Iglesias-Suarez et al., 2020).

Figure 5: Absolute and zonal changes in surface and tropospheric ozone (ppbv) between simulations with and without halogen chemistry.

The annual production of ozone decreases by 4.7% when the chemistry of halogens is considered. This decrease is due to a 300 reduction in NO<sub>x</sub> concentrations of 32.8% (Table 2) due to the hydrolysis of XNO<sub>3</sub> (X = Cl, Br, I) leading to deposition losses, in accordance with previous studies (Saiz-Lopez et al., 2012b; Long et al., 2014; von Glasow et al., 2004; Parrella et al., 2012; Schmidt et al., 2016, Sherwen et al., 2016b).

The ozone loss processes differ considerably between simulations with and without halogenated compounds (Table 2). The total ozone chemical annual loss decreases by 2.4%. The loss of ozone by chlorine, bromine and iodine represents 0.5%, 4.7%

- and 18% of the total losses, respectively; thus, halogens represent 23.2% of the total loss of ozone. The sum of the ozone losses caused by the halogens is 984 Tg.yr<sup>-1</sup>. Iodine is responsible for 78% of that halogen-mediated loss, while bromine accounts for 19%, which is within the range of reported values in Iglesias-Suarez et al., 2020 (80%, 16% respectively). Iodine is responsible for an overall tropospheric ozone loss of 762 Tg.yr<sup>-1</sup> (compared to 748 Tg.yr<sup>-1</sup> in Sherwen et al., 2016a). Much of this loss arises from the photolysis of HOI after its production from the reaction of IO with HO<sub>2</sub>.
- The difference between the terms of production and loss of ozone shows that the inclusion of halogens leads to an overall decrease in the net production of tropospheric ozone (PO<sub>3</sub>-LO<sub>3</sub>) of 20% (126 Tg.yr<sup>-1</sup>). Consequently, the lifetime of ozone decreases by 3.2 days and reaches 17.9 days which is less important than what is reported in the IPCC AR5 report: 22.3  $\pm$  2 days (Stevenson et al., 2006) and 23.4  $\pm$  2.2 days (Young et al., 2013).

#### Table 3: Comparison of global tropospheric Ox budgets of "Halo" and "NoHalo" simulations in INCA for the PI and PD.

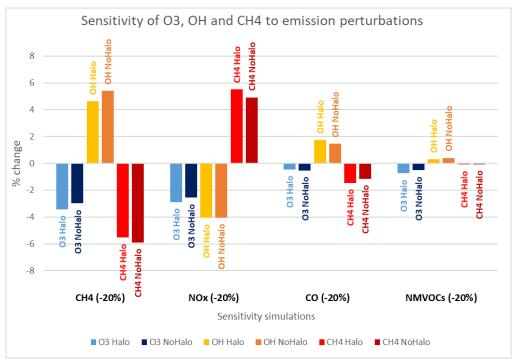
	Preindustrial	Preindustrial	Present day	Present day		
	Halo	NoHalo	Halo	NoHalo		
Ozone burden (Tg)	170.7	218.9	249.9	317		
Ozone chemical sources (Tg.yr <sup>1</sup> )						
$NO + HO_2$	1459	1554	2954	3190		





$NO + CH_3O_2$	474.9	477.2	1134	1159
$NO + RO_2$	380.7	355.5	625.8	596.7
Total chemical ozone sources (PO <sub>3</sub> )	2314	2387	4714	4946
	Ozone chemical sinł	ts (Tg.yr <sup>-1</sup> )		
$O_3 + H_2O \rightarrow 2 OH + O_2$	1099	1497	1905	2460
$O_3 + HO_2 \rightarrow OH + O_2$	431.5	648	917	1295
$O_3 + OH \rightarrow HO_2 + O_2$	207.1	297.8	349.4	488.7
Bromine O <sub>3</sub> sinks	155.3	-	186.9	-
Iodine O3 sinks	536.9	-	762.3	-
Chlorine O <sub>3</sub> sinks	23.51	-	22.16	
Other O <sub>3</sub> sinks	78.06	85.11	88.5	92.87
Total chemical ozone sink (LO <sub>3</sub> )	2531	2528	4231	4337
Ozone PO <sub>3</sub> -LO <sub>3</sub> (Tg.yr <sup>-1</sup> )	-216.6	-141	483	609.1
Ozone dry deposition (Tg.yr <sup>-1</sup> )	403.4	593.4	875.5	1139
Ozone lifetime (days)	21.2	25.6	17.9	21.1
Ozone STE (PO <sub>3</sub> -LO <sub>3</sub> -Dry dep) (Tg.yr <sup>1</sup> )	-620	-734.5	-392.4	-530.2

#### 315 **4.2 Sensitivity runs and metrics**



 $\label{eq:stable} Figure \ 6: \ Tropospheric relative \ changes \ (\%) \ in ozone \ mass \ budget, OH \ concentration \ and \ methane \ lifetime \ for \ different \ sensitivity \ tests \ (NO_x, CH_4, CO, NMVOCs) \ with \ and \ without \ halogens \ chemistry.$ 

In order to study the sensitivity of the tropospheric oxidative system following the inclusion of halogen chemistry, we explore, 320 in fig. 6, the relative changes (%) of ozone and OH regarding emission perturbations of photooxidant precursors (-20%) of CH<sub>4</sub>, NOx, CO and NMVOCs. Our results show that the sensitivities of ozone and OH are important in the following increasing order: NMVOCs, CO, NO<sub>x</sub> and CH<sub>4</sub> (Fig. 6). It is also clear that the OH radical is more sensitive to perturbations in CH<sub>4</sub>, NO<sub>x</sub> and CO than ozone. Notably, upon including halogens, ozone becomes more sensitive to changes in CH<sub>4</sub>, NO<sub>x</sub> and to a lesser





extent disturbance in NMVOCs. On the other hand, under the sensitivity of CH<sub>4</sub>, NO<sub>x</sub> and NMVOCs perturbations, the OH
radical becomes more resilient in the presence of halogens. Traditionally, the chemical lifetime of CH<sub>4</sub> reflects the lifetime of CH<sub>4</sub> to removal by OH in the troposphere and provides a useful proxy for global tropospheric oxidizing capacity (Wild et al., 2020). The simulations examined here show, that the lifetime sensitivity of CH<sub>4</sub> changes according to the changes affecting the OH concertation in the troposphere and remains a useful proxy for global tropospheric oxidizing capacity for all perturbations. When NO<sub>x</sub> emissions are reduced, atomic chlorine, a secondary oxidant of methane (see subsection 3.5), becomes more relevant and influences the sensitivity of CH<sub>4</sub>.

#### 4.3 Pre-industrial to present-day changes

With and without halogenated chemistry, the model simulates significantly lower ozone concentrations in the pre-industrial compared to present due to the decrease in NO<sub>x</sub> concentrations. Taking into account pre-industrial halogen chemistry reduces the average surface ozone concentrations by 5.0 ppbv (38%) (which would make the model more consistent with past
 observations). This reduction is largest over the oceans (5.5 ppbv, or 42.4%).

Globally, halogens reduce the tropospheric load of ozone by 67.1 Tg today and 48.2 Tg in pre-industrial (Table 3). Between PI and PD, ozone increases by 98.1 Tg (113 Tg in Sherwen et al., 2017) without halogen chemistry and by 79.2 Tg (90 Tg in Sherwen et al., 2017) with halogen chemistry. Both in PD and PI, halogens are responsible for about 23-28% of ozone destruction. Tropospheric ozone lifetimes drop from 21.1 to 17.9 days in the present with the inclusion of halogens and from

340 25.6 to 21.2 days in the pre-industrial. The sensitivity of the burden of ground-level ozone to pre-industrial – present changes is ~ 20% lower when the chemistry of the halogens is considered. The changes observed in LMDZ-INCA and schematized in Fig. 7 are in agreement with the changes in Sherwen et al. (2017).

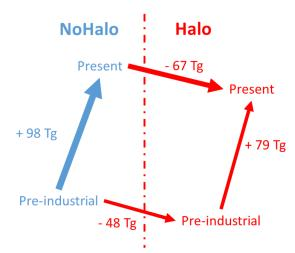


Figure 7: Rough schematic representation of the evolution of ozone mass budget changes between PI and PD, following the inclusion 345 of halogen chemistry in LMDZ-INCA.

#### 4.4 Net ozone chemical loss

In the marine boundary layer, where primary halogens are in high quantity,  $NO_x$  concentrations are very low (around 10 pptv) due to the lack of primary sources. In these areas, with chemical regimes being  $NO_x$ -limited, net ozone production occurs only above a certain  $NO_x$  concentration threshold. The response of the chemical system to the change in emissions between PI and

350 PD is an increase in the amount of NO<sub>x</sub> from ~ 24-27 pptv to ~ 39-41 pptv. This change is low and consistent with a previous result by Wild and Palmer, (2008). In PD, the extent of net ozone loss environments represents 46% of the Earth's surface in





"NoHalo". Due to the overall reduction in NOx concentrations in the "Halo" simulation, 53% of the Earth's surface is then affected by net ozone losses.

#### 4.5 Impact on methane lifetime

- The inclusion of tropospheric halogens affects the atmospheric concentrations of a large number of compounds in the model. A marked decrease in oxidants (O<sub>3</sub>, OH, HO<sub>2</sub>, H<sub>2</sub>O<sub>2</sub>) is then computed. This leads to an increase in the concentrations of CO (8.5%) and some NMVOCs, including isoprene (7.1%). The lifetime of methane with respect to chlorine and the OH radical as well as the share of chlorine in the losses of methane in the literature are shown in Table 3. The synthesis corresponds to the values reported in international modelling exercises (averages multi-model), models including halogen chemistry,
- 360 observation-based studies and the IPCC AR5 report. In the reference simulation, the tropospheric chemical lifetime of methane due to its consumption by OH is of 7.9 years. With the inclusion of halogen chemistry, the OH concentration decreases, increasing this chemical lifetime of methane to 9.3 years. The chemical lifetime of methane linked to oxidation by Cl is 333 years, less than the 384 years suggested by Hossaini et al. (2016) but closer to IPCC AR5 estimates. This oxidation by Cl represents 2.7% of the total loss (close to the values reported in the literature and in Table 3). Thus, in LMDZ-INCA,
- accounting for both OH and the chlorinated radicals consumption, methane oxidation leads to a total chemical lifetime of  $CH_4$  of 9.0 years.

The chemical lifetime of  $CH_4$  in INCA is more in agreement with the estimate based on the observations of  $9.1 \pm 0.9$  years by (Prather et al., 2012) and the value of  $11.2 \pm 1.3$  years suggested by the IPCC AR5 - when the chemistry of halogen compounds is considered.

	0	relative to	Total lifetime (years)	Observations (years)	Method	Share of chlorine in methane loss (%)
	Chlorine (years)	OH radical (years)				
Prather et al. (2012)	-	-		$9.1\pm0.9$	Observations	-
Naik et al. (2013)		$9.7\pm1.5$			Multimodels	-
Voulgarakis et al., 2013	-	$9.3\pm0.9$		-	Multimodels	-
AR5 IPCC (2014)	$200 \pm 100$	$11.2\pm1.3$			Synthesis	-
Hossaini et al. (2015)	384.4	10			TOMCAT model	2.5
Schmidt et al. (2015)	-	9.5		-	GEOS-Chem model	-
Lelieveld et al. (2016)	-	8.5			MOM model	-
Sherwen et al. (2016b)	-	8.28	8.16	-	GEOS-Chem model	2.0
Maasakkers et al. (2019)	-	$10.8\pm0.4$			Observations	-
This work	-	7.9	7.9	-	LMDZ-INCA model (NoHalo)	-
	332.5	9.28	9.0	-	LMDZ-INCA model (Halo)	2.7

#### 370 Table 3: Methane lifetime with respect to chlorine and OH radical as well as the share of chlorine in methane losses in the literature.

#### **5** Conclusion

Global chemistry climate models are our best tools for simulating and projecting the atmospheric chemical composition within the framework of international model intercomparisons such as AerChemMIP. Most of these models do not account for





halogen chemistry. We have used the three-dimensional climate-chemistry model LMDZ-INCA to understand and quantify 375 the role of the chemistry of halogenated compounds on the tropospheric chemistry, notably ozone.

- First, the halogenated species, their sources and sinks, their reactions in the gas and heterogeneous phase and their physicochemical characteristics have been integrated into INCA. In order to simplify the integration of this chemistry, a chemical scheme already tested and evaluated in the CAM-Chem model has been used as a basis for our developments. To avoid introducing new cumbersome and technical routines into INCA, heterogeneous reactions on water droplets and ice
- 380 crystals were not taken into account in this work. The representation of this chemistry has been shown to be sufficient to simulate properly the impact of halogens on the photooxidizing system in the troposphere and particularly in the atmospheric boundary layer. The response of the tropospheric chemical system O<sub>x</sub>, HO<sub>x</sub>, NO<sub>x</sub>, CH<sub>4</sub> and NMVOCs to incorporation of halogen chemistry has been quantified. On a global tropospheric scale, this chemistry induces decreases of the ozone burden by 22%, of OH by 8% and of NO<sub>x</sub> by 33%. An

385 increase in CO, NMVOC concentrations are simulated and the lifetime of methane increases by one year. These changes are consistent with those reported in the literature. Sensitivity tests, consisting on reducing in turn the emissions of ozone precursors, show that in the presence of halogen chemistry, ozone becomes more sensitive to NO<sub>x</sub>, CH<sub>4</sub> and NMVOC perturbations. Comparison between simulations considering preindustrial and present-day emissions shows that the sensitivity of the ozone burden to changes in emissions is

- 20% lower in the presence of halogen chemistry (mainly because of the chemistry of iodine). In present-day conditions, the surface area of net chemical destruction of ozone has increased from 46% to 53%.
   Still rarely represented in chemistry climate models, our model results confirm that the chemistry of halogenated species (Cl, Br, I) plays a significant role in the global consumption of tropospheric ozone. Since halogen chemistry affects substantially the ozone burden, both in preindustrial and present-day chemical conditions, international exercises examining the evolution
- 395 of ozone between preindustrial, present, and future should take into account halogen chemistry.

#### Data availability

The main model code and the chemical scheme with halogenated compounds as well as the data outputs are publicly accessible at https://drive.google.com/drive/folders/1qj8Qy9k6rPjLST0mXqc-mkiShN5viw5p?usp=sharing

#### Author contributions

400 The idea of the study, the implementation of the halogens chemical scheme, the design of numerical simulations come from Cyril Caram and Sophie Szopa. Anne Cozic acted as a data engineer for model developments and diagnostics. Slimane Bekki acted as a scientific advisor and an author. Cyril Caram and Sophie Szopa prepared the first draft of the paper. Carlos Cuevas provided emission data sets. Alfonso Saiz-Lopez acted as a scientific advisor. All authors contributed to its editing.

#### 405 Competing interests

The authors declare that they have no conflict of interest.

#### Acknowledgements

The authors are thankful to the NCAR Atmospheric Chemistry Division (ACD) for the distribution of the NCAR/ACD TUV:

410 Tropospheric Ultraviolet & Visible Radiation Model (http://cprm.acom.ucar.edu/Models/TUV/Interactive\_TUV/) and the availability of their quicktool.

#### **Financial support**





This research has been supported by the Agence Nationale de la Recherche (PALEOx project, grant no. ANR-16-CE31-0010). 415 This work was granted access to the HPC resources of TGCC under the allocation A0090102212 made by GENCI (Grand Equipement National de Calcul Intensif).

#### References

Badia, A., Reeves, C. E., Baker, A. R., Saiz-Lopez, A., Volkamer, R., Koenig, T. K., Apel, E. C., Hornbrook, R. S., Carpenter, L. J., Andrews, S. J., Sherwen, T. and von Glasow, R.: Importance of reactive halogens in the tropical marine atmosphere:

a regional modelling study using WRF-Chem, Atmos. Chem. Phys., 19(5), 3161–3189, doi:10.5194/acp-19-3161-2019, 2019.
Barker, J. R., Steiner, A. L. and Wallington, T. J.: Advances In Atmospheric Chemistry, Volume 1, World Scientific Publishing Company. [online] Available from: https://books.google.fr/books?id=3wGyDgAAQBAJ, 2016.
Bloss, W. J., Camredon, M., Lee, J. D., Heard, D. E., Plane, J. M. C., Saiz-Lopez, A., Bauguitte, S. J.-B., Salmon, R. A. and Jones, A. E.: Coupling of HO\$\_{x}\$, NO\$\_{x} and halogen chemistry in the antarctic boundary layer, Atmos. Chem. Phys.,

425 10(21), 10187–10209, doi:10.5194/acp-10-10187-2010, 2010.
Bottenheim, J. W., Barrie, L. A., Atlas, E., Heidt, L. E., Niki, H., Rasmussen, R. A. and Shepson, P. B.: Depletion of lower tropospheric ozone during Arctic spring: The Polar Sunrise Experiment 1988, J. Geophys. Res. Atmos., 95(D11), 18555–18568, doi:https://doi.org/10.1029/JD095iD11p18555, 1990.

Le Breton, M., Bannan, T. J., Shallcross, D. E., Khan, M. A., Evans, M. J., Lee, J., Lidster, R., Andrews, S., Carpenter, L. J.,

- 430 Schmidt, J., Jacob, D., Harris, N. R. P., Bauguitte, S., Gallagher, M., Bacak, A., Leather, K. E. and Percival, C. J.: Enhanced ozone loss by active inorganic bromine chemistry in the tropical troposphere, Atmos. Environ., 155, 21–28, doi:https://doi.org/10.1016/j.atmosenv.2017.02.003, 2017. Carpenter, L., Reismann, S., Burkholder, J., Clerbaux, C., Hall, B., Hossaini, R., Laube, J. and Yvon-Lewis, S.: Ozone-Depleting Substances (ODSs) and other gases of interest to the Montreal Protocol, 2014.
- 435 Carpenter, L. J.: Iodine in the Marine Boundary Layer, Chem. Rev., 103(12), 4953–4962, doi:10.1021/cr0206465, 2003. Carpenter, L. J., MacDonald, S. M., Shaw, M. D., Kumar, R., Saunders, R. W., Parthipan, R., Wilson, J. and Plane, J. M. C.: Atmospheric iodine levels influenced by sea surface emissions of inorganic iodine, Nat. Geosci., 6(2), 108–111, doi:10.1038/ngeo1687, 2013.

Chen, D., Huey, L. G., Tanner, D. J., Salawitch, R. J., Anderson, D. C., Wales, P. A., Pan, L. L., Atlas, E. L., Hornbrook, R.S., Apel, E. C., Blake, N. J., Campos, T. L., Donets, V., Flocke, F. M., Hall, S. R., Hanisco, T. F., Hills, A. J., Honomichl, S.

- B., Jensen, J. B., Kaser, L., Montzka, D. D., Nicely, J. M., Reeves, J. M., Riemer, D. D., Schauffler, S. M., Ullmann, K., Weinheimer, A. J. and Wolfe, G. M.: Airborne measurements of BrO and the sum of HOBr and Br2 over the Tropical West Pacific from 1 to 15 km during the CONvective TRansport of Active Species in the Tropics (CONTRAST) experiment, J. Geophys. Res. Atmos., 121(20), 12,512-560,578, doi:https://doi.org/10.1002/2016JD025561, 2016.
- Cicerone, R. J.: Halogens in the atmosphere, Rev. Geophys., 19(1), 123–139, doi:https://doi.org/10.1029/RG019i001p00123, 1981.
  Collins, W. J., Lamarque, J.-F., Schulz, M., Boucher, O., Eyring, V., Hegglin, M. I., Maycock, A., Myhre, G., Prather, M., Shindell, D. and Smith, S. J.: AerChemMIP: quantifying the effects of chemistry and aerosols in CMIP6, Geosci. Model Dev., 10(2), 585–607, doi:10.5194/gmd-10-585-2017, 2017.
- Dix, B., Baidar, S., Bresch, J. F., Hall, S. R., Schmidt, K. S., Wang, S. and Volkamer, R.: Detection of iodine monoxide in the tropical free troposphere, Proc. Natl. Acad. Sci. U. S. A., 110(6), 2035—2040, doi:10.1073/pnas.1212386110, 2013.
  Dix, B., Koenig, T. K. and Volkamer, R.: Parameterization retrieval of trace gas volume mixing ratios from Airborne MAX-DOAS, Atmos. Meas. Tech., 9(11), 5655–5675, doi:10.5194/amt-9-5655-2016, 2016.
  Dorf, M., Butz, A., Camy-Peyret, C., Chipperfield, M. P., Kritten, L. and Pfeilsticker, K.: Bromine in the tropical troposphere





455 and stratosphere as derived from balloon-borne BrO observations, Atmos. Chem. Phys., 8(23), 7265–7271, doi:10.5194/acp-8-7265-2008, 2008.

Fernandez, R. P., Salawitch, R. J., Kinnison, D. E., Lamarque, J.-F. and Saiz-Lopez, A.: Bromine partitioning in the tropical tropopause layer: implications for stratospheric injection, Atmos. Chem. Phys., 14(24), 13391–13410, doi:10.5194/acp-14-13391-2014, 2014a.

- Fernandez, R. P., Ordóñez, C., Kinnison, D. E., Martín, J. C. G. and Lamarque, J.: Iodine chemistry in the troposphere and its effect on ozone, 13119–13143, doi:10.5194/acp-14-13119-2014, 2014b.
  Fiore, A. M., Dentener, F. J., Wild, O., Cuvelier, C., Schultz, M. G., Hess, P., Textor, C., Schulz, M., Doherty, R. M., Horowitz, L. W., MacKenzie, I. A., Sanderson, M. G., Shindell, D. T., Stevenson, D. S., Szopa, S., Van Dingenen, R., Zeng, G., Atherton,
- 465 Hauglustaine, D., Holloway, T., Isaksen, I. S. A., Jacob, D. J., Jonson, J. E., Kaminski, J. W., Keating, T. J., Lupu, A., Marmer, E., Montanaro, V., Park, R. J., Pitari, G., Pringle, K. J., Pyle, J. A., Schroeder, S., Vivanco, M. G., Wind, P., Wojcik, G., Wu,
- S. and Zuber, A.: Multimodel estimates of intercontinental source-receptor relationships for ozone pollution, J. Geophys. Res. Atmos., 114(D4), doi:https://doi.org/10.1029/2008JD010816, 2009.
- Folberth, G. A., Hauglustaine, D. A. and Lathi, J.: and Physics Interactive chemistry in the Laboratoire de M´et´eorologie
  Dynamique general circulation model : model description and impact analysis of biogenic hydrocarbons on tropospheric chemistry, , 2273–2319, 2006.
  Giorgi, F. and Chameides, W. L.: The rainout parameterization in a photochemical model, J. Geophys. Res. Atmos., 90(D5), 7872–7880, doi:10.1029/JD090iD05p07872, 1985.

von Glasow, R., Sander, R., Bott, A. and Crutzen, P. J.: Modeling halogen chemistry in the marine boundary layer 1. Cloud-

- free MBL, J. Geophys. Res. Atmos., 107(D17), ACH 9-1-ACH 9-16, doi:https://doi.org/10.1029/2001JD000942, 2002.
  von Glasow, R., von Kuhlmann, R., Lawrence, M. G., Platt, U. and Crutzen, P. J.: Impact of reactive bromine chemistry in the troposphere, Atmos. Chem. Phys., 4(11/12), 2481–2497, doi:10.5194/acp-4-2481-2004, 2004.
  Gómez Martín, J. C., Lewis, T. R., Blitz, M. A., Plane, J. M. C., Kumar, M., Francisco, J. S. and Saiz-Lopez, A.: A gas-to-particle conversion mechanism helps to explain atmospheric particle formation through clustering of iodine oxides, Nat.
- Commun., 11(1), 4521, doi:10.1038/s41467-020-18252-8, 2020.
  Graedel, T. E. and Keene, W. C.: Tropospheric budget of reactive chlorine, Global Biogeochem. Cycles, 9(1), 47–77, doi:10.1029/94GB03103, 1995.
  Griffiths, P. T., Murray, L. T., Zeng, G., Shin, Y. M., Abraham, N. L., Archibald, A. T., Deushi, M., Emmons, L. K., Galbally, I. E., Hassler, B., Horowitz, L. W., Keeble, J., Liu, J., Moeini, O., Naik, V., O'Connor, F. M., Oshima, N., Tarasick, D., Tilmes,
- S., Turnock, S. T., Wild, O., Young, P. J. and Zanis, P.: Tropospheric ozone in CMIP6 simulations, Atmos. Chem. Phys., 21(5), 4187–4218, doi:10.5194/acp-21-4187-2021, 2021.
  Hauglustaine, D. A., Hourdin, F., Jourdain, L., Filiberti, M., Walters, S., Lamarque, J. and Holland, E. A.: Interactive chemistry in the Laboratoire de Me ' te ' orologie Dynamique general circulation model : Description and background tropospheric chemistry evaluation, , 109, doi:10.1029/2003JD003957, 2004.
- Hoesly, R. M., Smith, S. J., Feng, L., Klimont, Z., Janssens-Maenhout, G., Pitkanen, T., Seibert, J. J., Vu, L., Andres, R. J., Bolt, R. M., Bond, T. C., Dawidowski, L., Kholod, N., Kurokawa, J.-I., Li, M., Liu, L., Lu, Z., Moura, M. C. P., O'Rourke, P. R. and Zhang, Q.: Historical (1750-2014) anthropogenic emissions of reactive gases and aerosols from the Community Emissions Data System (CEDS), Geosci. Model Dev., 11(1), 369–408, doi:10.5194/gmd-11-369-2018, 2018. Holmes, C. D., Prather, M. J., Søvde, O. A. and Myhre, G.: Future methane, hydroxyl, and their uncertainties: key climate and
- 495 emission parameters for future predictions, Atmos. Chem. Phys., 13(1), 285–302, doi:10.5194/acp-13-285-2013, 2013.
   Hossaini, R., Chipperfield, M. P., Montzka, S. A., Rap, A., Dhomse, S. and Feng, W.: Efficiency of short-lived halogens at influencing climate through depletion of stratospheric ozone, Nat. Geosci., 8(3), 186–190, doi:10.1038/ngeo2363, 2015.





Hossaini, R., Chipperfield, M. P., Saiz-Lopez, A., Fernandez, R., Monks, S., Feng, W., Brauer, P. and von Glasow, R.: A global model of tropospheric chlorine chemistry: Organic versus inorganic sources and impact on methane oxidation, J.
Geophys. Res. Atmos., 121(23), 14,214-271,297, doi:https://doi.org/10.1002/2016JD025756, 2016.

Hu, L.: The Role of the Ocean in the Atmospheric Budgets of Methyl Bromide, Methyl Chloride and Methane, Dr. Diss. Texas A&M Univ., 2012.

Iglesias-Suarez, F., Badia, A., Fernandez, R. P., Cuevas, C. A., Kinnison, D. E., Tilmes, S., Lamarque, J.-F., Long, M. C., Hossaini, R. and Saiz-Lopez, A.: Natural halogens buffer tropospheric ozone in a changing climate, Nat. Clim. Chang., 10(2),

- 505 147–154, doi:10.1038/s41558-019-0675-6, 2020. Intergovernmental Panel on Climate Change, Ed.: Anthropogenic and natural radiative forcing, in Climate Change 2013 the Physical Science Basis: Working Group I Contribution to the Fifth Assessment Report of the Intergovernmental Panel on Climate Change, vol. 9781107057, pp. 659–740, Cambridge University Press, Cambridge., 2013.
- Jacob, D. J.: Heterogeneous chemistry and tropospheric ozone, Atmos. Environ., 34(12), 2131–2159, 510 doi:https://doi.org/10.1016/S1352-2310(99)00462-8, 2000.

Keene, W. C., Stutz, J., Pszenny, A. A. P., Maben, J. R., Fischer, E. V, Smith, A. M., von Glasow, R., Pechtl, S., Sive, B. C. and Varner, R. K.: Inorganic chlorine and bromine in coastal New England air during summer, J. Geophys. Res. Atmos., 112(D10), doi:https://doi.org/10.1029/2006JD007689, 2007.

Leser, H., Hönninger, G. and Platt, U.: MAX-DOAS measurements of BrO and NO2 in the marine boundary layer, Geophys.
Res. Lett., 30(10), doi:https://doi.org/10.1029/2002GL015811, 2003.

Lewis, T. R., Gómez Mart\'\in, J. C., Blitz, M. A., Cuevas, C. A., Plane, J. M. C. and Saiz-Lopez, A.: Determination of the absorption cross sections of higher-order iodine oxides at 355 and 532\,nm, Atmos. Chem. Phys., 20(18), 10865–10887, doi:10.5194/acp-20-10865-2020, 2020.

Lobert, J. M., Keene, W. C., Logan, J. A. and Yevich, R.: Global chlorine emissions from biomass burning: Reactive Chlorine
Emissions Inventory, J. Geophys. Res. Atmos., 104(D7), 8373–8389, doi:https://doi.org/10.1029/1998JD100077, 1999.

- Long, M. S., Keene, W. C., Easter, R. C., Sander, R., Liu, X., Kerkweg, A. and Erickson, D.: Sensitivity of tropospheric chemical composition to halogen-radical chemistry using a fully coupled size-resolved multiphase chemistry–global climate system: halogen distributions, aerosol composition, and sensitivity of climate-relevant gases, Atmos. Chem. Phys., 14(7), 3397–3425, doi:10.5194/acp-14-3397-2014, 2014.
- 525 Maasakkers, J. D., Jacob, D. J., Sulprizio, M. P., Scarpelli, T. R., Nesser, H., Sheng, J.-X., Zhang, Y., Hersher, M., Bloom, A. A., Bowman, K. W., Worden, J. R., Janssens-Maenhout, G. and Parker, R. J.: Global distribution of methane emissions, emission trends, and OH concentrations and trends inferred from an inversion of GOSAT satellite data for 2010--2015, Atmos. Chem. Phys., 19(11), 7859–7881, doi:10.5194/acp-19-7859-2019, 2019.

MacDonald, S. M., Gómez Martín, J. C., Chance, R., Warriner, S., Saiz-Lopez, A., Carpenter, L. J. and Plane, J. M. C.: A

530 laboratory characterisation of inorganic iodine emissions from the sea surface: dependence on oceanic variables and parameterisation for global modelling, Atmos. Chem. Phys., 14(11), 5841–5852, doi:10.5194/acp-14-5841-2014, 2014. Mahajan, A. S., Plane, J. M. C., Oetjen, H., Mendes, L., Saunders, R. W., Saiz-Lopez, A., Jones, C. E., Carpenter, L. J. and McFiggans, G. B.: Measurement and modelling of tropospheric reactive halogen species over the tropical Atlantic Ocean, Atmos. Chem. Phys., 10(10), 4611–4624, doi:10.5194/acp-10-4611-2010, 2010.

- Martin, M., Pöhler, D., Seitz, K., Sinreich, R. and Platt, U.: BrO measurements over the Eastern North-Atlantic, Atmos. Chem. Phys., 9(24), 9545–9554, doi:10.5194/acp-9-9545-2009, 2009.
   McCulloch, A., Aucott, M. L., Benkovitz, C. M., Graedel, T. E., Kleiman, G., Midgley, P. M. and Li, Y.-F.: Global emissions of hydrogen chloride and chloromethane from coal combustion, incineration and industrial activities: Reactive Chlorine Emissions Inventory, J. Geophys. Res. Atmos., 104(D7), 8391–8403, doi:https://doi.org/10.1029/1999JD900025, 1999.
- 540 McFiggans, G., Plane, J. M. C., Allan, B. J., Carpenter, L. J., Coe, H. and O'Dowd, C.: A modeling study of iodine chemistry





in the marine boundary layer, J. Geophys. Res. Atmos., 105(D11), 14371–14385, doi:10.1029/1999JD901187, 2000. Molina, M. J. and Rowland, F. S.: Stratospheric sink for chlorofluoromethanes: chlorine atom-catalysed destruction of ozone, Nature, 249(5460), 810–812, doi:10.1038/249810a0, 1974.

Naik, V., Voulgarakis, A., Fiore, A. M., Horowitz, L. W., Lamarque, J., Lin, M., Prather, M. J., Young, P. J., Plummer, D. A.,

545 Righi, M., Rumbold, S. T., Skeie, R., Shindell, D. T. and Stevenson, D. S.: Preindustrial to present-day changes in tropospheric hydroxyl radical and methane lifetime from the Atmospheric Chemistry and Climate Model Intercomparison Project ( ACCMIP), , 5277–5298, doi:10.5194/acp-13-5277-2013, 2013.

O'Dowd, C. D., Jimenez, J. L., Bahreini, R., Flagan, R. C., Seinfeld, J. H., Hämeri, K., Pirjola, L., Kulmala, M., Jennings, S. G. and Hoffmann, T.: Marine aerosol formation from biogenic iodine emissions., Nature, 417(6889), 632–636, doi:10.1038/nature00775, 2002.

Oltmans, S. J. and Komhyr, W. D.: Surface ozone distributions and variations from 1973–1984: Measurements at the NOAA Geophysical Monitoring for Climatic Change Baseline Observatories, J. Geophys. Res. Atmos., 91(D4), 5229–5236, doi:https://doi.org/10.1029/JD091iD04p05229, 1986.

Ordóñez, C., Lamarque, J.-F., Tilmes, S., Kinnison, D. E., Atlas, E. L., Blake, D. R., Sousa Santos, G., Brasseur, G. and Saiz-555 Lopez, A.: Bromine and iodine chemistry in a global chemistry-climate model: description and evaluation of very short-lived

- oceanic sources, Atmos. Chem. Phys., 12(3), 1423–1447, doi:10.5194/acp-12-1423-2012, 2012. Ordóñez, C., Lamarque, J., Tilmes, S., Kinnison, D. E., Atlas, E. L., Blake, D. R., Santos, G. S. and Brasseur, G.: Bromine and iodine chemistry in a global chemistry- climate model : Description and evaluation of very short-lived oceanic sources, , 1–15, n.d.
- 560 Parrella, J. P., Jacob, D. J., Liang, Q., Zhang, Y., Mickley, L. J., Miller, B., Evans, M. J., Yang, X. and Pyle, J. A.: and Physics Tropospheric bromine chemistry: implications for present and pre-industrial ozone and mercury, 6723–6740, doi:10.5194/acp-12-6723-2012, 2012a.

Parrella, J. P., Jacob, D. J., Liang, Q., Zhang, Y., Mickley, L. J., Miller, B., Evans, M. J., Yang, X., Pyle, J. A., Theys, N. and Van Roozendael, M.: Tropospheric bromine chemistry: implications for present and pre-industrial ozone and mercury, Atmos.
Chem. Phys., 12(15), 6723–6740, doi:10.5194/acp-12-6723-2012, 2012b.

Platt, U. and Hönninger, G.: The role of halogen species in the troposphere., Chemosphere, 52(2), 325-338, doi:10.1016/S0045-6535(03)00216-9, 2003.

Prados-Roman, C., Butz, A., Deutschmann, T., Dorf, M., Kritten, L., Minikin, A., Platt, U., Schlager, H., Sihler, H., Theys, N., Van Roozendael, M., Wagner, T. and Pfeilsticker, K.: Airborne DOAS limb measurements of tropospheric trace gas

profiles: case studies on the profile retrieval of O\$\_{4}\$ and BrO, Atmos. Meas. Tech., 4(6), 1241–1260, doi:10.5194/amt-4-1241-2011, 2011.
Prados-Roman, C., Cuevas, C. A., Fernandez, R. P., Kinnison, D. E., Lamarque, J.-F. and Saiz-Lopez, A.: A negative feedback

between anthropogenic ozone pollution and enhanced ocean emissions of iodine, Atmos. Chem. Phys., 15(4), 2215–2224, doi:10.5194/acp-15-2215-2015, 2015a.

575 Prados-Roman, C., Cuevas, C. A., Hay, T., Fernandez, R. P., Mahajan, A. S., Royer, S.-J., Galí, M., Simó, R., Dachs, J., Großmann, K., Kinnison, D. E., Lamarque, J.-F. and Saiz-Lopez, A.: Iodine oxide in the global marine boundary layer, Atmos. Chem. Phys., 15(2), 583–593, doi:10.5194/acp-15-583-2015, 2015b. Prather, M. J., Holmes, C. D. and Hsu, J.: Reactive greenhouse gas scenarios: Systematic exploration of uncertainties and the

role of atmospheric chemistry, Geophys. Res. Lett., 39(9), doi:10.1029/2012GL051440, 2012.

580 Puentedura, O., Gil, M., Saiz-Lopez, A., Hay, T., Navarro-Comas, M., Gómez-Pelaez, A., Cuevas, E., Iglesias, J. and Gomez, L.: Iodine monoxide in the north subtropical free troposphere, Atmos. Chem. Phys., 12(11), 4909–4921, doi:10.5194/acp-12-4909-2012, 2012.

Read, K. A., Mahajan, A. S., Carpenter, L. J., Evans, M. J., Faria, B. V. E., Heard, D. E., Hopkins, J. R., Lee, J. D., Moller, S.





J., Lewis, A. C., Mendes, L., Mcquaid, J. B., Oetjen, H., Saiz-lopez, A., Pilling, M. J. and Plane, J. M. C.: Extensive halogenmediated ozone destruction over the tropical Atlantic Ocean, 453(June), 1232–1236, doi:10.1038/nature07035, 2008.
Sadourny, R. and Laval, K.: New perspectives in climate modelling, 1984.
Saiz-lopez, A., Glasow, R. Von and Saiz-lopez, A.: Chem Soc Rev, 6448–6472, doi:10.1039/c2cs35208g, 2012.
Saiz-Lopez, A., Plane, J. M. C., Baker, A. R., Carpenter, L. J., von Glasow, R., Gómez Martín, J. C., McFiggans, G. and Saunders, R. W.: Atmospheric Chemistry of Iodine, Chem. Rev., 112(3), 1773–1804, doi:10.1021/cr200029u, 2012a.

590 Saiz-Lopez, A., Lamarque, J.-F., Kinnison, D. E., Tilmes, S., Ordóñez, C., Orlando, J. J., Conley, A. J., Plane, J. M. C., Mahajan, A. S., Sousa Santos, G., Atlas, E. L., Blake, D. R., Sander, S. P., Schauffler, S., Thompson, A. M. and Brasseur, G.: Estimating the climate significance of halogen-driven ozone loss in the tropical marine troposphere, Atmos. Chem. Phys., 12(9), 3939–3949, doi:10.5194/acp-12-3939-2012, 2012b.

Saiz-Lopez, A., Fernandez, R. P., Ordóñez, C., Kinnison, D. E., Gómez Martín, J. C., Lamarque, J.-F. and Tilmes, S.: Iodine
chemistry in the troposphere and its effect on ozone, Atmos. Chem. Phys., 14(23), 13119–13143, doi:10.5194/acp-14-13119-2014, 2014.
Saiz-Lopez, A., Baidar, S., Cuevas, C. A., Koenig, T. K., Fernandez, R. P., Dix, B., Kinnison, D. E., Lamarque, J.-F.,

Rodriguez-Lloveras, X., Campos, T. L. and Volkamer, R.: Injection of iodine to the stratosphere, Geophys. Res. Lett., 42(16), 6852–6859, doi:https://doi.org/10.1002/2015GL064796, 2015.

600 Saltzman, E. S., Aydin, M., De Bruyn, W. J., King, D. B. and Yvon-Lewis, S. A.: Methyl bromide in preindustrial air: Measurements from an Antarctic ice core, J. Geophys. Res. Atmos., 109(D5), doi:https://doi.org/10.1029/2003JD004157, 2004.

Sander, S. P., Friedl, R. R., Golden, D. M., Kurylo, M. J., Moortgat, G. K., Keller-Rudek, H., Wine, P. H., Ravishankara, A. R., Kolb, C. E., Molina, M. J., Finlayson-Pitts, B. J., Huie, R. E., Orkin, V. L.: Chemical Kinetics and Photochemical Data for
Use in Atmospheric Studies, JPL Publ., 06–2(Evaluation Number 15), 2006.

Sander, S., Friedl, R., Golden, D., Kurylo, M., Huie, R., Orkin, V., Moortgat, G., Ravishankara, A. R., Kolb, C., Molina, M. and Finlayson-Pitts, B.: Chemical Kinetics and Photochemical Data for Use in Atmosheric Studies; JPL Publication 02-25, 2003.

Schmidt, J. A., Jacob, D. J., Horowitz, H. M., Hu, L., Sherwen, T., Evans, M. J., Liang, Q., Suleiman, R. M., Oram, D. E.,

610 Breton, M. Le, Percival, C. J., Wang, S., Dix, B. and Volkamer, R.: Modeling the observed tropospheric BrO background : Importance of multiphase chemistry and implications for ozone , OH , and mercury, , 819–835, doi:10.1002/2015JD024229.Received, 2016. Sherwen, T., Schmidt, J. A., Evans, M. J., Carpenter, L. J., Großmann, K., Volkamer, R., Saiz-lopez, A., Prados-roman, C.,

Mahajan, A. S. and Ordóñez, C.: Global impacts of tropospheric halogens (Cl, Br, I) on oxidants and composition in GEOS Chem, , 12239–12271, doi:10.5194/acp-16-12239-2016, 2016a.

Sherwen, T., Evans, M. J., Carpenter, L. J., Andrews, S. J., Lidster, R. T., Dix, B., Koenig, T. K. and Sinreich, R.: Iodine 's impact on tropospheric oxidants : a global model study in GEOS-Chem, 1161–1186, doi:10.5194/acp-16-1161-2016, 2016b.
Sherwen, T., Evans, M. J., Carpenter, L. J., Schmidt, J. A. and Mickley, L. J.: Halogen chemistry reduces tropospheric O 3 radiative forcing, 1557–1569, doi:10.5194/acp-17-1557-2017, 2017.

- Simpson, W. R., Brown, S. S., Glasow, R. Von, Saiz-lopez, A. and Thornton, J. A.: Tropospheric Halogen Chemistry: Sources, Cycling, and Impacts, doi:10.1021/cr5006638, 2015.
   Stephen A. Montzka, S. Reimannander, Andreas Engel, Kirstin Kruger, O?Doherty Simon, William T. Sturges, Donald R. Blake, Marcel Dorf Dorf, Paul J. Fraser, Lucien Froidevaux, Kenneth Jucks, Karin Kreher, Michael J. Kurylo III, Abdelwahid Mellouki, Jo, D. P. V.: Ozone-Depleting Substances (ODSs) and Related Chemicals, Chapter 1 in Scientific Assessment of
- 625 Ozone Depletion: 2010., 2011. Stevenson, D. S., Dentener, F. J., Schultz, M. G., Ellingsen, K., van Noije, T. P. C., Wild, O., Zeng, G., Amann, M., Atherton,



645



C. S., Bell, N., Bergmann, D. J., Bey, I., Butler, T., Cofala, J., Collins, W. J., Derwent, R. G., Doherty, R. M., Drevet, J., Eskes, H. J., Fiore, A. M., Gauss, M., Hauglustaine, D. A., Horowitz, L. W., Isaksen, I. S. A., Krol, M. C., Lamarque, J.-F., Lawrence, M. G., Montanaro, V., Müller, J.-F., Pitari, G., Prather, M. J., Pyle, J. A., Rast, S., Rodriguez, J. M., Sanderson, M. G., Savage,

N. H., Shindell, D. T., Strahan, S. E., Sudo, K. and Szopa, S.: Multimodel ensemble simulations of present-day and near-future tropospheric ozone, J. Geophys. Res. Atmos., 111(D8), doi:10.1029/2005JD006338, 2006.
Stevenson, D. S., Zhao, A., Naik, V., O'Connor, F. M., Tilmes, S., Zeng, G., Murray, L. T., Collins, W. J., Griffiths, P. T., Shim, S., Horowitz, L. W., Sentman, L. T. and Emmons, L.: Trends in global tropospheric hydroxyl radical and methane lifetime since 1850 from AerChemMIP, Atmos. Chem. Phys., 20(21), 12905–12920, doi:10.5194/acp-20-12905-2020, 2020.

Stolarski, R. S. and Cicerone, R. J.: Stratospheric Chlorine: a Possible Sink for Ozone, Can. J. Chem., 52(8), 1610–1615, doi:10.1139/v74-233, 1974.
Store S. Belloneki, Y. Sahula, M. Bakki, S. Cuerret D. Forterre Chainey, A. Turguety, S. Caria, A. Déardraia, C.

Szopa, S., Balkanski, Y., Schulz, M., Bekki, S., Cugnet, D., Fortems-Cheiney, A., Turquety, S., Cozic, A., Déandreis, C., Hauglustaine, D., Idelkadi, A., Lathière, J., Lefevre, F., Marchand, M., Vuolo, R., Yan, N. and Dufresne, J.-L.: Aerosol and ozone changes as forcing for climate evolution between 1850 and 2100, Clim. Dyn., 40(9), 2223–2250, doi:10.1007/s00382-640 012-1408-y, 2013.

Volkamer, R., Baidar, S., Campos, T. L., Coburn, S., DiGangi, J. P., Dix, B., Eloranta, E. W., Koenig, T. K., Morley, B., Ortega, I., Pierce, B. R., Reeves, M., Sinreich, R., Wang, S., Zondlo, M. A. and Romashkin, P. A.: Aircraft measurements of BrO, IO, glyoxal, NO\$\_{2}\$, H\$\_{2}\$O, O\$\_{2}\$ and aerosol extinction profiles in the tropics: comparison with aircraft-/ship-based in situ and lidar measurements, Atmos. Meas. Tech., 8(5), 2121–2148, doi:10.5194/amt-8-2121-2015, 2015.

- Voulgarakis, A., Naik, V., Lamarque, J.-F., Shindell, D. T., Young, P. J., Prather, M. J., Wild, O., Field, R. D., Bergmann, D., Cameron-Smith, P., Cionni, I., Collins, W. J., Dalsøren, S. B., Doherty, R. M., Eyring, V., Faluvegi, G., Folberth, G. A., Horowitz, L. W., Josse, B., MacKenzie, I. A., Nagashima, T., Plummer, D. A., Righi, M., Rumbold, S. T., Stevenson, D. S., Strode, S. A., Sudo, K., Szopa, S. and Zeng, G.: Analysis of present day and future OH and methane lifetime in the ACCMIP
  simulations, Atmos. Chem. Phys., 13(5), 2563–2587, doi:10.5194/acp-13-2563-2013, 2013.
- Wang, S., Schmidt, J. A., Baidar, S., Coburn, S., Dix, B., Koenig, T. K., Apel, E., Bowdalo, D., Campos, T. L., Eloranta, E., Evans, M. J., DiGangi, J. P., Zondlo, M. A., Gao, R.-S., Haggerty, J. A., Hall, S. R., Hornbrook, R. S., Jacob, D., Morley, B., Pierce, B., Reeves, M., Romashkin, P., ter Schure, A. and Volkamer, R.: Active and widespread halogen chemistry in the tropical and subtropical free troposphere, Proc. Natl. Acad. Sci., 112(30), 9281 LP 9286, doi:10.1073/pnas.1505142112, 2015.
- Wang, X., Jacob, D. J., Eastham, S. D., Sulprizio, M. P., Zhu, L., Chen, Q., Alexander, B., Sherwen, T., Evans, M. J., Lee, B. H., Haskins, J. D., Lopez-Hilfiker, F. D., Thornton, J. A., Huey, G. L. and Liao, H.: The role of chlorine in global tropospheric chemistry, Atmos. Chem. Phys., 19(6), 3981–4003, doi:10.5194/acp-19-3981-2019, 2019.
- Wang, X., Jacob, D. J., Downs, W., Zhai, S., Zhu, L., Shah, V., Holmes, C. D., Sherwen, T., Alexander, B., Evans, M. J.,
  Eastham, S. D., Neuman, J. A., Veres, P., Koenig, T. K., Volkamer, R., Huey, L. G., Bannan, T. J., Percival, C. J., Lee, B. H. and Thornton, J. A.: Global tropospheric halogen (Cl, Br, I) chemistry and its impact on oxidants, Atmos. Chem. Phys. Discuss., 2021, 1–34, doi:10.5194/acp-2021-441, 2021.
  Wang, Y. and Jacob, D. J.: Anthropogenic forcing on tropospheric ozone and OH since preindustrial times, J. Geophys. Res.

Atmos., 103(D23), 31123–31135, doi:10.1029/1998JD100004, 1998.

Wesely, M. L.: Parameterization of surface resistances to gaseous dry deposition in regional-scale numerical models, Atmos. Environ., 23(6), 1293–1304, doi:https://doi.org/10.1016/0004-6981(89)90153-4, 1989.
Wild, O. and Palmer, P.: How sensitive is tropospheric oxidation to anthropogenic emissions, Geophys. Res. Lett., 35, 2008.
Wild, O., Voulgarakis, A., O'Connor, F., Lamarque, J.-F., Ryan, E. M. and Lee, L.: Global sensitivity analysis of chemistry-climate model budgets of tropospheric ozone and OH: exploring model diversity, Atmos. Chem. Phys., 20(7), 4047–4058,





#### 670 doi:10.5194/acp-20-4047-2020, 2020.

Worton, D. R., Sturges, W. T., Schwander, J., Mulvaney, R., Barnola, J.-M. and Chappellaz, J.: 20th century trends and budget implications of chloroform and related tri-and dihalomethanes inferred from firn air, Atmos. Chem. Phys., 6(10), 2847–2863, doi:10.5194/acp-6-2847-2006, 2006.

Yang, X., Cox, R. A., Warwick, N. J., Pyle, J. A., Carver, G. D., O'Connor, F. M. and Savage, N. H.: Tropospheric bromine
chemistry and its impacts on ozone: A model study, J. Geophys. Res. Atmos., 110(D23),
doi:https://doi.org/10.1029/2005JD006244, 2005.
Young, P. J., Archibald, A. T., Bowman, K. W., Lamarque, J.-F., Naik, V., Stevenson, D. S., Tilmes, S., Voulgarakis, A.,
Wild, O., Bergmann, D., Cameron-Smith, P., Cionni, I., Collins, W. J., Dalsøren, S. B., Doherty, R. M., Eyring, V., Faluvegi,

Wild, O., Bergmann, D., Cameron-Smith, P., Cionni, I., Collins, W. J., Dalsøren, S. B., Doherty, R. M., Eyring, V., Faluvegi,G., Horowitz, L. W., Josse, B., Lee, Y. H., MacKenzie, I. A., Nagashima, T., Plummer, D. A., Righi, M., Rumbold, S. T.,

680 Skeie, R. B., Shindell, D. T., Strode, S. A., Sudo, K., Szopa, S. and Zeng, G.: Pre-industrial to end 21st century projections of tropospheric ozone from the Atmospheric Chemistry and Climate Model Intercomparison Project (ACCMIP), Atmos. Chem. Phys., 13(4), 2063–2090, doi:10.5194/acp-13-2063-2013, 2013.

Zhu, L., Jacob, D. J., Eastham, S. D., Sulprizio, M. P., Wang, X., Sherwen, T., Evans, M. J., Chen, Q., Alexander, B., Koenig, T. K., Volkamer, R., Huey, L. G., Le Breton, M., Bannan, T. J. and Percival, C. J.: Effect of sea salt aerosol on tropospheric

685 bromine chemistry, Atmos. Chem. Phys., 19(9), 6497–6507, doi:10.5194/acp-19-6497-2019, 2019.