

Complementarity of dark matter direct detection targets

Miguel Pato, Laura Baudis, Gianfranco Bertone, Roberto Ruiz de Austri,

Louis E. Strigari, Roberto Trotta

▶ To cite this version:

Miguel Pato, Laura Baudis, Gianfranco Bertone, Roberto Ruiz de Austri, Louis E. Strigari, et al.. Complementarity of dark matter direct detection targets. Physical Review D, 2011, 83, 10.1103/Phys-RevD.83.083505 . insu-03646004

HAL Id: insu-03646004 https://insu.hal.science/insu-03646004

Submitted on 21 Apr 2022

HAL is a multi-disciplinary open access archive for the deposit and dissemination of scientific research documents, whether they are published or not. The documents may come from teaching and research institutions in France or abroad, or from public or private research centers. L'archive ouverte pluridisciplinaire **HAL**, est destinée au dépôt et à la diffusion de documents scientifiques de niveau recherche, publiés ou non, émanant des établissements d'enseignement et de recherche français ou étrangers, des laboratoires publics ou privés.

Complementarity of dark matter direct detection targets

Miguel Pato,^{1,2,3,*} Laura Baudis,⁴ Gianfranco Bertone,^{1,2} Roberto Ruiz de Austri,⁵ Louis E. Strigari,⁶ and Roberto Trotta⁷

¹Institute for Theoretical Physics, University of Zürich, Winterthurerst. 190, 8057 Zürich CH

²Institut d'Astrophysique de Paris, UMR 7095-CNRS, University Pierre & Marie Curie, 98bis Bd Arago 75014 Paris, France

³Dipartimento di Fisica, Università degli Studi di Padova, via Marzolo 8, I-35131, Padova, Italy

⁴Physics Institute, University of Zürich, Winterthurerst. 190, 8057 Zürich CH

⁵Instituto de Física Corpuscular, IFIC-UV/CSIC, Valencia, Spain

⁶Kavli Institue for Particle Astrophysics & Cosmology, Stanford University, Stanford, California, 94305, USA

⁷Astrophysics Group, Imperial College London, Blackett Laboratory, Prince Consort Road, London SW7 2AZ, UK

(Received 22 December 2010; published 11 April 2011)

We investigate the reconstruction capabilities of the dark matter mass and spin-independent cross section from future ton-scale direct detection experiments using germanium, xenon, or argon as targets. Adopting realistic values for the exposure, energy threshold, and resolution of dark matter experiments which will come online within 5 to 10 years, the degree of complementarity between different targets is quantified. We investigate how the uncertainty in the astrophysical parameters controlling the local dark matter density and velocity distribution affects the reconstruction. For a 50 GeV WIMP, astrophysical uncertainties degrade the accuracy in the mass reconstruction by up to a factor of \sim 4 for xenon and germanium, compared to the case when astrophysical quantities are fixed. However, the combination of argon, germanium, and xenon data increases the constraining power by a factor of \sim 2 compared to germanium or xenon alone. We show that future direct detection experiments can achieve self-calibration of some astrophysical parameters, and they will be able to constrain the WIMP mass with only very weak external astrophysical constraints.

DOI: 10.1103/PhysRevD.83.083505

PACS numbers: 95.35.+d, 29.40.-n, 98.35.Gi

I. INTRODUCTION

Many experiments are currently searching for dark matter (DM) in the form of weakly interacting massive particles (WIMPs), by looking for rare scattering events off nuclei in the detectors, and many others are planned for the next decade [1–6]. This direct DM detection strategy has brought over the last year several interesting observations and upper limits. The results of the DAMA/LIBRA [7] and. more recently, the CoGeNT [8] Collaborations have been tentatively interpreted as due to DM particles. It appears however that these results cannot be fully reconciled with other experimental findings, in particular, with the null searches from XENON100 [9-11] or CDMS [12], and are also in tension with ZEPLIN-III [13]. In this context, the next generation of low-background, underground detectors is eagerly awaited and will hopefully confirm or rule out a DM interpretation.

If convincing evidence is obtained for DM particles with direct detection experiments, the obvious next step will be to attempt a reconstruction of the physical parameters of the DM particle, namely, its mass and scattering cross section (see, e.g., Refs. [14–16]). This is a nontrivial task, hindered by the different uncertainties associated with the computation of WIMP-induced recoil spectra. In particular, Galactic model uncertainties—i.e., uncertainties pertaining to the density and velocity distribution of WIMPs in our neighborhood—play a crucial role. In attempting reconstruction, the simplest assumption to make is a fixed local DM density $\rho_0 = 0.3 \text{ GeV/cm}^3$ and a "standard halo model," i.e., an isotropic isothermal sphere density profile and a Maxwell-Boltzmann distribution of velocities with a given galactic escape velocity v_{esc} and one-dimensional dispersion $\sigma^2 \equiv v_0^2/2 = v_{lsr}^2/2 (v_0 \text{ being}$ the most probable velocity and v_{lsr} the local circular velocity, see below). However, the Galactic model parameters are only estimated to varying degrees of accuracy, so that the true local population of DM likely deviates from the highly idealized standard halo model.

Several attempts have been made to improve on the standard approach [16–19]. In the case of a detected signal at one experiment, recent analyses have studied how complementary detectors can extract dark matter properties, independent of our knowledge of the Galactic model [20]. Certain properties of dark matter may also be extracted under assumptions about the nature of the nuclear recoil events [21]. Furthermore, eventual multiple signals at different targets have been shown to be useful in constraining both dark matter and astrophysical properties [22] and in extracting spin-dependent and spin-independent (SI) couplings [23,24]. Here, using a Bayesian approach, we study how uncertainties on Galactic model parameters affect the determination of the DM mass m_{χ} and spin-independent WIMP-proton scattering cross section $\sigma_{\rm SI}^p$. In particular we focus on realistic experimental capabilities for the future generation of ton-scale detectors-to be reached within the

^{*}pato@iap.fr

next 10 years—with noble liquids (argon, xenon) and cryogenic (germanium) technologies.

The main focus of this paper is the complementarity between different detection targets. It is well-known (see, e.g., [2]) that different targets are sensitive to different directions in the $m_{\chi} - \sigma_{\rm SI}^p$ plane, which is very useful to achieve improved reconstruction capabilities-or more stringent bounds in the case of null results. This problem has often been addressed without taking proper account of Galactic model uncertainties. Using xenon (Xe), argon (Ar), and germanium (Ge) as case studies, we ascertain to what extent unknowns in Galactic model parameters limit target complementarity. A thorough understanding of complementarity will be crucial in the near future since it provides us with a sound handle to compare experiments and, if needed, decide upon the best target to bet on future detectors. Our results also have important consequences for the combination of collider observables and direct detection results (for a recent work see [25]).

Besides degrading the extraction of physical properties like m_{χ} and σ_{SI}^p , uncertainties in the Galactic model will challenge our ability to distinguish between different particle physics frameworks in case of a positive signal. Other relevant unknowns are hadronic uncertainties, related essentially to the content of nucleons [26]. Here, we undertake a model-independent approach without specifying an underlying WIMP theory and using m_{χ} and σ_{SI}^p as our phenomenological parameters—for this reason we shall not address hadronic uncertainties (hidden in σ_{SI}^p). A comprehensive work complementary to ours and done in the supersymmetric framework has been presented recently [27,28].

The paper is organized as follows. In the next section, we give some basic formulas for WIMP-nucleus recoil rates in direct detection experiments. In Sec. III the upcoming experimental capabilities are detailed, while Sec. IV describes our Bayesian approach. We outline the relevant Galactic model uncertainties and our modelling of the velocity distribution function in Sec. V and present our results in Sec. VI before concluding in Sec. VII.

II. BASICS OF DIRECT DARK MATTER DETECTION

Several thorough reviews on direct dark matter searches exist in the literature [1–6]. In this section, we simply recall the relevant formulas, emphasizing the impact of target properties and unknown quantities.

The elastic recoil spectrum produced by WIMPs of mass m_{χ} and local density ρ_0 on target nuclei N(A, Z) of mass m_N is

$$\frac{dR}{dE_R}(E_R) = \frac{\rho_0}{m_\chi m_N} \int_{\mathcal{V}} d^3 \vec{v} v f(\vec{v} + \vec{v}_e) \frac{d\sigma_{\chi - N}}{dE_R}(v, E_R),$$
(1)

where \vec{v} is the WIMP velocity in the detector rest frame, \vec{v}_e is the Earth velocity in the Galactic rest frame, $f(\vec{w})$ is the WIMP velocity distribution in the galactic rest frame, and $\sigma_{\chi-N}$ is the WIMP-nucleus cross section. The integral is performed over $\mathcal{V}: v > v_{\min}(E_R)$, where v_{\min} is the minimum WIMP velocity that produces a nuclear recoil of energy E_R . Equation (1) simply states that the recoil rate is the flux of WIMPs $\rho_0 v/m_{\chi}$, averaged over the velocity distribution $f(\vec{w})$, times the probability of interaction with one target nucleus $\sigma_{\chi-N}$. Anticipating the scale of future detectors, we will think of measuring dR/dE_R in units of counts/ton/yr/keV. For nonrelativistic (elastic) collisions as appropriate for halo WIMPs, presenting $v/c \sim 10^{-3}$ the kinematics fixes the recoil energy

$$E_R(m_{\chi}, \upsilon, A, \theta') = \frac{\mu_N^2 \upsilon^2 (1 - \cos \theta')}{m_N},$$

and the minimum velocity

$$v_{\min}(m_{\chi}, E_R, A) = \sqrt{\frac{m_N E_R}{2\mu_N^2}}$$

in which θ' is the scattering angle in the center of mass and $\mu_N = \frac{m_X m_N}{m_X + m_N}$ is the WIMP-nucleus reduced mass.

In principle, all WIMP-nucleus couplings enter in the cross-section $\sigma_{\chi-N}$. However, we shall focus solely on SI scalar interactions so that

$$\frac{d\sigma_{\chi-N}}{dE_R} = \frac{m_N}{2\mu_N^2 v^2} \sigma_{\rm SI}^N F^2(A, E_R),$$

where $\sigma_{\text{SI}}^N = \frac{4\mu_n^N}{\pi} [Zf_p + (A - Z)f_n]^2$ is the WIMPnucleus spin-independent cross section at zero momentum transfer and $F(A, E_R)$ is the so-called form factor that accounts for the exchange of momentum. Assuming that the WIMP couplings to protons and neutrons are similar, $f_p \sim f_n$, and defining $\sigma_{\text{SI}}^p \equiv \frac{4\mu_p^2}{\pi} f_p^2$ (μ_p being the WIMPproton reduced mass), one gets

$$\frac{d\sigma_{\chi-N}}{dE_R} = \frac{m_N}{2\mu_p^2 v^2} \sigma_{\rm SI}^p A^2 F^2(A, E_R).$$
(2)

For the form factor, we use the parametrization in [2] appropriate for spin-independent couplings, namely,

$$F(A, E_R) = 3 \frac{\sin(qr_n) - (qr_n)\cos(qr_n)}{(qr_n)^3} \exp(-(qs)^2/2),$$

with $qr = 6.92 \times 10^{-3} A^{1/2} (E/\text{keV})^{1/2} r/\text{fm}$, $s \approx 0.9$ fm, $r_n^2 = c^2 + \frac{7}{3} \pi^2 a^2 - 5s^2$, $c/\text{fm} = 1.23 A^{1/3} - 0.6$, and $a \approx 0.52$ fm.

As noticed above, in Eq. (1) \vec{v}_e is the Earth velocity with respect to the galactic rest frame and amounts to $\vec{v}_e = \vec{v}_{\rm lsr} + \vec{v}_{\rm pec} + \vec{v}_{\rm orb}$, where $v_{\rm lsr} \sim \mathcal{O}(250)$ km/s is the local circular velocity, $v_{\rm pec} \sim \mathcal{O}(10)$ km/s is the peculiar velocity of the Sun (with respect to $\vec{v}_{\rm lsr}$) and $v_{\rm orb} \sim \mathcal{O}(30)$ km/s is the Earth velocity with respect to the Sun (i.e., the Earth orbit). Here, we are not interested in the annual modulation signal nor directional signatures but rather in the average recoil rate—therefore we shall neglect $\vec{v}_{\rm pec}$ and $\vec{v}_{\rm orb}$ and take $\vec{v}_e \simeq \vec{v}_{\rm lsr} = {\rm const.}$

Under these assumptions, Eq. (1) may be recast in a very convenient way:

$$\frac{dR}{dE_R}(E_R) = \frac{\rho_0 \sigma_{\text{SI}}^p}{2\mu_p^2 m_\chi} \times A^2 F^2(A, E_R) \\ \times \mathcal{F}(v_{\min}(m_\chi, E_R, A), \vec{v}_e; v_0, v_{\text{esc}}), \quad (3)$$

where we have used Eq. (2), defined

$$\mathcal{F} \equiv \int_{\gamma} d^3 \vec{v} \frac{f(\vec{v} + \vec{v}_e)}{v} \tag{4}$$

and made explicit the dependence of \mathcal{F} on the velocity distribution parameters v_0 and v_{esc} . Below we discuss in more detail the connection between the parameters v_0 and v_{lsr} . The distribution of DM is encoded in the factor \mathcal{F} (and ρ_0), whereas the detector-related quantities appear in $A^2F^2(A, E_R)$ (and v_{min}). The apparent degeneracy along the direction $\rho_0\sigma_{SI}^p/m_{\chi} = \text{const}$ may be broken by using different recoil energies and/or different targets since \mathcal{F} is sensitive to a nontrivial combination of m_{χ} , E_R , and A. Nevertheless, for very massive WIMPs $m_{\chi} \gg m_N \sim$ $\mathcal{O}(100)$ GeV $\gg m_p$, the minimum velocity becomes independent of m_{χ} , $v_{min} \approx \sqrt{E_R/(2m_N)}$, and the degeneracy $\rho_0 \sigma_{SI}^p/m_{\chi}$ cannot be broken. Depending on the target being used, this usually happens for WIMP masses above a few hundred GeV.

Ultimately, the observable we will be interested in is the number of recoil events in a given energy bin $E_1 < E_R < E_2$:

$$N_R(E_1, E_2) = \int_{E_1}^{E_2} dE_R \epsilon_{\text{eff}} \frac{d\tilde{R}}{dE_R},$$
 (5)

 $\epsilon_{\rm eff}$ being the effective exposure (usually expressed in ton \times yr) and $d\tilde{R}/dE_R$ the recoil rate smeared according to the energy resolution of the detector $\sigma(E)$,

$$\frac{d\tilde{R}}{dE_R} = \int dE' \frac{dR}{dE_R} (E') \frac{1}{\sqrt{2\pi}\sigma(E')} \exp\left(-\frac{(E-E')^2}{2\sigma^2(E')}\right)$$

Three fiducial WIMP models will be used to assess the capabilities of future direct detection experiments: $m_{\chi} = 25$, 50, and 250 GeV, all with $\sigma_{\rm SI}^p = 10^{-9}$ pb. These models are representative of well-motivated candidates such as neutralinos in supersymmetric theories [29].

III. UPCOMING EXPERIMENTAL CAPABILITIES

Currently, the most stringent constraints on the SI WIMP-nucleon coupling are those obtained by the CDMS [30] and XENON [9] Collaborations. While

XENON100 should probe the cross-section region down to 5×10^{-45} cm² with data already in hand, the XENON1T [31] detector, whose construction is scheduled to start by mid 2011, is expected to reach another order of magnitude in sensitivity improvement. To test the σ_{SI}^p region down to 10^{-47} cm² $\equiv 10^{-11}$ pb and below, a new generation of detectors with larger WIMP target masses and ultralow backgrounds is needed. Since we are interested in the prospects for detection in the next 5 to 10 years, we discuss new projects that can realistically be built on this time scale, adopting the most promising detection techniques, namely, noble liquid time projection chambers and cryogenic detectors operated at mK temperatures.

In Europe, two large consortia, DARWIN [32] and EURECA [33], gathering the expertise of several groups working on existing DM experiments are funded for research and development and design studies to push noble liquid and cryogenic experiments to the multiton and ton scale, respectively. DARWIN is devoted to noble liquids, having as main goal the construction of a multiton liquid Xe (LXe) and/or liquid Ar (LAr) instrument [34], with data taking to start around 2016. The XENON, ArDM, and WARP Collaborations participate actively in the DARWIN project. EURECA is a design study dedicated to cryogenic dark matter detectors operated at mK temperatures. The proposed roadmap is to improve upon CRESST [35] and EDELWEISS [36] technologies and build a ton-scale detector by 2018, with a SI sensitivity of about 10^{-46} cm² $\equiv 10^{-10}$ pb. The complementarity between DARWIN and EURECA is of utmost importance for dark matter direct searches since a solid, uncontroversial discovery requires signals in distinct targets and preferentially distinct technologies. In an international context, two engineering studies (MAX [37] and LZS [38]) are funded in the U.S. for ton to multi-ton-scale LXe and LAr time projection chambers and the SuperCDMS/ GEODM Collaboration [39] plans to operate an 1.5 ton Ge cryogenic experiment at DUSEL [40]. In Japan, the XMASS experiment [41], using a total of 800 kg of liquid xenon in a single-phase detector, is under commissioning at the Kamioka underground laboratory [42], while a large single-phase liquid argon detector, DEAP-3600 [43], using 3.6 tons of LAr is under construction at SNOLab [44].

Given these developments, we will focus on the three most promising targets: Xe and Ar as examples of noble liquid detectors, and Ge as a case study for the cryogenic technique. In the case of a Ge target, we assume an 1.5 ton detector (1 ton as fiducial target mass), 3 years of operation, an energy threshold for nuclear recoils of $E_{\text{thr,Ge}} = 10 \text{ keV}$, and an energy resolution given by

$$\sigma_{\rm Ge}(E) = \sqrt{(0.3)^2 + (0.06)^2 E/\rm keV}$$
 keV. (6)

For a liquid Xe detector, we assume a total mass of 8 tons (5 tons in the fiducial region), 1 yr of operation,

TABLE I. Characteristics of future direct dark matter experiments using xenon, germanium, and argon as target nuclei are shown. In all cases the level of background in the fiducial mass region is negligible for the corresponding effective exposure. See Sec. III for further details.

Target	ϵ [ton × yr]	$\eta_{ m cut}$	$A_{\rm NR}$	$\epsilon_{\rm eff}$ [ton × yr]	$E_{\rm thr}$ [keV]	$\sigma(E)$ [keV]	Background events/ $\epsilon_{\rm eff}$
Xe	5.0	0.8	0.5	2.00	10	Equation (7)	<1
Ge	3.0	0.8	0.9	2.16	10	Equation (6)	<1
Ar	10.0	0.8	0.8	6.40	30	Equation (8)	<1

an energy threshold for nuclear recoils of $E_{\text{thr,Xe}} = 10 \text{ keV}$, and an energy resolution of

$$\sigma_{\rm Xe}(E) = 0.6 \text{ keV}\sqrt{E/\text{keV}}.$$
 (7)

Finally, for a liquid Ar detector, we assume a total mass of 20 tons (10 tons in the fiducial region), 1 yr of operation, an energy threshold for nuclear recoils of $E_{\text{thr,Ar}} = 30 \text{ keV}$, and an energy resolution of [45]

$$\sigma_{\rm Ar}(E) = 0.7 \text{ keV}\sqrt{E/\text{keV}}.$$
(8)

To calculate realistic exposures, we make the following assumptions: nuclear recoils acceptances $A_{\rm NR}$ of 90%, 80%, and 50% for Ge, Ar, and Xe, respectively, and an additional, overall cut efficiency $\eta_{\rm cut}$ of 80% in all cases, which, for simplicity, we consider to be constant in energy. We hypothesize less than one background event per given effective exposure $\epsilon_{\rm eff}$, which amounts to 2.16 ton \times yr in Ge, 6.4 ton \times yr in Ar, and 2 ton \times yr in Xe, after allowing for all cuts. Such an ultralow background will be achieved by a combination of background rejection using the ratio of charge-to-light in Ar and Xe, and charge-to-phonon in Ge, the timing characteristics of raw signals, the self-shielding properties and extreme radio-purity of detector materials, as well as a minimization of exposure to cosmic rays above ground.

The described characteristics are summarized in Table I. We note that in the following we shall consider recoil energies below 100 keV only; to increase this maximal value may add some information but the effect is likely small given the exponential nature of WIMP-induced recoiling spectra.

IV. STATISTICAL METHODOLOGY

We take a Bayesian approach to parameter inference. We begin by briefly summarizing the basics, and we refer the reader to [46] for further details. Bayesian inference rests on Bayes theorem, which reads

$$p(\Theta|d) = \frac{p(d|\Theta)p(\Theta)}{p(d)},$$
(9)

here $p(\Theta|d)$ is the posterior probability density function for the parameters of interest, Θ , given data d, $p(d|\Theta) = \mathcal{L}(\Theta)$ is the likelihood function (when viewed as a function of Θ for fixed data d) and $p(\Theta)$ is the prior. Bayes' theorem thus updates our prior knowledge about the parameters to the posterior by accounting for the information contained in the likelihood. The normalization constant on the righthand side of Eq. (9) is the Bayesian evidence and it is given by the average likelihood under the prior:

$$p(d) = \int d\Theta p(d|\Theta) p(\Theta).$$
(10)

The evidence is the central quantity for Bayesian model comparison [47], but it is just a normalization constant in the context of the present paper.

The parameter set Θ contains the DM quantities we are interested in (mass and scattering cross section), and also the Galactic model parameters, which we regard as nuisance parameters, entering the calculation of direct detection signals, namely, ρ_0 , v_0 , v_{esc} , k, see Eq. (3) and Sec. V. We further need to define priors $p(\Theta)$ for all of our parameters. For the DM parameters, we adopt flat priors on the log of the mass and cross section, reflecting ignorance on their scale. For the Galactic model parameters, we choose priors that reflect our state of knowledge about their plausible values, as specified in the next section. Those priors are informed by available observational constraints as well as plausible estimations of underlying systematical errors, for example, for ρ_0 . Finally, the likelihood function for each of the direct detection experiments is given by a product of independent Poisson likelihoods over the energy bins:

$$\mathcal{L}(\Theta) = \prod_{b} \frac{N_{R}^{N_{b}}}{\hat{N}_{b}!} \exp(-N_{R}), \qquad (11)$$

where \hat{N}_b is the number of counts in each bin (generated from the true model with no shot noise, as explained below) and $N_R = N_R(E_b^{\min}, E_b^{\max})$ is the number of counts in the *b*-th bin (in the energy range $E_b^{\min} \le E \le E_b^{\max}$) when the parameters take on the value Θ , and it is given by Eq. (5). We use 10 bins for each experiment, uniformly spaced on a linear scale between the threshold energy and 100 keV. We have checked that our results are robust if we double the number of assumed energy bins. Using the experimental capabilities outlined in Sec. III, we compute the counts N_R that the benchmark WIMPs would generate, and include no background events since the expected background level in the fiducial mass region is negligible (cf. Table I). The mock counts are generated from the true model, i.e., without Poisson scatter. This is because we want to test the reconstruction capabilities without having to worry about realization noise (such a data set has been called "Asimov data" in the particle physics context [48]).

To sample the posterior distribution we employ the MULTINEST code [49–51], an extremely efficient sampler of the posterior distribution even for likelihood functions defined over a parameter space of large dimensionality with a very complex structure. In our case, the likelihood function is unimodal and well-behaved, so Monte Carlo Markov Chain techniques would be sufficient to explore it. However, MULTINEST also computes the Bayesian evidence (which Monte Carlo Markov Chain methods do not return), as it is an implementation of the nested sampling algorithm [52]. In this work, we run MULTINEST with 2000 live points, an efficiency parameter of 1.0, and a tolerance of 0.8 (see [49,50] for details).

V. VELOCITY DISTRIBUTION AND GALACTIC MODEL PARAMETERS

We now move onto discussing our modeling of the velocity distribution function and the Galactic model parameters that are input for Eq. (3). We model only the smooth component of the velocity distribution—recent results from numerical simulations indicate that the velocity distribution component arising from localized streams and substructures is likely subdominant in the calculation of direct dark matter detection signals [53,54].

We model the velocity distribution function as spherical and isotropic, and parameterize it as [55]

$$f(w) = \begin{cases} \frac{1}{N_f} \left[\exp\left(\frac{v_{\rm esc}^2 - w^2}{kv_0^2}\right) - 1 \right]^k & \text{if } w \le v_{\rm esc} \\ 0 & \text{if } w > v_{\rm esc} \end{cases}$$
(12)

This velocity distribution function was found to be flexible enough to describe the range of dark matter halo profiles found in cosmological simulations [55]. Boosting into the rest frame of the Earth implies the transformation $w^2 =$ $v^2 + v_e^2 + 2vv_e \cos \theta$, where θ is the angle between \vec{v} and $\vec{v}_e \sim \vec{v}_{lsr}$. The shape parameter that determines the power law tail of the velocity distribution is k, the escape velocity is $v_{\rm esc}$, while v_0 is a fit parameter that we discuss in detail below, and N_f is the appropriate normalization constant. The special case k = 1 represents the standard halo model with a truncated Maxwellian distribution, and the corresponding expressions for N_f and \mathcal{F} have been derived analytically in the literature—see, for instance, [18]. Note as well that, for any value of k, this distribution matches a Maxwellian distribution for sufficiently small velocities w and if $v_{\rm esc} > v_0$.

The high-velocity tail of the distributions found in numerical simulations of pure dark matter galactic halos are well modeled by 1.5 < k < 3.5 [55]. In our analysis we will expand this range to also include models that behave

similarly to pure Maxwellian distributions near the tail of the distribution, so that we vary k in the range

$$k = 0.5 - 3.5$$
 (flat). (13)

We adopt an uniform (i.e., flat) prior within the above range for k.

The range we take for the $v_{\rm esc}$ is motivated by the results of Ref. [56], where a sample of high-velocity stars is used to derive a median likelihood local escape velocity of $\bar{v}_{\rm esc} = 544 \text{ km/s}$ and a 90% confidence level interval 498 km/s $< v_{esc} < 608$ km/s. Assuming Gaussian errors this translates into an 1σ uncertainty of 33 km/s. It is important to note that this constraint on the escape velocity is derived assuming a range in the power law tail for the distribution of stars in the local neighborhood, which is then related to the power law tail in the dark matter distribution [56]. Motivated by obtaining conservative limits on the reconstructed mass and cross section of the dark matter, in our modelling we will not include such correlations between the escape velocity and the power law index k, so that in the end we take a Gaussian prior on v_{esc} with mean and standard deviation given by

$$v_{\rm esc} = 544 \pm 33 \text{ km/s} (1\sigma).$$
 (14)

Having specified ranges for v_{esc} and k, it remains to consider a range for v_0 in Eq. (12). As defined in that equation, the quantity v_0 does not directly correspond to the local circular velocity, v_{lsr} , but rather is primarily set by $v_{\rm lsr}$ and the dark matter profile. Following a procedure similar to that discussed in Ref. [55], we find the range of values v_0 compatible with a given a dark matter halo profile, ρ_0 and a range for v_{lsr} . For the above range in v_{lsr} and the values ρ_0 in Eq. (16) below, we find that the parameter v_0 can take values in the range 200–300 km/s for pure Navarro-Frenk-White dark matter halos with outer density slopes $\rho \propto r^{-3}$. Larger values of v_0 are allowed for steeper outer density slopes, though the range is found to not expand significantly if we restrict ourselves to models with outer slopes similar to the Navarro-Frenk-White case. With these caveats in mind regarding the mapping between v_0 and v_{lsr} for steeper outer slopes, for simplicity and transparency in our analysis, we will consider a similar range for v_0 as for the local circular velocity, so we take $v_0 = v_{lsr}$ (that holds in the case of the standard halo model).

For the local circular velocity and its uncertainty, a variety of measurements presents a broad range of central values and uncertainties [57]. To again remain conservative we use an interval bracketing recent determinations:

$$v_0 = v_{\rm lsr} = 230 \pm 30 \text{ km/s} (1\sigma),$$
 (15)

where we take a Gaussian prior with the above mean and standard deviation. To account for the variation of the local density of dark matter in our modeling, we will take a mean value and error given by [58,59] MIGUEL PATO et al.

TABLE II. The parameters used in our analysis, with their prior range (middle column) and the prior constraint adopted (rightmost column) are shown. See Secs. IV and V for further details.

Parameter	Prior range	Prior constraint
$\frac{\log_{10}(m_{\chi}/\text{GeV})}{\log_{10}(\sigma_{\text{SI}}^{p}/\text{pb})}$ $\rho_{0}/(\text{GeV/cm}^{3})$	(0.1, 3.0) (-10, -6) (0.001, 0.9)	Uniform prior Uniform prior Gaussian: 0.4 ± 0.1
$v_0/(km/s)$ $v_{esc}/(km/s)$ k	(80, 380) (379, 709) (0.5, 3.5)	Gaussian: 230 ± 30 Gaussian: 544 ± 33 Uniform prior

$$\rho_0 = 0.4 \pm 0.1 \text{ GeV/cm}^3 (1\sigma).$$
 (16)

There are several other recent results that determine ρ_0 , both consistent [60] and somewhat discrepant [61] with our adopted value. Even in light of these uncertainties, we take Eq. (16) to represent a conservative range for the purposes of our study.

For completeness Table II summarizes the information on the parameters used in our analysis.

VI. RESULTS

A. Complementarity of targets

We start by assuming the three dark matter benchmark models described in Sec. II ($m_{\chi} = 25, 50, 250$ GeV with $\sigma_{SI}^p = 10^{-9}$ pb) and fix the Galactic model parameters to their fiducial values, $\rho_0 = 0.4$ GeV/cm³, $v_0 = 230$ km/s, $v_{esc} = 544$ km/s, k = 1. With the experimental capabilities outlined in Sec. III, we generate mock data that, in turn, are used to reconstruct the posterior for the DM parameters m_{χ} and σ_{SI}^p . The left frame of Fig. 1 presents the results for the three benchmarks and for Xe, Ge, and Ar separately. Contours in the figure delimit regions of joint 68% and 95% posterior probability. Several comments are in order here. First, it is evident that the Ar configuration is less constraining than Xe or Ge ones, which can be traced back to its smaller A and larger E_{thr} . Moreover, it is also apparent that, while Ge is the most effective target for the benchmarks with $m_{\chi} = 25, 250$ GeV, Xe appears the best for a WIMP with $m_{\gamma} = 50$ GeV (see below for a detailed discussion). Let us stress as well that the 250 GeV WIMP proves very difficult to constrain in terms of mass and cross section due to the high-mass degeneracy explained in Sec. II. Taking into account the differences in adopted values and procedures, our results are in qualitative agreement with Ref. [27], where a study on the supersymmetrical framework was performed. However, it is worth noticing that the contours in Ref. [27] do not extend to high masses as ours for the 250 GeV benchmark—this is likely because the volume at high masses in a supersymmetrical parameter space is small.

In the right frame of Fig. 1 we show the reconstruction capabilities attained if one combines Xe and Ge data, or Xe, Ge, and Ar together, *again for when the Galactic model parameters are kept fixed*. In this case, for $m_{\chi} = 25$, 50 GeV, the configuration Xe + Ar + Ge allows the extraction of the correct mass to better than O(10) GeV accuracy. For reference, the (marginalized) mass accuracy for different mock data sets is listed in Table III. For $m_{\chi} = 250$ GeV, it is only possible to obtain a lower limit on m_{χ} .

Figure 2 shows the results of a more realistic analysis, that keeps into account the large uncertainties associated with Galactic model parameters, as discussed in Sec. V. The left frame of Fig. 2 shows the effect of varying only ρ_0 (dashed lines, blue surfaces), only v_0 (solid lines, red surfaces), and all Galactic model parameters (dotted lines, yellow surfaces) for Xe and $m_{\chi} = 50$ GeV. The Galactic

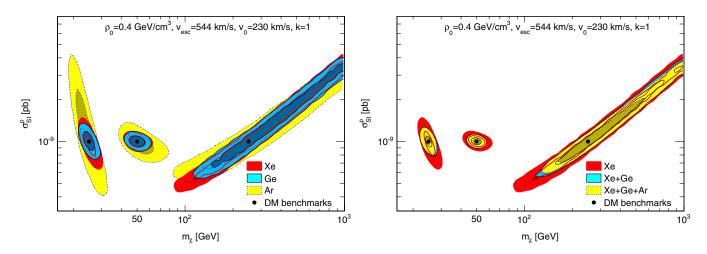


FIG. 1 (color online). The joint 68% and 95% posterior probability contours in the $m_{\chi} - \sigma_{SI}^{p}$ plane for the three DM benchmarks ($m_{\chi} = 25, 50, 250 \text{ GeV}$) with fixed Galactic model, i.e., fixed astrophysical parameters, are shown. In the left frame we show the reconstruction capabilities of Xe, Ge, and Ar configurations separately, whereas in the right frame the combined data sets Xe + Ge and Xe + Ge + Ar are shown.

COMPLEMENTARITY OF DARK MATTER DIRECT ...

TABLE III. The marginalized percent 1σ accuracy of the DM mass reconstruction for the benchmarks $m_{\chi} = 25,50$ GeV is shown. The figures between brackets refer to scans where the astrophysical parameters were marginalized over (with priors as in Table II), while the other figures refer to scans with the fiducial astrophysical setup.

	Percent 1σ accuracy							
	$m_{\chi} = 25 \text{ GeV}$	$m_{\chi} = 50 \text{ GeV}$						
Xe	6.5% (14.3%)	8.1% (20.4%)						
Ge	5.5% (16.0%)	7.0% (29.6%)						
Ar	12.3% (23.4%)	14.7% (86.5%)						
Xe + Ge	3.9% (10.9%)	5.2% (15.2%)						
Xe + Ge + Ar	3.6% (9.0%)	4.5% (10.7%)						

model uncertainties are dominated by ρ_0 and v_0 , and, once marginalized over, they blow up the constraints obtained with fixed Galactic model parameters. This amounts to a very significant degradation of mass (cf. Table III) and scattering cross-section reconstruction. Inevitably, the complementarity between different targets is affected see the right frame of Fig. 2. Still, for the 50 GeV benchmark, combining Xe, Ge, and Ar data improves the mass reconstruction accuracy with respect to the Xe only case, essentially by constraining the high-mass tail.

In order to be more quantitative in assessing the usefulness of different targets and their complementarity, we use as *figure of merit* the inverse area enclosed by the 95% marginalized contour in the $\log_{10}(m_{\chi}) - \log_{10}(\sigma_{SI}^p)$ plane inside the prior range. Notice that for the 250 GeV benchmark the degeneracy between mass and cross section is not broken—this does not lead to a vanishing figure of merit (i.e. infinite area under the contour) because we are restricting ourselves to the prior range. Figure 3 displays this figure of merit for several cases, where we have normalized

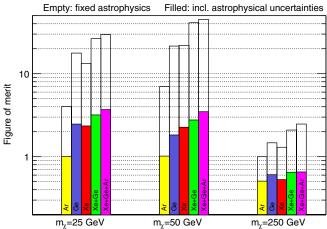


FIG. 3 (color online). The figure of merit quantifying the relative information gain on dark matter parameters for different targets and combinations thereof is shown. The values of the figure of merit are normalized to the Ar case at $m_{\chi} = 250 \text{ GeV}$ with fixed astrophysical parameters. Empty (filled) bars are for fixed astrophysical parameters (including astrophysical uncertainties).

to the Ar target at $m_{\chi} = 250$ GeV with the fixed Galactic model. Analyses with fixed Galactic model parameters are represented by empty bars, while the cases where all Galactic model parameters are marginalized over with priors as in Table II are represented by filled bars. First, one can see that all three targets perform better for WIMP masses around 50 GeV than 25 or 250 GeV if the Galactic model is fixed. When astrophysical uncertainties are marginalized over, the constraining power of the experiments becomes very similar for benchmark WIMP masses of 25 and 50 GeV. Second, Fig. 3 also confirms what was already apparent from Fig. 1: Ge is the best target

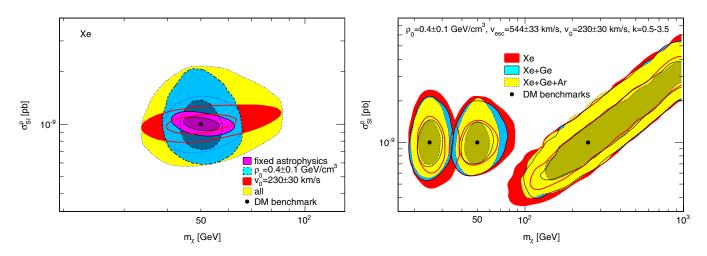


FIG. 2 (color online). The joint 68% and 95% posterior probability contours in the $m_{\chi} - \sigma_{SI}^p$ plane for the case in which astrophysical uncertainties are taken into account. In the left frame, the effect of marginalizing over ρ_0 , v_0 and all four (ρ_0 , v_0 , v_{esc} , k) astrophysical parameters is displayed for a Xe detector and the 50 GeV benchmark WIMP. In the right frame, the combined data sets Xe + Ge and Xe + Ge + Ar are used for the three DM benchmarks ($m_{\chi} = 25, 50, 250 \text{ GeV}$).

MIGUEL PATO et al.

for $m_{\chi} = 25,250$ GeV (although by a narrow margin), whereas Xe appears to be the most effective for a 50 GeV WIMP (again, by a narrow margin). Furthermore, the inclusion of uncertainties drastically reduces the amount of information one can extract from the data: the filled bars are systematically below the empty ones. Now, astrophysical uncertainties affect the complementarity between different targets in a nontrivial way. To understand this point, let us focus on the two rightmost bars for each benchmark in Fig. 3, corresponding to the data sets Xe + Ge and Xe + Ge + Ar. For instance, in the case of a 250 GeV WIMP, astrophysical uncertainties seem to reduce target complementarity: adding Ar to Xe + Geleads to a significant increase in the figure of merit for analyses with fixed astrophysics (empty bars) but has a negligible effect for analyses with varying astrophysical parameters (filled bars). For low mass benchmarks, the effect of combining two (Xe + Ge) or three targets (Xe + Ge + Ar) is to increase the figure of merit by about a factor of 2 compared to Xe alone or Ge alone, almost independently of whether the astrophysical parameters are fixed or marginalized over. However, the overall information gain on the dark matter parameters (for light WIMPs) is reduced by a factor ~ 10 if astrophysical uncertainties are taken into account, compared to the case where the Galactic model is fixed.

B. Reduction in uncertainties and self-calibration

The uncertainties used thus far and outlined in Sec. V are a reasonable representation of the current knowledge. For illustration it is also interesting to consider the effect of tighter constraints on Galactic model parameters in the reconstruction of WIMP properties. We start by computing the correlation coefficient between the parameters $(m_{\chi}, \sigma_{\rm SI}^p, \rho_0, v_0, v_{\rm esc}, k)$ when they are constrained by the combined data set Xe + Ge + Ar-see Table IV. Clearly, for all benchmark models, $\sigma_{\rm SI}^p$ and ρ_0 , as well as m_{χ} and v_0 , are strongly anticorrelated. The anticorrelation between σ_{SI}^p and ρ_0 is obvious since $dR/dE_R \propto \sigma_{SI}^p \rho_0$. As for the degeneracy between m_{χ} and v_0 , it is easy to verify that, for $v_{\min} \ll v_e \sim v_0 \ll v_{esc}$, \mathcal{F} defined in Eq. (4) goes approximately as $1/v_0$ and thus $dR/dE_R \propto$ $1/(m_{\chi}v_0)$. Table IV also shows a small (anti-)correlation between σ_{SI}^p and v_0 ; all other correlations are negligible.

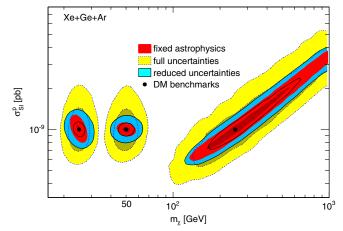


FIG. 4 (color online). The effect of reducing the uncertainty on the astrophysical parameters ρ_0 and v_0 . The red surfaces refer to the scan using the fiducial astrophysical setup; the yellow surfaces (and dotted lines) indicate the effect of marginalizing over the uncertainties in Table II; the blue surfaces (and solid lines) correspond to the reduced uncertainties $\rho_0 = 0.4 \pm 0.028 \text{ GeV/cm}^3$, $v_0 = 230 \pm 9.76 \text{ km/s}$, $v_{esc} =$ $544 \pm 33 \text{ km/s}$, k = 0.5–3.5.

Therefore, ρ_0 and v_0 are the dominant sources of uncertainty and their more accurate determination will lead to a significant improvement on the reconstruction of m_{χ} and σ_{SI}^p . To illustrate this point we follow [58] and apply a 7% (4.2%) uncertainty on ρ_0 (v_0), while maintaining the same central values as before, thus reducing the realistic error bars used above by a factor ~3.0–3.5 for both parameters. The results are shown in Fig. 4 where we consider the combination Xe + Ge + Ar. A future, more constrained astrophysical setup may indeed lead to a better reconstruction of the WIMP mass and scattering cross section.

To this point we have studied the impact of Galactic model uncertainties on the extraction of DM properties from direct detection data. However, once a positive signal is well established, it may be used to determine some of the Galactic parameters directly from direct detection data (see, e.g., [22]), without relying on external priors. This would amount to achieving a self-calibration of the astrophysical uncertainties affecting direct detection rates. In order to explore such a possibility we reran our analysis but dropping the Gaussian priors on ρ_0 , v_0 , and v_{esc} described in Sec. V. Instead, we used uniform, noninformative priors

TABLE IV. The correlation factors $r(X, Y) = cov(X, Y)/(\sigma(X)\sigma(Y))$ for the posteriors obtained from the combined data set Xe + Ge + Ar and including the astrophysical uncertainties with priors as in Table II are shown.

	$m_{\chi} = 25 \text{ GeV}$				$m_{\chi} = 50 \text{ GeV}$						$m_{\chi} = 250 \text{ GeV}$							
	m_{χ}	$\sigma^p_{ m SI}$	$ ho_0$	v_0	$v_{ m esc}$	k	m_{χ}	$\sigma^p_{ m SI}$	$ ho_0$	v_0	$v_{ m esc}$	k	m_{χ}	$\sigma^p_{ m SI}$	$ ho_0$	\boldsymbol{v}_0	$v_{ m esc}$	k
m_{γ}		0.039	-0.006	-0.850	-0.238	-0.002		0.098	-0.006	-0.870	-0.079	-0.004		0.874	-0.011	-0.615	-0.027	0.022
$\sigma_{ m SI}^{\hat{p}}$			-0.887	-0.237	0.116	0.010		•••	-0.957	-0.175	0.026	-0.031			-0.452	-0.525	-0.024	0.015
$ ho_0$	• • •	• • •	•••	0.013	-0.005	0.005		•••		0.014	-0.010	0.030				0.002	0.015	0.010
v_0	• • •	• • •	•••	• • •	-0.087	-0.004		•••			-0.151	0.011					-0.049	-0.008
$v_{ m esc}$	• • •					0.000		•••				-0.009				• • •		0.001

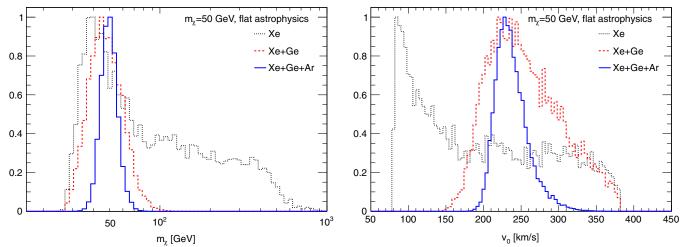


FIG. 5 (color online). The marginalized posterior distribution function for m_{χ} (left frame) and v_0 (right frame) with the data sets Xe, Xe + Ge, and Xe + Ge + Ar for the 50 GeV benchmark. The parameters ρ_0 , v_0 , v_{esc} , and k were varied in the ranges indicated in the middle column of Table II with a uniform prior and no constraint on astrophysics was applied. The probability distributions are therefore a result of the constraining power of direct detection data only, which have the potential to achieve self-calibration of the circular velocity.

on ρ_0 , v_0 , $v_{\rm esc}$, and k in the ranges indicated in the middle column of Table II. We focus on the 50 GeV benchmark and use the data sets Xe, Xe + Ge and Xe + Ge + Ar. With this large freedom on the astrophysical side, it turns out that direct detection data alone leave ρ_0 , $v_{\rm esc}$, and k unconstrained within their ranges while σ_{SI}^{p} is pinpointed within approximately 1 order of magnitude. Only the DM mass m_{χ} and the circular velocity v_0 can be constrained by direct detection, as shown in Fig. 5. This figure stresses two interesting results. First, if $m_{\chi} = 50$ GeV (and $\sigma_{SI}^p =$ 10^{-9} pb), the next generation of experiments will be able to determine the WIMP mass within a few tens of GeV (percent 1σ accuracy of 11.8%) even with very loose assumptions on the local DM distribution. Second, the right frame in Fig. 5 shows that the combination of Xe, Ge, and Ar targets is very powerful in constraining v_0 on its own without external priors. In particular, the data set Xe + Ge + Ar (solid blue line) is sufficient to infer at 1σ $v_0 = 238 \pm 22$ km/s (compared to the top-hat prior in the range 80–380 km/s). This represents already a smaller uncertainty than the present-day constraint that we have taken, $v_0 = 230 \pm 30$ km/s—in case of a positive signal, a combination of direct detection experiments will probe in an effective way the local circular velocity. Repeating the same exercise for the 25 GeV benchmark we find good mass reconstruction but a weaker constraint: $v_0 = 253 \pm$ 39 km/s. Again, we stress that the quoted v_0 uncertainties in this paragraph do not take into account possible systematic deviations from the parametrization in Eq. (12).

VIII. CONCLUSIONS

We have discussed the reconstruction of the key phenomenological parameters of WIMPs, namely, mass and scattering cross section off nuclei, in case of positive detection with one or more direct DM experiments planned for the next decade. We have, in particular, studied the complementarity of ton-scale experiments with Xe, Ar, and Ge targets, adopting experimental configurations that may realistically become available over this time scale.

To quantify the degree of complementarity of different targets we have introduced a figure of merit measuring the inverse of the area enclosed by the 95% marginalized contours in the plane $\log_{10}(m_{\chi}) - \log_{10}(\sigma_{\rm SI}^p)$. There is a high degree of complementarity of different targets: for our benchmark with $m_{\chi} = 50 \text{ GeV}$ and our fiducial set of Galactic model parameters, the relative error on the reconstructed mass goes from 8.1% for an analysis based on a xenon experiment only, to 5.2% for a combined analysis with germanium, to 4.5% adding also argon. Allowing the parameters to vary within the observational uncertainties significantly degrades the reconstruction of the mass, increasing the relative error by up to a factor of \sim 4 for xenon and germanium, especially due to the uncertainty on ρ_0 and v_0 . However, we found that combining data from Ar, Ge, and Xe should allow us to reconstruct a 50 GeV WIMP mass to 11.8% accuracy even under weaker astrophysical constraints than currently available.

Although the mass reconstruction accuracy may appear modest, any improvement of this reconstruction is important, in particular, in view of the possible measurement of the same quantity at the Large Hadron Collider at CERN. The existence of a particle with a mass compatible, within the respective uncertainties, with that deduced from direct detection experiments would provide a convincing proof that the particles produced in accelerators are stable over cosmological time scales. Although this is not sufficient to claim discovery of DM [25], it would certainly be reassuring.

Despite the fact that the strong dependence of direct detection experiments on the Galactic model degrades the reconstruction of DM properties, it does open up the possibility to potentially constrain the local distribution of DM, in case of detection with multiple targets. For example in the case of a low mass 50 GeV WIMP, we have shown that the local circular velocity can be determined from direct detection data alone more accurately than it is currently measured using the local distribution of stars and gas clouds. Additionally, directly detecting DM provides the most realistic way of measuring the local DM velocity distribution. This will in principle provide invaluable information on the structure and formation of the Milky Way halo.

ACKNOWLEDGMENTS

G. B., R. T., and M. P. would like to thank the organizers of the workshop "Dark Matter All Around" for a stimulating meeting. We wish to thank the authors of the paper [27] for providing their preliminary results, as well as Henrique Araujo and Alastair Currie for useful discussions. We also acknowledge support from the SNF Grant No. 20AS21-29329 and the University of Zurich. M. P. is supported by Fundação para a Ciência e Tecnologia (Portuguese Ministry of Science, Technology, and Higher Education) under the program POPH co-financed by the European Social Fund. R. R. dA. would like to thank the support of the Spanish MICINN's Consolider-Ingenio 2010 Programme under the grant MULTIDARK CSD2209-00064.

- [1] Particle Dark Matter: Observations, Models and Searches, edited by G. Bertone (Cambridge University Press, Cambridge, 2010).
- [2] J. D. Lewin and P. F. Smith, Astropart. Phys. 6, 87 (1996).
- [3] L. Bergstrom, Rep. Prog. Phys. 63, 793 (2000).
- [4] C. Munoz, Int. J. Mod. Phys. A 19, 3093 (2004).
- [5] G. Bertone, D. Hooper, and J. Silk, Phys. Rep. 405, 279 (2005).
- [6] D.G. Cerdeno and A.M. Green, in *Particle Dark Matter: Observations, Models and Searches* edited by G. Bertone (Cambridge University Press, Cambridge, 2010).
- [7] R. Bernabei et al., Eur. Phys. J. C 67, 39 (2010).
- [8] C.E. Aalseth *et al.* (CoGeNT Collaboration), arXiv:1002.4703 [Phys. Rev. Lett. (to be published)].
- [9] E. Aprile *et al.* (XENON100 Collaboration), Phys. Rev. Lett. **105**, 131302 (2010).
- [10] C. Savage, G. Gelmini, P. Gondolo, and K. Freese, Phys. Rev. D 83, 055002 (2011).
- [11] F. Bezrukov, F. Kahlhoefer, and M. Lindner, arXiv:1011.3990.
- [12] Z. Ahmed *et al.* (CDMS-II Collaboration), arXiv:1011.2482 [Phys. Rev. Lett. (to be published)].
- [13] V.N. Lebedenko et al., Phys. Rev. D 80, 052010 (2009).
- [14] N. Bernal, A. Goudelis, Y. Mambrini, and C. Munoz, J. Cosmol. Astropart. Phys. 01 (2009) 046.
- [15] A.M. Green, J. Cosmol. Astropart. Phys. 07 (2008) 005.
- [16] L. E. Strigari and R. Trotta, J. Cosmol. Astropart. Phys. 11 (2009) 019.
- [17] F.S. Ling, E. Nezri, E. Athanassoula, and R. Teyssier, J. Cosmol. Astropart. Phys. 02 (2010) 012.
- [18] C. McCabe, Phys. Rev. D 82, 023530 (2010).
- [19] A.M. Green, J. Cosmol. Astropart. Phys. 10 (2010) 034.
- [20] P.J. Fox, J. Liu, and N. Weiner, arXiv:1011.1915.
- [21] P.J. Fox, G.D. Kribs, and T.M.P. Tait, Phys. Rev. D 83, 034007 (2011).
- [22] A. H. G. Peter, Phys. Rev. D 81, 087301 (2010).

- [23] M. Cannoni, J.D. Vergados, and M.E. Gomez, arXiv:1011.6108.
- [24] G. Bertone, D.G. Cerdeno, J.I. Collar, and B.C. Odom, Phys. Rev. Lett. 99, 151301 (2007).
- [25] G. Bertone, D.G. Cerdeno, M. Fornasa, R.R. de Austri, and R. Trotta, Phys. Rev. D 82, 055008 (2010).
- [26] J. R. Ellis, K. A. Olive, and C. Savage, Phys. Rev. D 77, 065026 (2008).
- [27] Y. Akrami, C. Savage, P. Scott, J. Conrad, and J. Edsjo, arXiv:1011.4318.
- [28] Y. Akrami, C. Savage, P. Scott, J. Conrad, and J. Edsjo, arXiv:1011.4297.
- [29] R. R. de Austri, R. Trotta, and L. Roszkowski, J. High Energy Phys. 05 (2006) 002.
- [30] Z. Ahmed *et al.* (The CDMS-II Collaboration), Science **327**, 1619 (2010).
- [31] E. Aprile *et al.* (XENON1T Collaboration), XENON1T at LNGS, Proposal, April (2010) and Technical Design Report, October 2010.
- [32] http://darwin.physik.uzh.ch/.
- [33] http://www.eureca.ox.ac.uk/.
- [34] L. Baudis (DARWIN Consortium), Proc. Sci. IDM2010 (2010) 122.
- [35] http://www.cresst.de/.
- [36] http://edelweiss.in2p3.fr/.
- [37] http://www.fnal.gov/pub/max/index.html.
- [38] D.N. McKinsey, J. Phys. Conf. Ser. 203, 012026 (2010).
- [39] P. Brink, Talk at DM2010, Marina del Rey (2010), http:// www.physics.ucla.edu/hep/dm10/talks/brink.pdf.
- [40] http://www.dusel.org/.
- [41] Hiroyuki Sekiya (XMASS Collaboration), arXiv:1006.1473.
- [42] http://www-sk.icrr.u-tokyo.ac.jp/index-e.html.
- [43] http://deapclean.org/.
- [44] http://www.snolab.ca/.
- [45] Christian Regenfus (private communication).
- [46] R. Trotta, Contemp. Phys. 49, 71 (2008).

- [47] R. Trotta, Mon. Not. R. Astron. Soc. 378, 72 (2007).
- [48] G. Cowan, K. Cranmer, E. Gross, and O. Vitells, Eur. Phys. J. C 71, 1 (2011).
- [49] F. Feroz and M. P. Hobson, Mon. Not. R. Astron. Soc. 384, 449 (2008).
- [50] F. Feroz, M.P. Hobson, and M. Bridges, Mon. Not. R. Astron. Soc. 398, 1601 (2009).
- [51] R. Trotta, F. Feroz, M. Hobson, L. Roszkowski, and R. Ruiz de Austri, J. High Energy Phys. 12 (2008) 024.
- [52] J. Skilling, Proc. Valencia/ISBA 8th World Meeting on Bayesian Statistics, 2006 (unpublished).
- [53] M. Vogelsberger *et al.*, Mon. Not. R. Astron. Soc. **395**, 797 (2009).
- [54] M. Kuhlen, N. Weiner, J. Diemand *et al.*, J. Cosmol. Astropart. Phys. 02 (2010) 030.
- [55] M. Lisanti, L. E. Strigari, J. G. Wacker *et al.*, Phys. Rev. D 83, 023519 (2011).

- [56] M. C. Smith *et al.*, Mon. Not. R. Astron. Soc. **379**, 755 (2007).
- [57] X. X. Xue *et al.* (SDSS Collaboration), Astrophys. J. **684**, 1143 (2008); Y. Sofue, arXiv:0811.0860; M. J. Reid *et al.*, Astrophys. J. **700**, 137 (2009); J. Bovy, D. W. Hogg, and H. W. Rix, Astrophys. J. **704**, 1704 (2009); P. J. McMillan and J. J. Binney, Mon. Not. R. Astron. Soc. **402**, 934 (2010).
- [58] R. Catena and P. Ullio, J. Cosmol. Astropart. Phys. 08 (2010) 004.
- [59] M. Pato, O. Agertz, G. Bertone, B. Moore, and R. Teyssier, Phys. Rev. D 82, 023531 (2010).
- [60] P. Salucci, F. Nesti, G. Gentile, and C. F. Martins, Astron. Astrophys. 523, A83 (2010).
- [61] M. Weber and W. de Boer, Astron. Astrophys. **509**, A25 (2010).