

Ambipolar electrostatic field in dusty plasma

L. Z. Hadid, O. Shebanits, J.-E. Wahlund, M. W. Morooka, A. Nagy, W. M. Farrell, M. K. G. Holmberg, Ronan Modolo, A. M. Persoon, W. L. Tseng, et

al.

► To cite this version:

L. Z. Hadid, O. Shebanits, J.-E. Wahlund, M. W. Morooka, A. Nagy, et al.. Ambipolar electrostatic field in dusty plasma. Journal of Plasma Physics, 2022, 88 (2), pp.555880201. 10.1017/s0022377822000186 . insu-03663734

HAL Id: insu-03663734 https://insu.hal.science/insu-03663734

Submitted on 10 May 2022 $\,$

HAL is a multi-disciplinary open access archive for the deposit and dissemination of scientific research documents, whether they are published or not. The documents may come from teaching and research institutions in France or abroad, or from public or private research centers. L'archive ouverte pluridisciplinaire **HAL**, est destinée au dépôt et à la diffusion de documents scientifiques de niveau recherche, publiés ou non, émanant des établissements d'enseignement et de recherche français ou étrangers, des laboratoires publics ou privés. J. Plasma Phys. (2022), vol. 88, 555880201 © The Author(s), 2022. Published by Cambridge University Press This is an Open Access article, distributed under the terms of the Creative Commons Attribution licence (http:// creativecommons.org/licenses/by/4.0/), which permits unrestricted re-use, distribution and reproduction, provided the original article is properly cited. doi:10.1017/S0022377822000186

Ambipolar electrostatic field in dusty plasma

L.Z. Hadid^{1,†}, O. Shebanits^{2,3}, J.-E. Wahlund³, M.W. Morooka³, A.F. Nagy⁴, W.M. Farrell⁵, M.K.G. Holmberg⁶, R. Modolo⁷, A.M. Persoon⁸, W.L. Tseng⁹ and S.-Y. Ye¹⁰

¹Laboratoire de Physique des Plasmas (LPP), CNRS, Observatoire de Paris, Sorbonne Université, Université Paris Saclay, École Polytechnique, Institut Polytechnique de Paris, 91120 Palaiseau, France

²Blackett Laboratory, Imperial College London, London SW7 2AZ, UK

³Swedish Institute of Space Physics, Box 537, SE-751 21 Uppsala, Sweden

⁴Climate and Space Sciences and Engineering, University of Michigan, Ann Arbor, MI 48109, USA

⁵NASA/Goddard Space Flight Center, Greenbelt, MD 20771, USA

⁶ESTEC/ESA, 2201 AZ Noordwijk, The Netherlands

⁷LATMOS – Laboratoire Atmosphères, Milieux, Observations Spatiales, 78280 Guyancourt, France

⁸Department of Physics and Astronomy, University of Iowa, Iowa City, IA 52242, USA

⁹Department of Earth Sciences, National Taiwan Normal University, Taipei 11677, Taiwan

¹⁰Department of Earth and Space Sciences, Southern University of Science and Technology (SUSTech), Shenzhen 518055, PR China

(Received 27 June 2021; revised 23 February 2022; accepted 23 February 2022)

We study the effect of negatively charged dust on the magnetic-field-aligned polarisation electrostatic field (E_{\parallel}) using Cassini's RPWS/LP in situ measurements during the 'ring-grazing' orbits. We derive a general expression for E_{\parallel} and estimate for the first time in situ $||E_{\parallel}||$ (approximately 10^{-5} V m⁻¹) near the Janus and Epimetheus rings. We further demonstrate that the presence of the negatively charged dust close to the ring plane ($|Z| \leq 0.11 R_s$) amplifies $||E_{\parallel}||$ by at least one order of magnitude and reverses its direction due to the effect of the charged dust gravitational and inertial forces. Such reversal confines the electrons at the magnetic equator within the dusty region, around $0.047 R_s$ above the ring plane. Furthermore, we discuss the role of the collision terms, in particular the ion-dust drag force, in amplifying E_{\parallel} . These results imply that the charged dust, as small as nanometres in size, can have a significant influence on the plasma transport, in particular ambipolar diffusion along the magnetic field lines, and so their presence must be taken into account when studying such dynamical processes.

Key words: dusty plasmas, space plasma physics, astrophysical plasmas

†Email address for correspondence: lina.hadid@lpp.poytechnique.fr

1. Introduction

A dusty plasma is a complex plasma where the electrons are depleted onto the micrometre-sized and nanometre-sized dust grains, charging them negatively leaving the positive ions as dominant lighter charge carriers, in contrast to the electron-ion plasma where the electrons are the most mobile. We note that positively charged grains are also possible with sufficiently strong photo-ionisation. Dusty plasmas are common in laboratory experiments and astrophysical environments; examples range from the semiconductor industry to the Moon's surface, planetary ring systems, cometary tails, interstellar dust clouds and protoplanetary discs (Sagan & Khare 1979; Bliokh, Sinitsin & Yaroshenko 1995; Li & Mann 2012). In addition to gravity, drag and radiation pressure, they are highly affected by both the electric and magnetic fields (Horányi 1996; Shukla, Mendis & Chow 1996). Therefore, the presence of the charged dust can modify various well-known physical processes in normal (non-dusty) plasmas such as turbulence (Tiwari et al. 2015), wave modes propagation (Kotsarenko, Koshevaya & Kotsarenko 1998; Verheest 2001), electric conductivities in ionospheres (Shebanits et al. 2020) and the Enceladus plume (Yaroshenko & Lühr 2016; Simon et al. 2011) and ambipolar diffusion (or ambipolar drift) (Amiranashvili & Yu 2002). Ambipolar diffusion is a unique phenomena for plasmas that forms as a direct consequence of charge imbalance caused by the fast motion of the more mobile particles and the tendency of the plasma to remain neutral on spatial scales larger than a Debye length. For collisionless space plasmas, it plays an essential role in the transport of the charged particles and in regulating the star formation rate (Li & Mann 2012). Despite the increasing scientific interest of dusty plasmas in the last 40 years, the effect of the nanometre-sized charged dust on the ambipolar diffusion process in our solar system has not been studied in situ. In this work we address this topic in Saturn's environment, as it offers a unique opportunity with its dusty rings and the availability of Cassini's in situ data, in particular from the Radio and Plasma Waves Science (RPWS) instrument.

In the rapidly corotating magnetosphere of Saturn (Sittler et al. 2006), the gravitational and centrifugal forces play a major role in the distribution of the charged particles along the magnetic field lines, particularly in the presence of heavy ions such as oxygen ions (such as O_2^+ and O^+). Along the field lines, the effect of the centrifugal force increases outward from Saturn, and confines the ions near the equatorial plane creating a plasma sheet-like structure, whereas the effect of the gravitational force increases inwards and pulls them back into Saturn (Northrop & Hill 1982, 1983). Due to a large mass difference between the electrons and ions, the centrifugal force causes a slight charge separation between them. This creates a polarisation electrostatic field along the magnetic field lines (hereafter, parallel electrostatic field, E_{\parallel}) that acts to preserve quasi-neutrality on a larger scale (Persson 1963). As a consequence, under the effect of E_{\parallel} , the ions and the electrons remain coupled to each other and diffuse together as a single fluid. Since the Voyager era, ambipolar diffusion has been identified as one of the main processes that governs the behaviour of the plasma along the magnetic field lines in the inner magnetosphere of Saturn and various plasma density models were developed to map the distribution of the electrons and ions in the planet's magnetosphere (Wilson & Waite 1989; Richardson & Sittler 1990; Maurice et al. 1997; Richardson & Jurac 2004; Persoon et al. 2009). Using multi-component simulations, Maurice *et al.* (1997) estimated $||E_{\parallel}||$ and investigated its effect on the distribution of the plasma particles along the field lines up to $20 R_s$. They showed that $||E_{\parallel}||$ increases with distance from the planet because of the increase of the centrifugal force, and reaches a maximum value of the order of 10^{-7} V m⁻¹ around 7.5 R_s between latitudes of approximately 4° and 11°. Moreover, they

showed that the light ions (H^+) are redistributed by the electrostatic field and float off the equator, whereas the heavier particles (O^+) are confined at the equator. More complete and detailed characterisation of the spatial distribution of the electrons and ions at Saturn's equatorial regions were possible after the entry of the Cassini-Huygens spacecraft into orbit around Saturn (SOI) in July 2004. Persoon et al. (2009) used a diffusive equilibrium model to describe the distribution of the water group ions, protons, and electrons in the E ring region (between $3.6 R_s$ and $10 R_s$), by determining the equatorial ions densities and investigating the relative importance of the different terms in the force balance equation. Their model showed that for equatorial latitudes $\lesssim 20^{\circ}$ and L-shells $\lesssim 5 R_s$, the distribution of the protons peaks above the ring plane, as a consequence of the significant importance of the ambipolar force. However, the heavier ions were shown to be confined to the ring plane as they are mostly affected by the centrifugal force (in agreement with Maurice et al. 1997). Similar behaviour of the ions were also showed by Sittler et al. (2006, 2008) using the *in situ* Cassini Plasma Spectrometer (CAPS) data. In addition to the E ring, ambipolar diffusion has been identified as one of the key driving processes along the main rings-connecting flux tubes. Using the in situ RPWS data and thanks to Cassini's final proximal orbits, Farrell et al. (2018) demonstrated the presence of strong ambipolar forces that draw out the cold ionospheric plasma along the field lines to replenish the flux tubes connected to the A and B rings. These findings were consistent with the presence of the ring-plasma cavity feature observed during SOI at the footprint of the same field lines close to the main rings (Farrell et al. 2017). Although these different studies have revealed the important role of the ambipolar electrostatic field in the magnetosphere of Saturn, the presence of the charged dust particles, with low charge-to-mass ratio, and their effect on the ambipolar diffusion process remain open questions.

The Cassini particle instruments have confirmed that the E ring consists of neutrals, plasma and predominantly negatively charged nanometre-sized dust grains (Jones et al. 2009; Wahlund et al. 2009; Morooka et al. 2011; Hill et al. 2012) that originate from the southern pole exhaust plumes on Enceladus (Jones et al. 2009). Other diffuse rings of Saturn include the F, Janus and Epimetheus rings. They are populated with dust particles and located at the outer edge of the main rings around $2.5 R_s$ close to the orbits of Janus and Epimetheus moons. The Cassini spacecraft had the special opportunity to investigate this dusty region using both remote sensing and in situ measurements during the 20 near-polar 'ring-grazing' orbits that crossed the ring plane at a distance of approximately 2.5 R_s between 30 November 2016 and 22 April 2017. The Wide Band Receiver of the RPWS instrument and the Cosmic Dust Analyzer (CDA) high-rate detector could provide direct measurements of the micrometre-sized dust densities and distribution (Ye et al. 2018). Furthermore, from the difference of the electron and ion densities measured by the Langmuir Probe (LP), part of the RPWS consortium, the number densities of the micrometre- and sub-micrometre-sized dust could be inferred by Morooka et al. (2018). They showed that Janus and Epimitheus rings are dominated by negatively charged nanometre-sized grains (and/for negative cluster ions) up to approximately $0.1 R_s$ in the vertical direction from the ring plane (Z). A core layer of micrometre-sized dust was also evidenced to be confined in a very narrow region $(|Z| \le 0.02 R_s)$. It is worth noting that in this region, close to Saturn's F ring, the dusty plasma condition is satisfied. This condition is such that $a_d \ll d \ll \lambda_D$, where a_d , d and λ_D are the typical grain radius, the inter-grain distance and the dust Debye length, respectively (Shukla & Mamun 2002). Therefore, the ions, electrons and the nanometre-sized charged dust can be considered as a collective dusty plasma ensemble and play an important role in plasma dynamics in Saturn's rings. In fact, electrostatic coupling of micrometre-sized dust with the plasma is thought to be responsible for the 'spokes' formation by rapid transport or levitation of the charged dust in the visible inner rings (Smith *et al.* 1981; Hill & Mendis 1982; Goertz 1984; Goertz *et al.* 1986; Horányi *et al.* 2004).

In this paper, we study the effect of the negatively charged nanometre-sized grains on the ambipolar diffusion process, by focusing on the RPWS/LP data during the F-ring-grazing orbits that were analysed by Morooka *et al.* (2018). In addition to the RPWS/LP data we also use the magnetic field data from the MAG instrument (Dougherty *et al.* 2002). We divide this work into two parts, theoretical and data analysis. First, in § 2, we derive a general expression of E_{\parallel} in the presence of negatively charged dust. Then, in § 3, we briefly explain the measurement principles of the LP and describe the methodology we use in this study. In § 4, we estimate $||E_{\parallel}||$ based on the LP and MAG data and compare the relative importance of the different terms in the force balance equation. Finally, in §§ 5 and 6, we discuss and conclude the different results.

2. Polarisation electrostatic field and ambipolar diffusion

Assuming a partially ionised plasma corotating with a planetary magnetosphere, the general momentum balance equation for charged particles is given by (Schunk & Nagy 2009)

$$n_{s}m_{s}\left(\frac{\partial \boldsymbol{u}_{s}}{\partial t}+\boldsymbol{u}_{s}\cdot\boldsymbol{\nabla}\boldsymbol{u}_{s}\right)=-\boldsymbol{\nabla}p_{s}+z_{s}n_{s}\boldsymbol{e}_{s}(\boldsymbol{E}+\boldsymbol{u}_{s}\times\boldsymbol{B})+n_{s}m_{s}\boldsymbol{G}$$
$$+\sum_{t}n_{s}m_{s}\boldsymbol{v}_{st}(\boldsymbol{u}_{t}-\boldsymbol{u}_{s})-\mu_{s}\boldsymbol{\nabla}_{\parallel}\boldsymbol{B},$$
(2.1)

where for a fluid of species s, the left-hand side is the sum of the local and convective motion terms, and the right-hand side is the sum of acting forces: the net force imposed by the pressure gradient, the Lorentz force, the gravitational and inertial forces, the drag force and the magnetic mirror force, respectively. We note that the heat flow, stress and all higher-order moments are being neglected. The bulk velocity, pressure, number density, the mass and the charge number of the species s are denoted by u_s , p_s , n_s , m_s and z_s , respectively. Here v_{st} is the momentum transfer collision frequency between a source species s and target species t, and E and B denote the electric and magnetic fields, respectively, and $\mu_s = mv_{s\perp}^2/2B$. The sum of the gravitational, centrifugal and coriolis acceleration is $G = g - \omega_s \times (\omega_s \times r) - 2\omega_s \times u$, where ω_s is the angular velocity of the species s and r the position vector from the rotation axis of the planet. Considering Saturn's magnetosphere, as the motion of the particles along B close to the equatorial plane is almost parallel to the rotation axis of Saturn, one can neglect the coriolis force. Moreover, considering spherical coordinates, for a particle located around Saturn, the gravitational acceleration vector is given by $g = -g\hat{e}_r$ (where $g \approx 3.8 \times$ $10^{16}r^{-2} \,\mathrm{m\,s}^{-2}$) and the centrifugal acceleration vector by $\boldsymbol{\omega}_s \times (\boldsymbol{\omega}_s \times \boldsymbol{r}) = r\omega^2 \cos^2 \theta \hat{\boldsymbol{e}}_r + 10^{16}r^{-2} \,\mathrm{m\,s}^{-2}$ $r\omega^2 \cos\theta \sin\theta \hat{e}_{\theta}$, where θ is the elevation angle and r is the radial distance from the centre of the planet. We assume the ions' and electrons' co-rotation angular velocity to be the same as Saturn's angular velocity ($\omega_s \approx 1.66 \times 10^{-4} \text{ rad s}^{-1}$) and the dust to have an orbital angular velocity.

We consider a three-component collisional dusty plasma consisting of electrons, singly and positively charged ions and negatively charged dust particles $(q_d < 0 \text{ with } q_d = -q_e z_d)$, embedded in a strongly magnetised environment where the **B** field is nearly vertical. For convenience, we also consider a dominant neutral species (n). Moreover, we assume *zero current* (one ensemble of dusty plasma), diffusive equilibrium (subsonic, $u_s \cdot \nabla u_s \rightarrow 0$ and slowly varying flow, $\partial/\partial t \rightarrow 0$), and the motion parallel to the **B** field $(u_s \times B \rightarrow 0)$. Following these assumptions, the momentum balance equation (2.1) for the ions (i), electrons (e) and dust (d) reduces to

$$\begin{array}{ll} (i) & 0 = -\nabla_{\parallel} p_{i} + n_{i} q_{e} E_{\parallel} + n_{i} m_{i} G_{\parallel} - \mu_{i} \nabla_{\parallel} B + n_{i} m_{i} v_{id} (\mathbf{u}_{d} - \mathbf{u}_{i})_{\parallel} + n_{i} m_{i} v_{ie} (\mathbf{u}_{e} - \mathbf{u}_{i})_{\parallel} \\ & + n_{i} m_{i} v_{in} (\mathbf{u}_{n} - \mathbf{u}_{i})_{\parallel}, \\ (e) & 0 = -\nabla_{\parallel} p_{e} - n_{e} q_{e} E_{\parallel} + n_{e} m_{e} G_{\parallel} - \mu_{e} \nabla_{\parallel} B + n_{e} m_{e} v_{ed} (\mathbf{u}_{d} - \mathbf{u}_{e})_{\parallel} + n_{e} m_{e} v_{ei} (\mathbf{u}_{i} - \mathbf{u}_{e})_{\parallel} \\ & + n_{e} m_{e} v_{en} (\mathbf{u}_{n} - \mathbf{u}_{e})_{\parallel}, \\ (d) & 0 = -\nabla_{\parallel} p_{d} - z_{d} n_{d} q_{e} E_{\parallel} + n_{d} m_{d} G_{\parallel} - \mu_{d} \nabla_{\parallel} B + n_{d} m_{d} v_{di} (\mathbf{u}_{i} - \mathbf{u}_{d})_{\parallel} + n_{d} m_{d} v_{de} (\mathbf{u}_{e} - \mathbf{u}_{d})_{\parallel} \\ & + n_{d} m_{d} v_{dn} (\mathbf{u}_{n} - \mathbf{u}_{d})_{\parallel}, \end{array}$$

where E_{\parallel} is the parallel polarisation electrostatic field that develops because of the slight separation between two oppositely charged particles in the presence of charged dust, and v_{id} represents the Coulomb collision frequency, v_{in} the elastic collision frequency and v_{dn} the *hard-sphere* collision frequency. The expressions of the collision frequencies are given in appendix A. We note that in this particular case study, the use of the magnetic mirror force is valid, as both the protons and dust gyroradius (ρ_{iL} and ρ_{dL} , respectively) are much smaller than the length scales of the magnetic field variations ($1/\rho_{iL} \sim 10^{-2} \text{ m}^{-1}$ and $1/\rho_{dL} \sim 10^{-3} \text{ m}^{-1} \gg \nabla_{\parallel} B/B \sim 10^{-10} \text{ m}^{-1}$).

To obtain a general expression of E_{\parallel} , we solve (i) - (e) - (d). Using the charge neutrality condition in the dominance of negatively charged grains $(n_i = n_e + z_d n_d)$ and the fact that $n_s m_s v_{st} = n_t m_t v_{ts}$ (Schunk & Nagy 2009), E_{\parallel} becomes

$$E_{\parallel} = \frac{1}{2q_{e}(n_{e} + z_{d}n_{d})} \left[\nabla_{\parallel}(p_{i} - p_{e} - p_{d}) + (n_{d}m_{d} + n_{e}m_{e} - n_{i}m_{i})G_{\parallel} + 2n_{i}m_{i}v_{id}(u_{i} - u_{d})_{\parallel} + n_{i}m_{i}v_{in}(u_{i} - u_{n})_{\parallel} - n_{d}m_{d}v_{dn}(u_{d} - u_{n})_{\parallel} + (\mu_{i} - \mu_{e} - \mu_{d})\nabla_{\parallel}B + 2n_{e}m_{e}v_{ei}(u_{i} - u_{e})_{\parallel} - n_{e}m_{e}v_{en}(u_{n} - u_{e})_{\parallel} \right].$$
(2.3)

Neglecting the terms that contain m_e ($m_e \ll m_i, m_d$):

$$E_{\parallel} \approx \frac{1}{2q_{e}(n_{e} + z_{d}n_{d})} \left[\nabla_{\parallel} (p_{i} - p_{e} - p_{d}) + (n_{d}m_{d} - n_{i}m_{i})G_{\parallel} + 2n_{i}m_{i}v_{id}(u_{i} - u_{d})_{\parallel} + n_{i}m_{i}v_{in}(u_{i} - u_{n})_{\parallel} - n_{d}m_{d}v_{dn}(u_{d} - u_{n})_{\parallel} + (\mu_{i} - \mu_{e} - \mu_{d})\nabla_{\parallel}B \right].$$
(2.4)

For case studies where the contribution of the neutrals and the magnetic mirror forces are negligible (see the discussion in § 5), one obtains a reduced form of E_{\parallel} :

$$E_{\parallel} \approx \frac{1}{2q_e(n_e + z_d n_d)} \left[\nabla_{\parallel} (p_i - p_e - p_d) + (n_d m_d - n_i m_i) G_{\parallel} + 2n_i m_i \nu_{id} (\boldsymbol{u}_i - \boldsymbol{u}_d)_{\parallel} \right].$$

$$(2.5)$$

Note that in the absence of dust, (2.5) reduces to the classical expression of the polarisation electrostatic field (Schunk & Nagy 2009):

$$E'_{\parallel} = \frac{1}{2q_e n_e} \left[\nabla_{\parallel} (p_i - p_e) - n_i m_i G_{\parallel} \right].$$
(2.6)

3. Measurement principles and methodology

3.1. Ions and electrons parameters

The ions and electrons parameters are inferred from the sweep mode of the Langmuir probe, one of the main components of Cassini's RPWS consortium (Gurnett *et al.* 2004).

L.Z. Hadid and others

The 5 cm spherical probe is mounted on an approximately 1.5 m boom and measures the current of the charged particles in two different modes, the voltage sweep mode and a high-resolution 20 Hz continuous mode (Gurnett *et al.* 2004). During the sweep mode, and for the considered ring-grazing orbits, the probe measures the plasma current across the bias voltage interval of ± 32 V every 48 s. From the current–voltage curve it is possible to derive the electron (n_e) and ion densities (n_i) as well as the electron temperatures (T_e) and the spacecraft potential (U_{sc}) (Fahleson 1967; Wahlund *et al.* 2009; Morooka *et al.* 2011; Holmberg *et al.* 2012; Shebanits *et al.* 2016; Holmberg *et al.* 2017).

3.2. *Dust parameters*

None of the Cassini particles instruments was designed to directly measure sub-micrometre charged grains. The CDA could only detect particles of radii $a \gtrsim 1 \,\mu$ m (Srama *et al.* 2006; Kempf *et al.* 2008), and the RPWS electric antennae were only sensitive to charged grains larger than a few micrometres (Gurnett *et al.* 2004; Ye *et al.* 2014; Ye, Gurnett & Kurth 2016; Ye *et al.* 2018). Nevertheless, due to the absorption of the electrons by all the grains, including the nanoparticles, the existence of the nanometre-sized grains and their total charge densities ($z_d n_d$) can be inferred directly from the LP-derived ion and electron densities as $z_d n_d = n_i - n_e$ as a consequence from the charge neutrality (Wahlund *et al.* 2009; Shafiq *et al.* 2018, 2019). The general expression for the total dust density (n_d) of radius *a* can be obtained from a power law differential size distribution of the dust (Yaroshenko *et al.* 2009):

$$\mathrm{d}n_d = K a^{-\mu} \,\mathrm{d}a,\tag{3.1}$$

where *a* is the size of the grain in the interval $[a_{\min}, a_{\max}]$, μ is the power law index and *K* is a normalisation constant. Then n_d is given by

$$n_{d} = \frac{q_{e}(n_{e} - n_{i})}{4\pi\epsilon_{0}U_{sc}} \left(\frac{2 - \mu}{1 - \mu}\right) \left(\frac{a_{\max}^{1 - \mu} - a_{\min}^{1 - \mu}}{a_{\max}^{2 - \mu} - a_{\min}^{2 - \mu}}\right),$$
(3.2)

where q_e is the elementary charge, ϵ_0 the vacuum permittivity and

$$K = \frac{q_e(n_e - n_i)(2 - \mu)}{4\pi\epsilon_0 U_{sc}(a_{\max}^{2-\mu} - a_{\min}^{2-\mu})}.$$
(3.3)

Assuming a spherical shape for the dust particles, and considering that water ice grains are dominant in Saturn's rings (mass density of the water ice, $\rho = 920 \text{ kg m}^{-3}$), the mass density of the dust particles of radius ranging from a_{\min} to a_{\max} , can be estimated as

$$n_d m_d = \int_{a_{\min}}^{a_{\max}} \frac{4}{3} \pi \rho K a^{3-\mu} \, \mathrm{d}a = \frac{\rho q_e(n_e - n_i)}{3\epsilon_0 U_{sc}} \left(\frac{2-\mu}{4-\mu}\right) \left(\frac{a_{\max}^{4-\mu} - a_{\min}^{4-\mu}}{a_{\max}^{2-\mu} - a_{\min}^{2-\mu}}\right). \tag{3.4}$$

3.3. Method

Using the ions, electrons and dust parameters inferred from the RPWS/LP measurements (Morooka *et al.* 2018), and assuming a negligible contribution of the neutrals and the magnetic mirror forces (see the discussion in § 5), we quantify the polarisationelectrostatic field in the presence (E_{\parallel}) and absence (E'_{\parallel}) of dust from (2.5) and (2.6), respectively,

and investigate the contribution of the different forces: the pressure gradient $(E_{\parallel p})$, gravitational $(E_{\parallel g})$ and the centrifugal $(E_{\parallel cf})$ force. As measurements of the ion and dust velocities were not available during the F-ring-grazing orbits, we first neglect the ion–dust drag force $(E_{\parallel \Delta u_{id}} = n_i m_i v_{id} (u_i - u_d)_{\parallel}/2q_e n_i)$ and then discuss its contribution in § 5. We note that the parallel component of the electrostatic field is obtained by projecting the different terms on the magnetic field data measured by the MAG instrument. For convenience, we rewrite E_{\parallel} as

$$E_{\parallel \text{tot}} = E_{\parallel p} + E_{\parallel g} + E_{\parallel \text{cf}}, \qquad (3.5)$$

where

$$E_{\parallel p} = \frac{1}{2q_e n_i} \left[\nabla_{\parallel} (p_i - p_e - p_d) \right],$$

$$E_{\parallel g} = \frac{1}{2q_e n_i} \left[(n_d m_d - n_i m_i) \mathbf{g}_{\parallel} \right],$$

$$E_{\parallel cf} = \frac{1}{2q_e n_i} \left[(n_i m_i - n_d m_d) (\boldsymbol{\omega} \times (\boldsymbol{\omega} \times \mathbf{r})_{\parallel}) \right].$$
(3.6)

Similarly, E'_{\parallel} is written as

$$E'_{\parallel tot} = E'_{\parallel p} + E'_{\parallel g} + E'_{\parallel cf}, \qquad (3.7)$$

where

$$E'_{\parallel p} = \frac{1}{2q_e n_e} \left[\nabla_{\parallel} (p_i - p_e) \right],$$

$$E'_{\parallel g} = \frac{-1}{2q_e n_e} (n_i m_i \mathbf{g}_{\parallel}),$$

$$E'_{\parallel cf} = \frac{1}{2q_e n_e} \left[n_i m_i (\boldsymbol{\omega} \times (\boldsymbol{\omega} \times \mathbf{r})_{\parallel}) \right].$$
(3.8)

We use the plasma parameters inferred directly from the LP: n_e , n_i , n_d and T_e and consider the presence of the dominant ions (O₂⁺ and H₂⁺) near the F ring (Tseng, Johnson & Elrod 2013). For the ion temperature (T_i), we assume the temperature of the water group ions inside the dusty region ($-0.12 R_s < Z < 0.11 R_s$) and the proton temperature outside, using $T_{W^+} = 0.22 * (L/4)^{2.5}$ and $T_{H^+} = 3.5 * (L/4)^2$, respectively, from (Sittler *et al.* 2006). The average ion mass of the dominant ion species ions is calculated as

$$m_i = \frac{32n_{O_2^+} + 2n_{H_2^+}}{n_{O_2^+} + n_{H_2^+}},$$
(3.9)

using the modelled ion densities by Tseng *et al.* (2013). On average, we have $m_i \sim 29$ amu, $T_{H^+} \sim 0.07$ eV and $T_{W^+} \sim 1.4$ eV. There was no measurements of the dust temperature (T_d) in the F ring region. However, because the F ring and the Cassini Division (CD) have similar optical depth values ($\tau \sim 0.1$), we assume that $T_d \sim T_F \sim T_{CD} \sim 88$ K as observed by the Composite Infrared Spectrometer (CIRS) during the ring-grazing orbits of Cassini (Tiscareno *et al.* 2019).

4. Data analysis: Cassini's F-ring-grazing orbits

4.1. RPWS/LP data

Using the data collected by the RPWS/LP instrument (§ 3) during Cassini's F-ring-grazing orbits, we focus the analysis on the near-equatorial plane ($|Z| \leq 0.4 \text{ R}_s$, latitude $< 10^\circ$)

L.Z. Hadid and others

and select the cases for which the inferred ion and electron density profiles were smooth (absence of large fluctuations) and were converging to similar values (as expected from quasi-neutrality for $|Z| \gtrsim 0.1 R_s$). This constraint leads to five orbits: revs 253, 254, 266, 267 and 268.

In figure 1, we show the plasma data for rev 254 that has been discussed in detail in Morooka *et al.* (2018). In figure 1(a), the green and blue curves represent the ion (n_i) and electron (n_e) LP-derived charge densities, respectively, plotted versus the vertical distance (Z) from the ring plane. Briefly summarising the observations from (Morooka *et al.* 2018), one can see that, away from the equator $(|Z| \ge 0.1 R_s)$, the electron and ion number densities are very comparable and increase gradually for decreasing Z. A clear difference between n_i and n_e , with $n_e < n_i$, can be noted close to Saturn's equatorial plane between around $-0.12 R_s < Z < 0.11 R_s$ (grey shaded area), where n_i increases sharply to approximately $200 \,\mathrm{cm}^{-3}$ whereas n_e remains lower at approximately $50 \,\mathrm{cm}^{-3}$. The authors have shown that this deficiency in the electron number density was caused by the dominance of the negatively charged nanometre-sized grains in this region ($|Z| \lesssim 0.1 R_s$) with a total charged dust density (n_d) of approximately 100 cm⁻³. The dust number density inferred from the LP measurements is represented by the solid red curve. Using the same parameters as in Morooka et al. (2018), n_d is computed from (3.2) for a dust particle of radius a varying from $a_{\min} = 1 \text{ nm}$ to $a_{\max} = 100 \text{ nm}$ and a power law distribution index $\mu = 5$ (see Morooka *et al.* (2018) for more details). The data in dashed lines are calculated assuming an exponential decay of the dust densities, $n_d = n_{d0} \exp(-Z/H)^2$, where n_{d0} represents the charged dust number density for Z = 0 and H = 0.054 R_s is the estimated scale height of the nanometre-sized grains (Morooka et al. 2018). In the absence of dust ($|Z| \gtrsim 0.1 R_s$), the plasma is quasi-neutral and the measured difference between n_e and n_i is due to the low signal-to-noise ratio of the LP in this region, where the plasma density ($\sim 10 \,\mathrm{cm}^{-3}$) approaches the measurement limits of the LP (Morooka *et al.* 2018). Therefore, to avoid numerical errors from the noise in the derivation of E_{\parallel} , we strictly enforce the quasi-neutrality, approximating the ion densities to be equal to the electron densities for $|Z| \ge 0.1 R_s$. These approximated ion densities $(n_{i,approx})$ are represented by the dashed yellow line. The modelled dominant molecular hydrogen and oxygen ion and neutral densities (Tseng *et al.* 2013) are given in figure 1(b) for reference. As expected, the neutral densities dominate close to the ring plane. In particular, $n_{\rm H_2}$ reaches a maximum value of approximately 10³ cm⁻³, about one order of magnitude larger than the oxygen ion (n_{O^+}) densities. The electron temperature $(T_e, \text{ figure } 1(c))$ increases from approximately 0.5 eV to approximately 2 eV away from the equatorial plane, due to convection. The local increase at the equator is attributed to the presence of the negatively charged dust that induces electron heating in their potential well (Farrell et al. 2017; Morooka et al. 2018).

4.2. Ambipolar electrostatic field estimation

We start by calculating the parallel electrostatic field terms in the presence $(E_{\parallel tot})$ and absence $(E'_{\parallel tot})$ of negatively charged dust for rev 254, as expressed in (3.5)–(3.7). In figure 2(*a*) and 2(*b*), we show the relative importance of the parallel electrostatic field terms versus Z. In the no dust case (figure 2*a*), close to the ring plane in the grey shaded area, the pressure gradient term $(E'_{\parallel p})$, in green) dominates over the gravitational and centrifugal terms $(E'_{\parallel g})$, in blue and $E'_{\parallel cf}$, in orange), whereas at higher latitudes, the centrifugal force $E'_{\parallel cf}$ takes over the other terms, as expected. On the other hand, in the dust case (figure 2*b*), the contribution of the gravitational $(E_{\parallel g})$, in blue), and the centrifugal terms $(E_{\parallel cf})$, in orange) are larger than the pressure gradient term $(E_{\parallel p})$, in green) at any distance from the equator. It is worth noting that in this narrow equatorial region, the

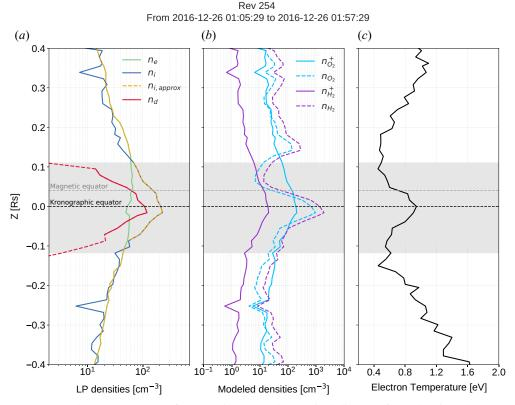


FIGURE 1. Plasma parameters for rev 254 versus the vertical distance from the ring plane (Z). (a) The LP-derived number density of the electrons (n_e) is shown in blue and the ions (n_i) in green. In order to enforce quasi-neutrality outside the dusty region, we set $n_i = n_e$ for $|Z| \gtrsim 0.1 R_s$ shown in yellow dashed line as the approximated ion density $(n_{i, \text{ approx}})$. The total dust densities $(n_d, \text{ solid red line})$ is computed from (3.2) for a nanometre-sized particle of size a varying from $a_{\min} = 1 \text{ nm}$ to $a_{\max} = 100 \text{ nm}$ and a power law index $\mu = 5$. For $|Z| > 0.1 R_s$ (dashed red line), n_d is calculated assuming an exponential decay with a scale height value $H = 0.054 R_s$. (b) The modelled ions (O_2^+, H_2^+) and neutral (O_2, H_2) densities adapted from Tseng *et al.* (2013). (c) The electron temperature inferred from the LP. The grey area highlights the region where the negatively charged dust dominate $(-0.12 R_s < Z < 0.11 R_s)$. The grey and black dashed lines represent respectively the magnetic and kronographic equators.

centrifugal force still dominates over the pressure gradient and gravitational forces, in agreement with the diffusive model of Persoon *et al.* (2009) for the heavy plasma species. More importantly, one can see that the pressure gradient force in the absence (figure 2a) and presence (figure 2b) of dust have similar magnitudes but opposite directions. This highlights the importance of taking into account the dust particles in the estimation of the parallel electrostatic field as discussed more in details in § 5.

In figure 2(c), we show the estimation of the total parallel electrostatic field. In the absence of dust, $E'_{\parallel tot} \sim 10^{-7} \,\mathrm{V \,m^{-1}}$ (consistent with previous modelling results of Maurice *et al.* 1997) and is positive in the northern and negative in the southern hemisphere (black curve), or in vector terms, it is directed towards the kronographic equator, acting to remove the electrons from it. However, in the presence of dust, $E_{\parallel tot}$ (red curve) is amplified by two orders of magnitude (approximately $10^{-5} \,\mathrm{V \,m^{-1}}$, in the southern hemisphere) and exhibits an asymmetry around the magnetic equator, with larger

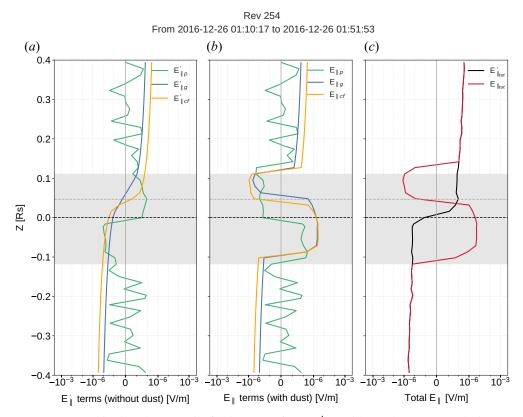


FIGURE 2. Ambipolar electrostatic field terms of (a) $E'_{\parallel tot}$ without dust (3.7) and (b) $E_{\parallel tot}$ with dust (3.5) plotted versus the distance from the ring plane Z, and (c) the corresponding total fields. The grey shaded area highlights the region where the negatively charged dust dominates ($-0.12 R_s < Z < 0.11 R_s$). The grey and black dashed lines represent the magnetic and kronographic equators, respectively.

values southward. This asymmetry with respect to the magnetic equator is consistent with the northward offset of Saturn's magnetic field around 0.047 R_s (Dougherty *et al.* 2018) further enhanced by the ring-plane bound ions and dust grains. Furthermore, a clear change in the direction of $E_{\parallel tot}$ can be noted inside the dusty region with respect to the magnetic equator: it is parallel (positive) for $-0.12 R_s < Z < 0.047 R_s$ and anti-parallel (negative) for $0.047 R_s < Z < 0.11 R_s$. Outside the dusty region $E_{\parallel tot}$ converges to the same amplitude and sign of the no-dust case. In vector terms, in the dusty region ($|Z| \leq 0.11 R_s$), $E_{\parallel tot}$ is directed away from the magnetic equator, acting to confine the electrons on it. That is reversed compared with the case of neglecting the presence of dust ($E'_{\parallel tot}$).

4.3. Ambipolar electrostatic potential estimation

Another way to illustrate the effect of $E_{\parallel tot}$ on confining the electrons to the magnetic equator, is to plot the electrostatic potential with respect to the ring plane, $\Phi = -\int_{z_0}^z E_{\parallel tot} dz$ with dust (figure 3*a*) and without dust (figure 3*b*). In the dust-free environment, Φ would be characterised by a local peak close to the kronographic equator. The electrons are therefore in an unstable equilibrium and will be accelerated towards

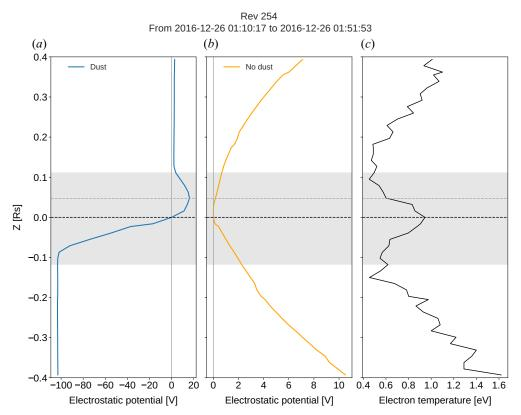


FIGURE 3. Electrostatic potential versus Z (*a*) including and (*b*) excluding dust. (*c*) Electron temperature inferred from the LP (same as in figure 1). The grey area highlights the region where the negatively charged dust dominate $(-0.12 R_s < Z < 0.11 R_s)$. The horizontal grey and black dashed lines represent the magnetic and kronographic equators, respectively.

higher latitudes. However, in the presence of negatively charged dust, Φ is characterised by a potential well centred on the magnetic equator with asymmetrical barrier, with much higher values southward ($\Delta V \approx 110 \text{ V}$) than northward ($\Delta V \approx 10 \text{ V}$). To put this into perspective, the electron temperature in the same region (figure 3b) is of the order of 1 eV, implying that the electrons cannot escape the potential well towards higher latitudes. This result puts constraints on the plasma influx from the F ring into the ionosphere, known as 'ring rain' (Northrop & Connerney 1987; O'Donoghue *et al.* 2019) for particles with energy $\leq 10 \text{ eV}$ (or $\leq 110 \text{ eV}$ south of the magnetic equator).

4.4. Statistical results

In figure 4, we show the total dust density (figure 4*a*), $E_{\parallel tot}$ in the presence (coloured) and absence (black) of dust (figure 4*b*), and the corresponding electrostatic potential in the presence (coloured) and absence (black) of dust (figure 4*c*), for all the analysed orbits revs 253, 254, 266, 267 and 268. The dark grey area ($-0.12 R_s \leq Z \leq 0.11 R_s$) highlights the region within which $E_{\parallel tot}$ is amplified for the lowest charged dust distribution (rev 254). The outermost light grey areas ($0.11 R_s \leq Z \leq 0.2 R_s$ and $-0.13 R_s \leq Z \leq -0.12 R_s$) indicate the extended regions where $E_{\parallel tot}$ is amplified due to the variation of the dust density distribution. This highlights the direct effect of the charged dust densities on E_{\parallel} : the larger the distribution of n_d , the more extended the effect of E_{\parallel} (e.g. rev 267). As one

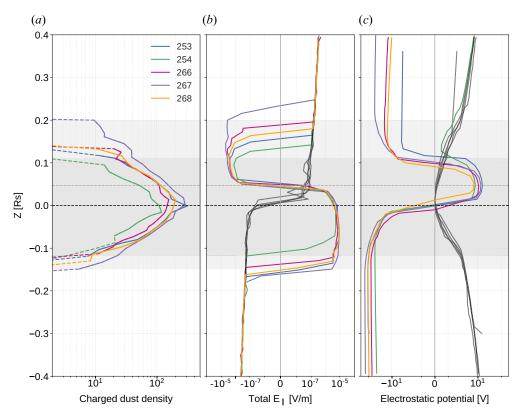


FIGURE 4. (a) Total dust density, (b) total $E_{\parallel tot}$ in the presence (coloured) and absence (black) of dust and (c) the corresponding electrostatic potential in the presence (coloured) and absence (black) of dust, for all the analysed orbits revs 253, 254, 266, 267 and 268. The dark grey area $(-0.12 R_s \leq Z \leq 0.11 R_s)$ highlights the region within which $E_{\parallel tot}$ is amplified for the lowest charged dust distribution (rev 254). The outermost light grey areas $(0.11 R_s \leq Z \leq 0.2 R_s)$ and $-0.13 R_s \leq Z \leq -0.12 R_s)$ indicate the extended regions where $E_{\parallel tot}$ is amplified due to the variation of the dust density distribution. The horizontal grey and black dashed lines represent respectively the magnetic and kronographic equators.

can see, the magnitude and direction of $E_{\parallel tot}$ and the electrostatic potential are consistent for all the analysed orbits: revs 253, 254, 266, 267 and 268.

These results indicate the important role of the negatively charged dust grains (where present) in the motion and distribution of the plasma along the magnetic field lines. Because the ambipolar electric field is set up by the dominant light species, there is an important distinction between the dust-free and dusty plasmas. If there is no dust, E'_{\parallel} is set up by the electrons and can be derived from the electron momentum equation (2.6). In the dusty case, the electrons are depleted by the dust grains and E_{\parallel} is instead set up by the positive ions and can be then derived directly from the ion momentum equation (2.5, discussed in more detail in § 5). As a consequence, one would expect the electrons to be pushed towards the magnetic equator, in the direction of E_{\parallel} . We note that no dust levitation effects were observed near the F ring. A likely reason is that the measured ambipolar electrostatic field is not strong enough to pull the charged dust off the ring plane. Nevertheless, on average the charged dust are observed between $-0.13 R_s \leq Z \leq 0.2 R_s$,

slightly shifted towards the northern hemisphere. However, to confirm this offset as the effect of the ambipolar electrostatic field, the current dataset is not sufficient.

This overall picture is in agreement with the LP measurements presented by Morooka *et al.* (2018) (see figure 2 in their work) who showed that the ions are concentrated on the equatorial plane (below the magnetic equator), whereas the electrons are more dominant above the ring plane than below it. However, the reason for the electron density asymmetry with respect to the kronographic equator was not clear until now.

4.5. Indications of electron confinement towards the northern hemisphere

The confinement of the electrons and ions towards the magnetic and kronographic equators, respectively, is readily illustrated by the density profiles. The ion density profiles of included orbits are shown in figure 5 together with their respective inverted (mirrored) profiles with respect to the kronographic (figure 5a and 5c) and magnetic (figure 5b and 5d) equators. The electron density profiles are shown in the same fashion in figure 5(e)-5(h). It is clear that the peaks of the ion densities are centred on the kronographic equator and tend to be symmetric around it. Another way to show this, is to calculate the difference between the measured and mirrored profiles, and its averaged standard deviation (figure 5c and 5d), which are significantly smaller for the inversionaround the kronographic equator (figure 5c). The results from the electron measurements are not as convincing as the ion measurements, because no clear peak in the density can be detected. Nevertheless, the alignment of the profiles in figure 5(f) and the difference in the average standard deviation indicates that the electrons are confined above the ring plane at the magnetic equator.

5. Discussion

Before summarising the main finding of the present work, we discuss some important points related to the estimation of E_{\parallel} near the F ring of Saturn. First, we give an estimate of the ion-dust drag force by comparing E_{\parallel} from the individual momentum equations and highlight the importance of taking into account the presence of the charged dust. Then we address some assumptions we made in order to use the reduced form of E_{\parallel} from (2.5).

5.1. Estimation of the ion-dust drag force

As mentioned in § 4.4, in the presence of negatively charged dust, E_{\parallel} is set up by the motion of the ions, the lighter species which are oppositely charged to the charged grains. As a consequence, E_{\parallel} may be directly estimated using the momentum equation of the ions, given by

$$E_{\parallel}^{(i)} \approx \frac{1}{q_e n_i} (\nabla_{\parallel} p_i - n_i m_i G_{\parallel} - n_i m_i \nu_{id} (\boldsymbol{u}_d - \boldsymbol{u}_i)_{\parallel})$$
(5.1)

and should be consistent with $E_{\parallel tot}$ which is derived from the combination of the force balance equations (2.5). In figure 6, we compare $E_{\parallel}^{(i)}$ (orange) and $E_{\parallel tot}$ (magenta) excluding the ion-dust drag term ($E_{\Delta u_{id}} = n_i m_i v_{id} (u_d - u_i)_{\parallel} / q_e n_i$). As one can see, in the dusty region highlighted in grey, $E_{\parallel}^{(i)}$ is underestimated by about two orders of magnitude. This is expected as we have neglected the dust dependance from the collisional term in expression of $E_{\parallel}^{(i)}$. Therefore, the difference between $E_{\parallel tot}$ and $E_{\parallel}^{(i)}$ must be corrected by the ion-dust drag term that was not taken into account. Hence, in order for $E_{\parallel}^{(i)}$ to be of similar magnitude to $E_{\parallel tot}$, $E_{\Delta u_{id}}$ needs to be at least of the order of $5 \times 10^{-6} \text{ V m}^{-1}$. Moreover, we have added for comparison (in green) $E_{\parallel}^{(d)}$ obtained using the momentum equation of the dust (also neglecting the collision terms). The dominance of $E_{\parallel}^{(d)}$ over the

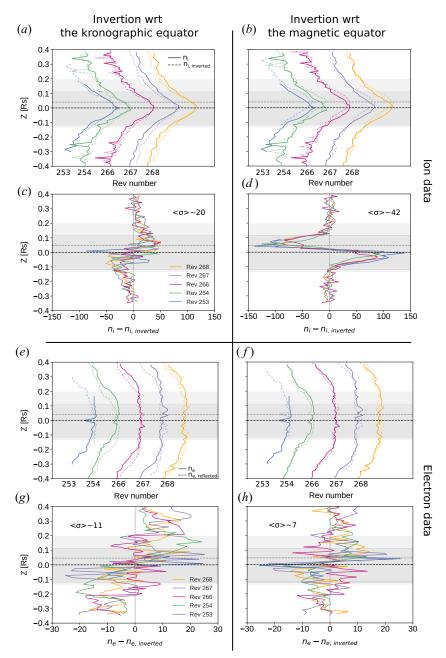


FIGURE 5. (*a*), (*b*) Ion density profiles (n_i , solid lines) for all the analysed orbits compared with their mirror image ($n_{i, \text{ inverted}}$, coloured dashed lines) with respect to the (*a*) kronographic equator and the (*b*) magnetic equator. (*c*), (*d*) Differences between the density profiles ($n_i-n_{i, \text{ inverted}}$) for (*c*) the equatorial plane symmetry and (*d*) the magnetic equator symmetry. (*e*)–(*h*) Same as (*a*)–(*d*), respectively, but for the electrons. The averaged standard deviation is given by $\langle \sigma \rangle$. The grey area highlights the dusty region defined as in figure 4. The grey and black dashed lines represent the magnetic and kronographic equators, respectively.

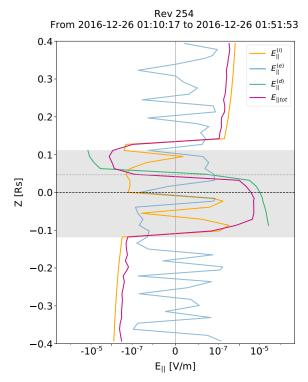


FIGURE 6. Ambipolar electrostatic field computed using separately the momentum equation of the ions $(E_{\parallel}^{(i)})$, the electrons $(E_{\parallel}^{(e)})$ and from the general expression in (2.5) $(E_{\parallel tot})$. Similarly to the other figures, the grey area highlights the averaged dusty region that varied in $-0.12 \text{ R}_s < Z < 0.11 \text{ R}_s$. The grey and black dashed lines represent the magnetic and kronographic equators, respectively.

other terms shows the important role of the dust in amplifying the electrostatic field. In order for $E_{\parallel}^{(d)} \approx E_{\parallel \text{tot}}$ implies that $E_{\Delta u_{id}}$ should be approximately 10^{-5} V m^{-1} . The light blue curve represents $E_{\parallel}^{(e)} \approx (-\nabla_{\parallel} p_e)/q_e n_e$ estimated using the momentum equation of the electrons. As one can note, the magnitude of $E_{\parallel}^{(e)}$ is about a factor of 10^2 less with the opposite sign. In the non-dusty scenario, one can estimate E_{\parallel} using only the electron momentum equation; however, this is no longer valid in the presence of dust, as it leads to underestimation and the wrong direction of the ambipolar electrostatic field being obtained.

5.2. Validity of the assumptions

Two major assumptions were made to use the reduced form of $E_{\parallel tot}$ from (2.5). In the first, we neglect the presence of the magnetic mirror forces. This is justified by the near-equatorial latitudes (< 10°) at which we are focusing our analysis. As has been shown by Persoon *et al.* (2009), the role of the magnetic mirror force in Saturn's inner magnetosphere is negligible in the diffusive transport at low L-shell values (≤ 5.6) and latitudes ($\leq 20^{\circ}$).

Regarding the second assumption, we assume the sub-dominance of the neutral terms and more specifically the dust-neutral and ion-neutral drag forces in (2.4). As the measurements of neutral, dust and ion velocities along the field lines were not available

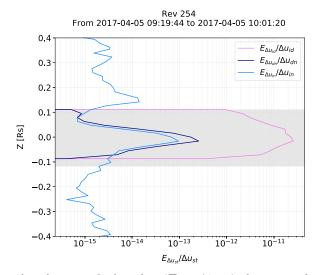


FIGURE 7. Comparison between the ion–dust $(E_{\Delta u_{id}}/\Delta u_{id})$, dust–neutral $(E_{\Delta u_{dn}}/\Delta u_{dn})$ and ion–neutral $(E_{\Delta u_{in}}/\Delta u_{in})$ collision terms.

during the F ring orbits, estimations of the relative velocities, $(u_i - u_d)_{\parallel}$, $(u_i - u_n)_{\parallel}$ and $(u_d - u_n)_{\parallel}$ are not possible and neither are direct comparisons of the momentum transfer terms $(E_{\Delta u_{st}} = n_s m_s v_{st} (u_s - u_t)_{\parallel}/2q_e n_i)$. Nevertheless, using the modelled ions (H_2^+, O_2^+) and neutral (H_2, O_2) densities by Tseng *et al.* (2013) (figure 1*b*), we could estimate the collision terms $E_{\Delta u_{st}}/\Delta u_{st}$ from (2.4) and evaluate the relative values of Δu_{st} . The ion–dust, ion–neutral and dust–neutral collision terms are shown in figure 7 and their expressions are respectively given by

$$\frac{E_{\Delta u_{id}}}{\Delta u_{id}} = \frac{m_i v_{id}}{q_e}, \quad \frac{E_{\Delta u_{in}}}{\Delta u_{in}} = \frac{m_i v_{in}}{2q_e} \quad \text{and} \quad \frac{E_{\Delta u_{dn}}}{\Delta u_{dn}} = \frac{n_d m_d v_{dn}}{2q_e n_i}. \tag{5.2a-c}$$

As one can see from figure 7, $E_{\Delta u_{id}}/\Delta u_{id}$ is at about two orders of magnitude larger than $E_{\Delta u_{in}}/\Delta u_{in}$ and $E_{\Delta u_{dn}}/\Delta u_{dn}$. In other words, along the magnetic field lines, supposing that the neutrals are stationary ($u_n = 0$), matching the dust-neutral and ion-neutral collision terms (light blue and dark blue curves, respectively) to the ion-dust term (pink curve) requires $u_i - u_d \sim 10^{-2} \times u_i$ at the same time as $u_i - u_d \sim 10^{-2} \times u_d$, which is not possible as $u_d \ll u_i$. Therefore we can safely neglect the contribution of the neutral terms. Furthermore, as $E_{\Delta u_{id}}$ should be at least 10^{-5} V m⁻¹ (as discussed in the previous subsection), this puts an upper limit on Δu_{id} , where $u_i - u_d \sim 10^6$ m s⁻¹ = 10^3 km s⁻¹ along the field lines.

6. Summary and conclusions

In summary, in this paper, we have studied the effect of the negatively charged dust on the ambipolar electrostatic field. Starting from the force balance equation and assuming diffusive equilibrium, we have derived a general expression of the magnetic field aligned ambipolar electrostatic field in the presence of negatively charged dust ($E_{\parallel tot}$). Similarly to the dust-free plasma, the general form of $E_{\parallel tot}$ has been expressed as a function of the pressure gradient, gravitational, centrifugal, mirror and ion-neutral drag forces. In addition to these 'classical' terms, we have shown that $E_{\parallel tot}$ also depends on the ion-dust and dust-neutral drag forces.

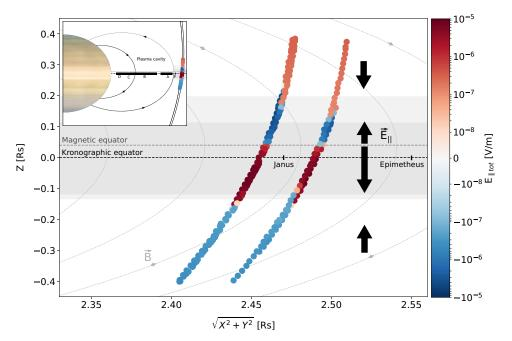


FIGURE 8. Estimation of the ambipolar electrostatic field in the presence of dust (colour coded) for orbits revs 253, 254, 266, 267 and 268 as Cassini crossed the equatorial plane close to Janus and Epimetheus rings. The coordinates are defined as *X* in the solar equatorial plane positive towards the Sun, *Z* northward along the spin axis of the planet and *Y* completing the right-handed orthogonal set. The black arrows represent the directions of $E_{\parallel tot}$ inside and outside the dusty region highlighted in grey. The inserted figure gives an overview of geometry of the highly inclined 'ring-grazing' orbits crossing the equatorial plane close to the F ring. The magnetic field lines were computed using the internal magnetic field model of Burton, Dougherty & Russell (2010).

Using the RPWS/LP data collected near the F ring during Cassini's 'ring-grazing' (Morooka *et al.* 2018), we have estimated for the first time *in situ* $||E_{\parallel}||$ (approximately 10^{-5} V m^{-1}). We have shown that the nanometre-sized charged grains play an essential role in the diffusive transport of the plasma and must be taken into account: their presence amplifies the ambipolar electrostatic field by about two orders of magnitudes due to their gravitational and inertial forces. Another important result is that in the dusty region, $E_{\parallel \text{tot}}$ is asymmetric with respect to the magnetic equator (southern > northern) and reverses its direction, completely changing the dynamics in this region. Furthermore, we have discussed the role of the collision terms, in particular the ion–dust drag force, in amplifying E_{\parallel} and give some constraints on $u_i - u_d$ along the field lines. In figure 8, we summarise all these results as Cassini went through the equatorial plane close to Janus and Epimetheus faint rings, outside the main rings (see the inset).

Acknowledgements

Editor F. Califano thanks the referees for their advice in evaluating this article.

Declaration of interests

The authors report no conflict of interest.

Data availability statement

The Cassini RPWS/LP data are available at the University of Iowa, the Swedish Institute of Space Physics and the NASA Planetary Data System (https://pds.jpl.nasa.gov). The magnetic field data from the MAG instrument are also available on the NASA Planetary Data System archive.

Appendix A

The ion-dust collision term is given by

$$\frac{\boldsymbol{E}_{\Delta \boldsymbol{u}_{id}}}{\Delta \boldsymbol{u}_{id}} = \frac{2n_i m_i v_{id}}{2q_e n_i} = \int_{a_{\min}}^{a_{\max}} \frac{m_i v_{id}}{q_e} \, \mathrm{d}a,\tag{A1}$$

where n_i is the total ion density measured by the LP,

$$m_i = \frac{32n_{\rm O_2^+} + 2n_{\rm H_2^+}}{n_{\rm O_2^+} + n_{\rm H_2^+}} \tag{A2}$$

is the averaged ion mass, and v_{id} represents the Coulomb collision frequencies integrated over all the radii of the negatively charged dust that vary from $a_{\min} = 10^{-9}$ m to $a_{\max} = 10^{-7}$ m (expression 4.142 from Schunk & Nagy 2009):

$$\nu_{id} = 1.27 z_d^2 z_i^2 \frac{M_{id} n_d}{m_d T_{id}^{1.5}},\tag{A3}$$

where

$$M_{id} = \frac{m_i m_d}{m_i + m_d} \quad \text{and} \quad T_{id} = \frac{m_i T_d + m_d T_i}{m_i + m_d}$$
(A 4*a*,*b*)

are the reduced mass in atomic mass units and reduced temperature in kelvins, respectively. Here $n_d = 10^{-6} K a^{-\mu}$ in cm⁻³ (3.1) and $m_d = \frac{4}{3} \pi \rho a^3$, where $\rho = 920$ kg m⁻³, K (given by (3.3)) and a are in SI units.

The ion-neutral collision term is given by

$$\frac{E_{\Delta u_{in}}}{\Delta u_{in}} = \frac{n_i m_i v_{in}}{2q_e n_i} = \frac{m_i (v_{iO_2} + v_{iH_2})}{2q_e},$$
(A5)

where v_{iO_2} and v_{iH_2} represent the elastic collision frequencies between the ions and neutrals:

$$\nu_{in} = 2.5879 \times 10^{-9} \frac{n_n}{m_i} \sqrt{\gamma_n M_{in}},\tag{A6}$$

where the subscript *n* denotes the different neutral species (O₂, *H*₂), *n_n* the corresponding neutral densities, *M_{in}* the reduced mass of the colliding particles and $\gamma_{H_2} = 0.82 \times 10^{-24} \text{ cm}^3$ and $\gamma_{O_2} = 1.6 \times 10^{-24} \text{ cm}^3$ are the H₂ and O₂ polarisabilities (table 4.1 from Schunk & Nagy 2009), all expressed in cgs units.

The dust-neutral collision term is given by

$$\frac{E_{\Delta \boldsymbol{u}_{dn}}}{\Delta \boldsymbol{u}_{dn}} = \frac{n_d m_d \nu_{dn}}{2q_e n_i} = \int_{a_{\min}}^{a_{\max}} \frac{n_d m_d (\nu_{dO_2} + \nu_{dH_2})}{2q_e n_i} \, \mathrm{d}a,\tag{A7}$$

where v_{dO_2} and v_{dH_2} represent *hard-sphere* collision frequencies of the colliding particles. For them, we use expression 4.156 of Schunk & Nagy (2009):

$$\nu_{dn} = \frac{8}{3\sqrt{\pi}} \frac{n_n m_n}{m_d + m_n} \left(\frac{2kT_{dn}}{M_{dn}}\right)^{0.5} (\pi a^2), \tag{A8}$$

where k_B is the Boltzmann constant, and M_{dn} and T_{dn} are the reduced mass and temperature, respectively, all expressed in SI units.

REFERENCES

- AMIRANASHVILI, S. & YU, M.Y. 2002 Ambipolar diffusion in a dusty plasma. *Phys. Plasmas* 9 (11), 4825–4828.
- BLIOKH, P., SINITSIN, V. & YAROSHENKO, V. 1995 Dusty and Self-Gravitational Plasmas in Space. Springer.
- BURTON, M.E., DOUGHERTY, M.K. & RUSSELL, C.T. 2010 Saturn's internal planetary magnetic field. Geophys. Res. Lett. 37 (24), L24105.
- DOUGHERTY, M.K., CAO, H., KHURANA, K.K., HUNT, G.J., PROVAN, G., KELLOCK, S., BURTON, M.E., BURK, T.A., BUNCE, E.J., COWLEY, S.W.H., et al. 2018 Saturn's magnetic field revealed by the Cassini grand finale. *Science* 362 (6410), eaat5434.
- DOUGHERTY, M.K., KELLOCK, S., SOUTHWOOD, D.J., BALOGH, A., SMITH, E.J., TSURUTANI, B.T., GERLACH, B., GLASSMEIER, K. -H., GLEIM, F., RUSSELL, C.T., et al. 2002 The Cassini magnetic field investigation. Space Sci. Rev. 114, 331–383.
- ENGELHARDT, I., WAHLUND, J.-E., ANDREWS, D., ERIKSSON, A., YE, S., KURTH, W., GURNETT, D., MOROOKA, M., FARRELL, W. & DOUGHERTY, M. 2015 Plasma regions, charged dust and field-aligned currents near Enceladus. *Planet. Space. Sci.* 117, 453–469.
- FAHLESON, U. 1967 Theory of electric field measurements conducted in the magnetosphere with electric probes. *Space Sci. Rev.* 7 (2), 238–262.
- FARRELL, W., KURTH, W., GURNETT, D., PERSOON, A. & MACDOWALL, R. 2017 Saturn's rings and associated ring plasma cavity: evidence for slow ring erosion. *Icarus* 292, 48–53.
- FARRELL, W.M., HADID, L.Z., MOROOKA, M.W., KURTH, W.S., WAHLUND, J.-E., MACDOWALL, R.J., SULAIMAN, A.H., PERSOON, A.M. & GURNETT, D.A. 2018 Saturn's plasma density depletions along magnetic field lines connected to the main rings. *Geophys. Res. Lett.* 45 (16), 8104–8110.
- GOERTZ, C. 1984 Formation of Saturn's spokes. Adv. Space Res. 4 (9), 137-141.
- GOERTZ, C.K., MORFILL, G.E., IP, W. & HAVNES, O. 1986 Electromagnetic angular momentum transport in Saturn's rings. *Nature* 320, 141–143.
- GURNETT, D.A., KURTH, W.S., KIRCHNER, D.L., HOSPODARSKY, G.B., AVERKAMP, T.F., ZARKA, P., LECACHEUX, A., MANNING, R., ROUX, A., CANU, P., et al. 2004 The Cassini radio and plasma wave investigation. Space Sci. Rev. 114, 395–463.
- HILL, J.R. & MENDIS, D.A. 1982 The dynamical evolution of the saturnian ring spokes. J. Geophys. Res.: Space Phys. 87 (A9), 7413–7420.
- HILL, T.W., THOMSEN, M.F., TOKAR, R.L., COATES, A.J., LEWIS, G.R., YOUNG, D.T., CRARY, F.J., BARAGIOLA, R.A., JOHNSON, R.E., DONG, Y., et al. 2012 Charged nanograins in the Enceladus plume. J. Geophys. Res.: Space Phys. 117 (A5), A05209.

- HOLMBERG, M.K.G., SHEBANITS, O., WAHLUND, J.-E., MOROOKA, M.W., VIGREN, E., ANDRÉ, N., GARNIER, P., PERSOON, A.M., GÉNOT, V. & GILBERT, L.K. 2017 Density structures, dynamics, and seasonal and solar cycle modulations of Saturn's inner plasma disk. J. Geophys. Res.: Space Phys. 122 (12), 258–273.
- HOLMBERG, M., WAHLUND, J.-E., MOROOKA, M. & PERSOON, A. 2012 Ion densities and velocities in the inner plasma torus of Saturn: Solar System science before and after Gaia. *Planet. Space Sci.* 73 (1), 151–160.
- HORÁNYI, M. 1996 Charged dust dynamics in the solar system. Annu. Rev. Astron. Astrophys. 34 (1), 383–418.
- HORÁNYI, M., HARTQUIST, T.W., HAVNES, O., MENDIS, D.A. & MORFILL, G.E. 2004 Dusty plasma effects in Saturn's magnetosphere. *Rev. Geophys.* 42 (4), RG4002.
- JONES, G.H., ARRIDGE, C.S., COATES, A.J., LEWIS, G.R., KANANI, S., WELLBROCK, A., YOUNG, D.T., CRARY, F.J., TOKAR, R.L., WILSON, R.J., et al. 2009 Fine jet structure of electrically charged grains in Enceladus' plume. *Geophys. Res. Lett.* 36 (16), L16204.
- KEMPF, S., BECKMANN, U., MORAGAS-KLOSTERMEYER, G., POSTBERG, F., SRAMA, R., ECONOMOU, T., SCHMIDT, J., SPAHN, F. & GRÜN, E. 2008 The E ring in the vicinity of Enceladus: I. Spatial distribution and properties of the ring particles, Saturn's icy satellites from Cassini. *Icarus* 193 (2), 420–437.
- KOTSARENKO, N.Y., KOSHEVAYA, S. & KOTSARENKO, A. 1998 Dusty plasma in space. *Geofis. Intl* 37, 71–86.
- LI, A. & MANN, I. 2012 Nanodust in the Interstellar Medium in Comparison to the Solar System, pp. 5–30. Springer.
- MAURICE, S., BLANC, M., PRANGÉ, R. & SITTLER, E. 1997 The magnetic-field-aligned polarization electric field and its effects on particle distribution in the magnetospheres of Jupiter and Saturn. *Planet. Space Sci.* 45 (11), 1449–1465.
- MOROOKA, M.W., WAHLUND, J.-E., ANDREWS, D.J., PERSOON, A.M., YE, S.-Y., KURTH, W.S., GURNETT, D.A. & FARRELL, W.M. 2018 The dusty plasma disk around the Janus/Epimetheus ring. J. Geophys. Res.: Space Phys. 123 (6), 4668–4678.
- MOROOKA, M.W., WAHLUND, J.-E., ERIKSSON, A.I., FARRELL, W.M., GURNETT, D.A., KURTH, W.S., PERSOON, A.M., SHAFIQ, M., ANDRÉ, M. & HOLMBERG, M.K.G. 2011 Dusty plasma in the vicinity of Enceladus. J. Geophys. Res.: Space Phys. 116 (A12), A12221.
- MOROOKA, M.W., WAHLUND, J.-E., HADID, L.Z., ERIKSSON, A.I., EDBERG, N.J.T., VIGREN, E., ANDREWS, D.J., PERSOON, A.M., KURTH, W.S., GURNETT, D.A., *et al.* 2019 Saturn's dusty ionosphere. *J. Geophys. Res.: Space Phys.* **124** (3), 1679–1697.
- NORTHROP, T. & CONNERNEY, J. 1987 A micrometeorite erosion model and the age of Saturn's rings. *Icarus* **70** (1), 124–137.
- NORTHROP, T.G. & HILL, J.R. 1982 Stability of negatively charged dust grains in Saturn's ring plane. J. Geophys. Res.: Space Phys. 87 (A8), 6045–6051.
- NORTHROP, T.G. & HILL, J.R. 1983 The inner edge of Saturn's B ring. J. Geophys. Res.: Space Phys. 88 (A8), 6102–6108.
- O'DONOGHUE, J., MOORE, L., CONNERNEY, J., MELIN, H., STALLARD, T.S., MILLER, S. & BAINES, K.H. 2019 Observations of the chemical and thermal response of 'ring rain' on Saturn's ionosphere. *Icarus* **322**, 251–260.
- PERSOON, A.M., GURNETT, D.A., SANTOLIK, O., KURTH, W.S., FADEN, J.B., GROENE, J.B., LEWIS, G.R., COATES, A.J., WILSON, R.J., TOKAR, R.L., *et al.* 2009 A diffusive equilibrium model for the plasma density in Saturn's magnetosphere. *J. Geophys. Res.: Space Phys.* 114 (A4), A04211.
- PERSSON, H. 1963 Electric field along a magnetic line of force in a low density plasma. *Phys. Fluids* 6 (12), 1756–1759.
- RICHARDSON, J.D. & JURAC, S. 2004 A self-consistent model of plasma and neutrals at Saturn: the ion tori. *Geophys. Res. Lett.* **31** (24), L24803.
- RICHARDSON, J.D. & SITTLER, E.C. JR. 1990 A plasma density model for Saturn based on Voyager observations. J. Geophys. Res.: Space Phys. 95 (A8), 12019–12031.

- SAGAN, C. & KHARE, B.N. 1979 Tholins: organic chemistry of interstellar grains and gas. *Nature* 277, 102–107.
- SCHUNK, R. & NAGY, A. 2009 Ionospheres: Physics, Plasma Physics, and Chemistry. Cambridge University Press.
- SHAFIQ, M., WAHLUND, J.-E., MOROOKA, M., KURTH, W. & FARRELL, W. 2011 Characteristics of the dust–plasma interaction near Enceladus' south pole. *Planet. Space Sci.* 59 (1), 17–25.
- SHEBANITS, O., HADID, L.Z., CAO, H., MOROOKA, M.W., HUNT, G.J., DOUGHERTY, M.K., WAHLUND, J.-E., WAITE, J.H. & MÜLLER-WODARG, I. 2020 Saturn's near-equatorial ionospheric conductivities from in situ measurements. *Sci. Rep.* **10** (1), 7932.
- SHEBANITS, O., WAHLUND, J.-E., EDBERG, N.J.T., CRARY, F.J., WELLBROCK, A., ANDREWS, D.J., VIGREN, E., DESAI, R.T., COATES, A.J., MANDT, K.E., et al. 2016 Ion and aerosol precursor densities in Titan's ionosphere: a multi-instrument case study. J. Geophys. Res.: Space Phys. 121 (10), 10075–10090.
- SHEBANITS, O., WAHLUND, J.-E., MANDT, K., ÅGREN, K., EDBERG, N. & WAITE, J. 2013 Negative ion densities in the ionosphere of Titan—Cassini RPWS/LP results. *Planet. Space. Sci.* 84, 153–162.
- SHUKLA, P.K. & MAMUN, A.A. 2002 Introduction to dusty plasma physics. *Plasma Phys. Control. Fusion* **44** (3), 395–395.
- SHUKLA, P.K., MENDIS, D.A. & CHOW, V.W. 1996 The Physics of Dusty Plasmas. World Scientific.
- SIMON, S., SAUR, J., KRIEGEL, H., NEUBAUER, F.M., MOTSCHMANN, U. & DOUGHERTY, M.K. 2011 Influence of negatively charged plume grains and hemisphere coupling currents on the structure of Enceladus' Alfvén wings: Analytical modeling of Cassini magnetometer observations. J. Geophys. Res.: Space Phys. 116 (A4), A04221.
- SITTLER, E., ANDRE, N., BLANC, M., BURGER, M., JOHNSON, R., COATES, A., RYMER, A., REISENFELD, D., THOMSEN, M., PERSOON, A., et al. 2008 Ion and neutral sources and sinks within Saturn's inner magnetosphere: Cassini results. *Planet. Space Sci.* 56 (1), 3–18.
- SITTLER, E., THOMSEN, M., JOHNSON, R., HARTLE, R., BURGER, M., CHORNAY, D., SHAPPIRIO, M., SIMPSON, D., SMITH, H., COATES, A., et al. 2006 Cassini observations of Saturn's inner plasmasphere: Saturn orbit insertion results, surfaces and atmospheres of the outer planets, their satellites and ring systems from Cassini–Huygens data. *Planet. Space Sci.* 54 (12), 1197–1210.
- SMITH, B.A., SODERBLOM, L., BEEBE, R., BOYCE, J., BRIGGS, G., BUNKER, A., COLLINS, S.A., HANSEN, C.J., JOHNSON, T.V., MITCHELL, J.L., *et al.* 1981 Encounter with Saturn: Voyager 1 imaging science results. *Science* 212 (4491), 163–191.
- SRAMA, R., KEMPF, S., MORAGAS-KLOSTERMEYER, G., HELFERT, S., AHRENS, T., ALTOBELLI, N., AUER, S., BECKMANN, U., BRADLEY, J., BURTON, M., et al. 2006 In situ dust measurements in the inner Saturnian system, physics of dusty rings. *Planet. Space Sci.* 54 (9), 967–987.
- TISCARENO, M.S., NICHOLSON, P.D., CUZZI, J.N., SPILKER, L.J., MURRAY, C.D., HEDMAN, M.M., COLWELL, J.E., BURNS, J.A., BROOKS, S.M., CLARK, R.N., *et al.* 2019 Close-range remote sensing of Saturn's rings during Cassini's ring-grazing orbits and grand finale. *Science* **364** (6445), eaau1017.
- TIWARI, S.K., DHARODI, V.S., DAS, A., PATEL, B.G. & KAW, P. 2015 Turbulence in strongly coupled dusty plasmas using generalized hydrodynamic description. *Phys. Plasmas* 22 (2), 023710.
- TSENG, W.-L., JOHNSON, R. & ELROD, M. 2013 Modeling the seasonal variability of the plasma environment in Saturn's magnetosphere between main rings and mimas, surfaces, atmospheres and magnetospheres of the outer planets and their satellites and ring systems: Part VIII. *Planet. Space. Sci.* 77, 126–135.
- VERHEEST, F. 2001 Waves in Dusty Space Plasmas. Springer.
- WAHLUND, J.-E., ANDRÉ, M., ERIKSSON, A., LUNDBERG, M., MOROOKA, M., SHAFIQ, M., AVERKAMP, T., GURNETT, D., HOSPODARSKY, G., KURTH, W., et al. 2009 Detection of dusty plasma near the E-ring of Saturn. *Planet. Space Sci.* 57 (14), 1795–1806.
- WILSON, G.R. & WAITE, J.H. 1989 Kinetic modeling of the Saturn ring-ionosphere plasma environment. J. Geophys. Res.: Space Phys. 94 (A12), 17287–17298.
- YAROSHENKO, V. & LÜHR, H. 2016 Electrical conductivity of the dusty plasma in the Enceladus plume. *Icarus* **278**, 79–87.

- YAROSHENKO, V., RATYNSKAIA, S., OLSON, J., BRENNING, N., WAHLUND, J.-E., MOROOKA, M., KURTH, W., GURNETT, D. & MORFILL, G. 2009 Characteristics of charged dust inferred from the Cassini RPWS measurements in the vicinity of Enceladus. *Planet. Space Sci.* 57 (14), 1807–1812.
- YE, S.-Y., GURNETT, D.A., KURTH, W.S., AVERKAMP, T.F., KEMPF, S., HSU, H.-W., SRAMA, R. & GRÜN, E. 2014 Properties of dust particles near Saturn inferred from voltage pulses induced by dust impacts on Cassini spacecraft. J. Geophys. Res.: Space Phys. 119 (8), 6294–6312.
- YE, S.-Y., KURTH, W.S., HOSPODARSKY, G.B., PERSOON, A.M., GURNETT, D.A., MOROOKA, M., WAHLUND, J.-E., HSU, H.-W., SEIB, M. & SRAMA, R. 2018 Cassini RPWS dust observation near the Janus/Epimetheus orbit. J. Geophys. Res.: Space Phys. 123 (6), 4952–4960.
- YE, S., GURNETT, D. & KURTH, W. 2016 In-situ measurements of Saturn's dusty rings based on dust impact signals detected by Cassini RPWS. *Icarus* 279, 51–61.