

Chlorine isotope fractionation between chloride (Cl-) and dichlorine (Cl2)

Thomas Giunta, Jabrane Labidi, Hans G. M. Eggenkamp

▶ To cite this version:

Thomas Giunta, Jabrane Labidi, Hans G. M. Eggenkamp. Chlorine isotope fractionation between chloride (Cl-) and dichlorine (Cl2). Geochimica et Cosmochimica Acta, 2017, 213, pp.375-382. 10.1016/j.gca.2017.07.003 . insu-03748843

HAL Id: insu-03748843 https://insu.hal.science/insu-03748843

Submitted on 10 Aug2022

HAL is a multi-disciplinary open access archive for the deposit and dissemination of scientific research documents, whether they are published or not. The documents may come from teaching and research institutions in France or abroad, or from public or private research centers. L'archive ouverte pluridisciplinaire **HAL**, est destinée au dépôt et à la diffusion de documents scientifiques de niveau recherche, publiés ou non, émanant des établissements d'enseignement et de recherche français ou étrangers, des laboratoires publics ou privés. Published in "Geochimica et Cosmochimica Acta" volume 213, pages 375-382. DOI: <u>https://doi.org/10.1016/j.gca.2017.07.003</u>. Use the above information when citing this article.

Chlorine isotope fractionation between chloride (Cl⁻) and dichlorine (Cl_2)

Thomas Giunta*, Jabrane Labidi, Hans G.M. Eggenkamp

Laboratoire de Géochimie des Isotopes Stables, Institut de Physique du Globe de Paris, 1 rue Jussieu, 75005 Paris, France

* Corresponding author; now at University of Toronto (Earth Sciences Department, 22 Russell Street, M5S 3B1 Toronto, Canada, E-mail thomas.giunta@utoronto.ca

Abstract

The use of chlorine stable isotopes (³⁵Cl and ³⁷Cl) can help to constrain natural processes that involve chlorine species with different oxidation states. Theoretical studies based on thermodynamic and quantum mechanical approaches predict large isotope fractionation during redox reactions but to date, these reactions have not been studied experimentally.

Here, we explore the chlorine isotope fractionation during the oxidation of hydrated Cl⁻ (redox state of -I) to Cl₂ (redox state of 0) at 25°C and at 0°C. Our apparatus consists of a sealed glass reactor where liquid HCl is mixed with liquid H_2O_2 , a strong oxidant. Following complex reaction pathways, this mixture ultimately leads to the oxidation of Cl⁻ and to the formation of Cl₂ gas. As long as it is degassing, the Cl₂ gas is flushed out of solution using N₂ as a vector-gas from the glass-reactor to a potassium hydroxide (KOH) solution (pH 14) where it disproportionates into soluble species: Cl⁻ and ClO⁻. After each experiment, the chlorine isotopic composition was measured in the recovered KOH-trap solution, as well as in the residual HCl solution. Consistent with

theoretical predictions, the produced Cl_2 gas is always enriched in the heavier ^{37}Cl as compared to the initial Cl-reservoir.

The following isotope fractionation factors are obtained:

-at 0°C the isotopic fractionation $1000 ln\alpha_{(Cl2-Cl-)}$ is 4.51 (+1.65/-0.49) ‰

-at 25°C the isotopic fractionation $1000 ln \alpha_{\text{(Cl2-Cl-)}}$ is 3.94 (+0.69/-0.18) ‰

From the obtained data it is suggested that the production of Cl_2 gas in our experiments is best described by a closed-system distillation. Our results are in agreement with published theoretical ab initio calculations.

1. Introduction

The electron configuration of halogens is characterized by an outer electron shell that is only one electron short to reach a noble gas configuration. This results in the reduced form -I as the dominant oxidation state for halogens. At the earth's surface, chlorine is overwhelmingly found as chloride (Cl⁻) in aqueous phases and is usually considered as chemically non-reactive. Recent studies are pointing out the role and the potential importance of other, more oxidized, chlorine species in various natural environments or in biologically controlled reactions. For example, it was recently discovered that salt marshes are major sources for CH₃Cl emissions with potentially large implications for ozone depletion (Rhew et al., 2000; Keppler et al., 2005; Blei et al., 2010). Likewise, the occurrence of perchlorate salts in hyperarid regions (Dasgupta et al., 2005; Kounaves et al., 2010) questions the fate of marine aerosols in the high atmosphere. On Mars, recent data from orbiters and landers have confirmed the persistence of highly oxidized chlorine species such as chlorate and perchlorate (Keller et al., 2006; Hecht et al., 2009; Hanley et al., 2012; Farley et al., 2016), providing potential constraints on Mars' past hydrogeology. In addition, major concerns were raised on the environmental presence of persistent organo-chlorine compounds of anthropogenic origin with serious health risks for the human population (Wolff et al., 1993; Simonich and Hites, 1995; Blais et al., 1998).

The study of chlorine stable isotopes (³⁵Cl and ³⁷Cl) is highly relevant in many of these environments (e.g. Sturchio et al., 2011; Bernstein et al., 2011).

Classic thermodynamic laws and guantum mechanics predict different isotopic partitioning between substances in chemical equilibrium. Except for a few studies on specific molecules such as HCl or perchlorate (Hoering and Parker, 1961; Ader et al., 2008; Sharp et al., 2010), experimental determination of isotope partitioning are lacking for most Cl-bearing molecules. As a consequence, in most cases, only theoretical investigations (Urey and Greif, 1935; Urey, 1947; Richet et al., 1977; Schauble et al., 2003; Czarnacki and Hałas, 2012) can be used to estimate the fractionation factor between two chlorinated compounds. The most complete work was published by Schauble et al. (2003). Based on *ab-initio* calculations of vibrational frequencies, they predicted reduced partition function ratios (or β-factors) for numerous Clbearing minerals and gases, and pointed out strong correlations between oxidation state and isotope partition function (with the β -factor being positively correlated to the oxidation state). In their study however, the β factor for hydrated chloride (Cl⁻), which is the dominant chlorine species, was not predicted, likely due to poor understanding of the role of the hydration shell on isotope partitioning. Recently, Czarnacki and Hałas (2012) explored the role of the hydration shell on Cl⁻, Br⁻ and S²⁻. Their *ab-initio* calculations were less sophisticated than the ones used by Schauble et al. (2003), but their predictions at different temperatures for the equilibrium of the Cl_{aq} – HCl_{gas} system are at first order in good agreement with experimental results obtained by Sharp et al. (2010).

In the present study, we report for the first time the chlorine isotope fractionation associated with oxidation of dissolved Cl^{-} to Cl_{2} gas at 25°C and at 0°C. We generated oxidized chlorine species by mixing hydrochloric acid solution (12N) with hydrogen peroxide (30% and 50% for two independent experiments). The reaction between these two compounds leads to the formation of Cl_{2} gas following a complex pattern of reactions:

$$H_2O_2 + HCl \rightarrow H_2O + HOCl$$
(1)

 $HOCl + HCl \rightleftarrows H_2O + Cl_2$ (2)

- $HOCl + H_2O_2 \rightarrow H_2O + HCl + O_2$ (3)
- $H_2O_2 + Cl_2 \rightarrow 2HCl + O_2 \tag{4}$

3 of 19

These equations were proposed by Skudaev et al. (2008). Equation (2) indicates the formation of Cl_2 , but Equations (3) and (4) suggest that an excess of H_2O_2 may inhibit the formation of Cl_2 to the benefit of O_2 . Reactions (3) and (4) prevent a complete oxidation of Cl^- in the initial HCl solution.

Here we experimentally constrain the isotope fractionation between dissolved Cl^{-} and Cl_{2} . We also explore the kinetics of the Cl_{2} generation, as well as the evolution with time of its isotope composition. We discuss the notion of isotope equilibrium in the context of our experiments, and evaluate whether the isotope fractionation between Cl^{-} and Cl_{2} is consistent with the β -factors proposed by Schauble et al. (2003) and Czarnacki and Hałas (2012).

2. Apparatus and chemical procedure

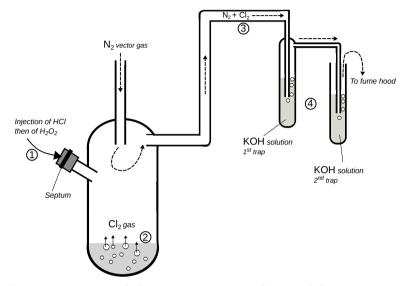
Our apparatus consists of a sealed glass-reactor that is closed by a septum, in order to inject the two reagents (HCl and H_2O_2) in an O_2 -free atmosphere (see Figure 1). The glass-reactor is open at the top and connected to a N_2 -gas tank (that will serve as vector-gas) and is also connected in series to the bottom of two glass tubes (traps) that are filled with a KOH solution (4M). The first trap is sealed and directly connected to the second one that is open to the fume hood.

2.1. Principles

The N_2 gas flux is set to 2 mL/min and bubbles through the two glass tubes filled with KOH solution. After 30 minutes the entire system is considered as completely devoid of air and the HCl liquid solution is introduced with a syringe through the septum in the glass-reactor. Thereafter, the H_2O_2 liquid solution is injected. The mixture colours yellow almost instantaneously and bubbles start to form within less than one minute. Any exsolved Cl_2 from the solution is removed from the glass-reactor and flushed to the first KOH solution trap by the vector-gas. When interacting with the high pH (=14) solution, Cl_2 gas disproportionates in two soluble chlorine species: chloride and hypochlorite, according to the following equation:

$$Cl_2 + 2OH^- \rightarrow Cl^- + ClO^- + H_2O$$
(5)

In order to evaluate the quantitative dissolution of Cl_2 in the first KOH trap, a second KOH trap was installed after the first one, and its chlorine content was monitored as well.



<u>Figure 1:</u> Drawing of our apparatus and the most important phases of the experiment. (1) First the liquid HCl solution is added and second the liquid H_2O_2 solution is added through the septum in the glass-reactor. In (2) the Cl_2 is leaving the solution and is carried over in (3) by the N_2 vector-gas. In 4) the gas composed of N_2 and Cl_2 bubbles through the first KOH trap and Cl_2 disproportionates in Cl⁻ and ClO⁻. The second KOH trap is a safety trap in case not all Cl_2 was trapped in the first trap.

2.2. First experiment

The first experiment was conducted at 25°C. We used 5 mL liquid HCl solution (12N) which corresponds to an amount of approximately 60 mmol of Cl⁻, to which we added 1 mL H₂O₂ solution (30%), which corresponds to an amount of 10 mmol. This experiment lasted 1 hour. In order to follow the evolution of Cl₂ production with time as well as its isotopic composition, the two KOH traps were replaced with fresh ones at time t=5, t=15, t=30, t=45 and t=60 minutes. By definition time t=0 corresponds to the injection of the H₂O₂ solution in the glass-reactor.

2.3. Second experiment

The second experiment was conducted at 0°C by immersing the glass-reactor in ice-water. We used 3 mL of liquid HCl solution (12N) which corresponds to an amount of approximately 36 mmol of Cl⁻, to which we added 0.6 mL of liquid H_2O_2 (50%), corresponding to an amount of about 10.5 mmole of H_2O_2 . This experiment lasted for 2 hours and traps 1 and 2 were not replaced during that time interval.

3. Determination of $\delta^{\rm 37}Cl$ and $Cl^{\rm -}$ amount

The chlorine stable isotope composition (35 Cl and 37 Cl) is usually reported with the δ^{37} Cl notation, in permil variations relative to Standard Mean Ocean Chlorine (SMOC) defined as:

$$\delta^{37} \text{Cl} = [({}^{37} \text{Cl} / {}^{35} \text{Cl})_{\text{sample}} / ({}^{37} \text{Cl} / {}^{35} \text{Cl})_{\text{SMOC}} - 1] \times 1000$$
(6)

We measure the δ^{37} Cl on CH₃Cl-gas in a dual-inlet gas-source massspectrometer (Delta plus XP, ThermoFisher), following the classic method described by Kaufmann et al. (1984); Long et al. (1993) and Eggenkamp (1994). With this protocol, chlorine must be in the form of Cl⁻ and dissolved in acidified water to be precipitated as silver chloride salt (AgCl). The AgCl salt is then reacted with CH₃I to quantitatively produce CH₃Cl-gas. The CH₃Cl gas is purified from excess CH₃I by preparative gas-chromatography (using two Porapak-Q filled columns) and quantified with a Baratron pressure-gauge in a calibrated volume before it is introduced into the mass-spectrometer. The δ^{37} Cl is then calculated from the signal intensities of m/z 52 (CH₃³⁷Cl) and m/z 50 ($CH_3^{35}Cl$). One measurement consists of a series of 10 individual comparisons of the 52/50 ratio in the sample CH₃Cl to that of the 52/50 ratio of the CH₃Cl gas used as a laboratory standard. The reference gas is compared with a CH₃Cl gas prepared from seawater chloride at least twice a day, and typically following every 5 to 6 samples. In our laboratory, the external reproducibility on an international standard seawater is usually better than $\pm 0.04 \%$ (1 σ , n=25 in the course of this study).

In a solution of known volume, the quantification of the Cl-amount is usually achieved from the measurement of the Cl⁻ concentration with High Performance Liquid Chromatography (HPLC). However, this technique is reliable only if chlorine exists as dissolved Cl⁻.

To understand these experiments, we must constrain the isotopic composition as well as the Cl amount of: 1) the initial Cl-reservoir (that is the initial HCl solution), 2) the residual Cl-reservoir (that is the final HCl solution after reacting with H_2O_2), and 3) the Cl_2 products at different times in the case of the Experiment 1 or at the end of the experiment in the case of the Experiment 2. However, while $\delta^{37}Cl$ and Cl-amount determinations are relatively straightforward when chlorine is only present as Cl⁻, it becomes more complex when chlorine also exists in the form of other species. In this study, for the solutions where other oxidized forms of chlorine were expected, we needed at first to quantitatively reduce these species to Cl⁻ in order to perform precise $\delta^{37}Cl$ measurements and Cl-amount quantifications of the bulk chlorine. In the next section we describe in detail how we proceed for each sample that was recovered from our experiments.

3.1. The initial Cl-reservoir

The initial volume of HCl solution introduced in the glass-reactor is known. Therefore, the quantification of the initial Cl-amount can be calculated from the Cl-concentration given by the manufacturer, the concentration measured in HPLC (since chlorine only exists as Cl⁻), or the concentration estimated from the amount of CH₃Cl produced for the δ^{37} Cl analysis. With chlorine being exclusively present as Cl⁻, measuring the δ^{37} Cl of the initial HCl solution is also straightforward by following the classic method described above.

3.2. The residual Cl-reservoir

At the end of the experiment, chlorine may occur not only in the reduced Cl^{-} form in residual Cl-reservoir. According to Equations (1) and (2), chlorine might also be present in oxidized forms such as HClO or dissolved Cl_2 , species

that cannot be measured by HPLC. Hence, we increased the pH of the residual solution to approximately 14 through the addition of solid KOH, so that the possible remaining Cl_2 could disproportionate to Cl^{-} and ClO^{-} . The residual solution is then heated to 80°C and zinc powder (Zn⁰) is added in excess to reduce ClO^{-} to Cl^{-} , similarly to the method proposed by Ader et al., 2001 for the reduction of perchlorate. Then, nitric acid (HNO₃, 16N) is slowly added to the solution in order to oxidize and dissolve the remaining excess of Zn⁰. At this step, the residual solution is acidic and chlorine only occurs as dissolved Cl^{-} . Therefore, conditions are met for the $\delta^{37}Cl$ determination with the classic method as described above.

Extreme chemistry of the reduced-residual solution, together with elevated Cl concentrations do not allow a reliable quantification of Cl-content with HPLC without introducing uncertainties associated with dilutions by several orders of magnitude. A preliminary attempt to quantify the remaining chloride in the reservoir through CH_3Cl quantification before $\delta^{37}Cl$ analysis, was inconclusive because of the large uncertainties on the solution volumes used for CH_3Cl production.

3.3. The Cl₂ products

While it bubbles through the KOH solution, the Cl_2 gas disproportionates into Cl⁻ and ClO⁻, two soluble species. The recovered solutions are already under alkaline conditions because of the excess of OH⁻ and Zn⁰ powder is therefore directly added in excess after heating the solution to 80°C. Finally, as for the residual Cl-reservoir, nitric acid (16N) is added to oxidize and dissolve the excess of Zn⁰. Once the trap is acidified and free from Zn⁰, the solution is ready for the precipitation of Cl⁻ as AgCl for subsequent δ^{37} Cl determination. Again, as for the residual Cl-reservoir, the bulk-amount of chlorine present in the trap is calculated from the precise quantification of the CH₃Cl gas formed and introduced in the mass-spectrometer.

3.4. The efficiency of the ClO⁻-reduction step

In the case of the residual Cl-reservoir or in Cl_2 , it is possible to precipitate only the Cl⁻ form as AgCl. Recovered AgCl was quantified and compared to the amount of recovered chlorine when the reduction approach (Zn addition) was used on aliquots of a given solution. We observed that the amount of recovered chlorine when Zn was added was exactly twice the amount produced without Zn. This illustrates that the Cl_2 disproportionates quantitatively in a 1:1 ratio to Cl⁻ and ClO⁻.

4. Results

4.1. Cl₂ production rate and isotopic fractionation: Exp. 1

During the course of Experiment 1, we changed the KOH-traps at different time intervals: 5, 15, 30, 45 and 60 minutes. After one hour, the solution in the glass-reactor was not degassing anymore and we assumed that the reaction was finished. The safety traps (or second traps) were at all time intervals free of chlorine, indicating that all Cl_2 formed during the experiment disproportionated quantitatively in the first KOH-trap. All first trap solutions (taken at the varying times) were processed through the reduction step as described above, and their bulk Cl-amount was determined by measuring the CH_3Cl gas pressure before $\delta^{37}Cl$ analyses.

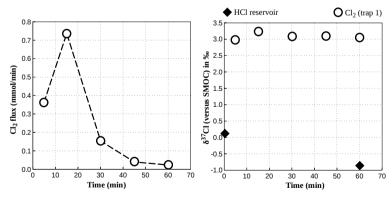


Figure 2: Evolution of the chlorine flux and the chlorine isotope composition in the KOH traps of experiment 1. a) The flux of Cl_2 expressed in mmol/min versus the time of the experiment. b) The $\delta^{37}Cl$ of the produced Cl_2 at different times (round circles) and the $\delta^{37}Cl$ of the initial and final HCl reservoir (black diamond). Error bars are smaller than symbols.

In Figure 2a we show the flux of Cl-degassing (in mmol Cl/min), calculated from the Cl-amount in the traps at different times. The maximum degassing occurs at about 15 min (Figure 2a). In the trap recovered at 60 min, the calculated flux is less than 0.03 mmol/min indicating that the reaction was nearly complete. By summing the Cl-amounts measured in all recovered traps, we calculate that after the 60-minutes experiment 12.6 ± 0.4 mmol of chlorine (or 6.3 mmol of Cl₂) was degassed from the aqueous solution in the glass-reactor. Compared to 61 ± 1 mmol chlorine initially present in the Cl-reservoir (as Cl⁻), this corresponds to chlorine oxidation yield of 21 ± 1 %.

In Figure 2b we report δ^{37} Cl values for each of the recovered KOH-traps as well as δ^{37} Cl values of the Cl-reservoir at the start and the end of the experiment. δ^{37} Cl of the residual Cl-reservoir was measured with and without the reduction step and no significant differences in the δ^{37} Cl were observed This (neither on the total Cl-amount). observation suggests that concentrations of other species than Cl⁻ are undetectable with our experimental setup. With δ^{37} Cl = 0.18 ± 0.03‰ in the initial Cl-reservoir, the δ^{37} Cl value of the Cl₂ gas produced shows a high and relatively constant enrichment in ³⁷Cl with an average δ^{37} Cl value of 3.1 ± 0.1 ‰ (1 σ). In detail, two distinct values are measured at t = 5 min with δ^{37} Cl = 2.99 ± 0.05 ‰ and at t = 15 min with δ^{37} Cl = 3.24 ± 0.04 ‰. They may both reflect a kinetic process occurring at the beginning of degassing. Consistent with the enrichment measured in the Cl_2 gas at the end of the experiment, the residual Cl-reservoir is depleted in the heavier isotope relative to the initial reservoir $(\delta^{37}Cl = 0.18 \pm 0.03\%)$ and shows a negative $\delta^{37}Cl = -0.78 \pm 0.05\%$ at the end of the experiment.

4.2. Rayleigh distillation versus Batch equilibrium model: Exp.1 and 2

We considered two possible distillation models to describe our experiments. 1) The Rayleigh (open-system) distillation: the Cl-amount in the initial reservoir is known and as soon as the product (Cl_2) forms, it is constantly removed from the original reservoir with a constant isotopic fractionation. Therefore, the

KOH-trap solutions are sampling the cumulated products at various time. 2) Batch (closed-system) equilibrium: The initial Cl-amount in the reservoir is known and the Cl_2 is instantaneously formed with a given isotopic fractionation when H_2O_2 is added, but remains in solution. Then the Cl_2 slowly escapes from the solution with no isotopic fractionation and is carried over to the KOH-traps.

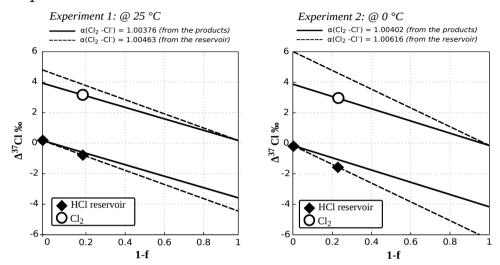


Figure 3: Evolution of the isotopic composition of the products and of the Cl-reservoir as function of 1-f(where f is the remaining fraction of the initial Cl-reservoir), modelled for Experiment 1 (a) and for Experiment 2 (b). In both figures, the isotopic composition of the Cl_2 -products and of the residual reservoir are expressed as Δ^{37} Cl (in ‰), which is defined as the difference between the measured δ^{37} Cl and the δ^{37} Cl of the initial Cl-reservoir (Δ^{37} Cl = δ^{37} Cl - δ^{37} Cl_{mi}). The evolution of the Cl-reservoir (δ^{37} Cl_{res}) and Cl_2 -product ($\delta^{37}Cl_{Prod}$) are modelled by using α fractionation factor calculated either from the residual Cl-reservoir (dashed-line) or from the Cl₂-products (plain line), using the following relations (derived from Eq. 7 and 8): δ^{37} Cl_{Res} = δ^{37} Cl_{Ini} + (f - 1) * 1000 ln $\alpha_{(Cl2-Cl-)}$ and $\delta^{37}Cl_{Prod} = \delta^{37}Cl_{Ini} + f * 1000 \ln \alpha_{(Cl2-Cl-)}$. From the latter equation it follows that the y-intercept for f=1 holds: δ^{37} Cl_{Prod} = δ^{37} Cl_{Ini} + 1000 ln $\alpha_{(Cl2-Cl-)}$.

Based on the chlorine isotopic composition in the trap solutions from Experiment 1, it is most likely that the latter has taken place in our experiment. The Cl_2 produced in Experiment 1 has a nearly constant $\delta^{37}Cl$ over time step suggesting that the oxidation reaction was virtually instantaneous in a batch-like mode. Hence we calculate the fractionation factors in our system following the batch model, a closed-system equilibrium. The fractionation factor $\alpha_{(Cl2-Cl-)}$ can independently be calculated either from the isotopic composition of the products ($\delta^{37}Cl_{Prod}$), either from the isotopic composition of the residual Cl-reservoir ($\delta^{37}Cl_{Prod}$), following the classic equations:

$$\ln \alpha_{(Cl2-Cl-)} = (\delta^{37}Cl_{Res} - \delta^{37}Cl_{Ini}) / [(f-1) * 1000]$$
(7)

or

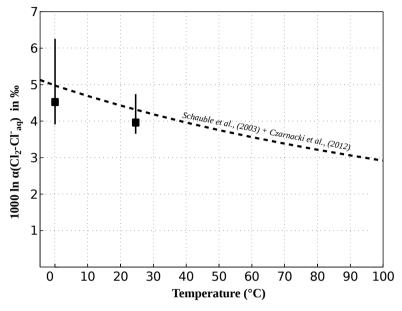
$$\ln \alpha_{\text{(Cl2-Cl-)}} = (\delta^{37} \text{Cl}_{\text{Prod}} - \delta^{37} \text{Cl}_{\text{Ini}}) / f * 1000$$
(8)

where δ^{37} Cl_{Ini} the chlorine isotope composition of the initial Cl-reservoir (HCl) and *f* is the remaining fraction of the initial reservoir.

4.2.1. *Experiment* 1: In Figure 3 we modelled the evolution of the δ^{37} Cl of the cumulated products and of the Cl-reservoir in function of 1-f and the fraction of the initial Cl-reservoir that degassed as Cl₂. In this Figure these parameters are modeled with $\alpha_{(Cl2-Cl-)}$ values calculated from the product (plain line) or from the residual Cl-reservoir (dashed-line). Note that in this model, since Cl₂ is likely formed instantly in the glass-reactor, there is only one value for the δ^{37} Cl of the product which corresponds to an average value (weighted by concentrations) of all the recovered traps. The calculated fractionation factors are different depending on whether they are calculated with the product's δ^{37} Cl or with the residual reservoir's δ^{37} Cl values. Using the cumulated products an $\alpha_{(Cl2-Cl-)} = 1.00376$, corresponding to a fractionation of about 3.76‰ is calculated, while with the residual reservoir an $\alpha_{(Cl2-Cl-)}$ = 1.00463 is calculated, corresponding to a fractionation of about 4.63‰.

Two processes could account for the apparent discrepancy between calculated $\alpha_{(Cl2-Cl-)}$. The first involves the occurrence of a yet unconstrained chlorine speciation in the residual Cl-reservoir. For example, a fraction of the reservoir chlorine could have oxidized into HOCl as driven by reaction 1. Such speciation would not be precipitated as AgCl, and therefore would not be taken into account in the measurement of the bulk δ^{37} Cl of the residual Cl-reservoir. Note that since the δ^{37} Cl of the residual Cl-reservoir was similar whether it was measured with or without the reduction step, this unconstrained Cl-species must therefore have been refractory to reduction in the residual Cl-reservoir. Alternatively, the lower value calculated from the residual Cl-reservoir could indicate that the reaction was not complete at the

moment the experiment was stopped. Although the degassing was no longer visible after an hour, the completion of the gas loss while stored could have caused a loss of heavy chlorine isotope as monitored during the experiment, accounting for the isotope discrepancy. Finally, we used both $\alpha_{(C12-C1-)}$ from the residual Cl-reservoir and from the products to calculate to calculate an optimal $\alpha_{(C12-C1-)}$ value and uncertainties (see 5. Discussion).



<u>Figure 4:</u> Measured Cl isotope fractionation compared to the theoretical fractionation as calculated by Schauble et al. (2003) and Czarnacki and Hałas (2012). The $1000ln\alpha_{(Cl2-Cl-)}$ values (black square) are calculated such that the difference between the batch-equilibrium model and both measured values in the product and the residual Cl-reservoir are minimized. Error bars then correspond to maximum or minimum $1000ln\alpha_{(Cl2-Cl-)}$ values determined either from the reservoir or from the product.

4.2.2 *Experiment 2:* The second experiment was conducted at 0°C. In this experiment, the hydrogen peroxide solution used was more concentrated (50%) than the one used in the first experiment (30%). This more concentrated solution resulted in a slightly increased production of Cl_2 gas relatively to the initial Cl reservoir as compared to Experiment 1. The evolution of the isotopic compositions of the products and reservoirs along with the fraction of the initial Cl-reservoir removed is represented in Figure 4. Unlike Experiment 1 the fractionation factors are almost identical if calculated from the product or from the residual Cl-reservoir. The fractionation factor $\alpha_{(Cl2-Cl-)} = 1.00402$ when calculated from the product and $\alpha_{(Cl2-Cl-)} = 1.00616$ when calculated from the residual Cl-reservoir. Like in Experiment 1, an unconstrained Cl-chemistry may have occurred in the Cl-reservoir, leading to

the observed discrepancy. Note that while the difference between $\alpha_{(Cl2-Cl-)}$ calculated from the product and from the residual Cl-reservoir is larger than in Experiment 1, both of them are higher than the one calculated in Experiment 1, which is likely resulting from the relation between temperature and equilibrium isotopic exchange under isotopic equilibrium (Bigeleisen and Mayer 1947).

5. Discussion

When the calculated *ab-initio* reduced partition functions, or β -factors, of the Cl₂ gas molecule proposed by Schauble et al. (2003) and the reduced partition function of hydrated Cl⁻ calculated by Czarnacki and Hałas (2012) are combined, it is possible to determine the theoretical equilibrium fractionation factor (equal to the ratio of the β -factors) between Cl₂ and hydrated Cl⁻ at different temperatures. In Figure 5 we show the $1000ln\alpha_{(Cl^2-Cl^-)}$ in ‰ as function of the temperature (in °C) calculated after β -factors from Schauble et al. (2003); Czarnacki and Hałas (2012), as well as the experimental $1000ln\alpha_{(Cl^2-Cl^-)}$ we determined at 25 °C (Experiment 1) and at 0 °C (Experiment 2). For each of these experiments we calculated the $\alpha(Cl_2-Cl^-)$ value that was minimizing the difference between the batch-equilibrium model and the measured values in both the product and the residual Cl-reservoir (black square in Figure 4).

This leads to an isotope fractionation $1000ln\alpha_{(Cl2-Cl-)} = 4.51 (+1.65/-0.49)$ ‰ at 0 °C and an isotope fractionation $1000ln_{(Cl2-Cl-)} = 3.94 (+0.69/-0.18)$ ‰ at 25 °C.

Our experimental α -factors determined at 0 °C and 25 °C are in close agreement with the theoretical calculations of isotopic equilibrium between Cl_2 gas and hydrated Cl^2 .

6. Conclusions

In this study, we explored the chlorine isotope fractionation associated with the oxidation of hydrated Cl^{-} (redox state of -I) into Cl_{2} gas (redox state of 0).

The Cl₂ gas is produced through a complex reaction mechanism after mixing a liquid HCl solution (12N) with a liquid hydrogen peroxide solution (either 33% or 50%). We measured the δ^{37} Cl of the Cl₂ formed as well as the δ^{37} Cl of the remaining residual HCl-solution. The Cl₂ gas formed was strongly enriched in the heavier isotope ³⁷Cl (high δ^{37} Cl values) relative to the residual solution (low δ^{37} Cl values), consistent with theoretical expectations that in equilibrium fractionation the more oxidized forms are enriched in the heavier isotope.

 δ^{37} Cl data from the produced Cl₂ in Experiment 1 suggested that the chlorine gas was formed in a closed-system (Batch). The fractionation factors that were determined are absolutely consistent with the equilibrium fractionation factors calculated by Schauble et al. (2003) and Czarnacki and Hałas (2012), indicating that the Cl₂ generation is likely to occur at thermodynamic equilibrium.

Acknowledgements

The authors wish to thank M. Ader, P. Agrinier and P. Cartigny for support and stimulating exchanges. T. Giunta thanks the ANR CO2FIX (ANR-08-PCO2-003-03) and the IPGP/Ademe/Schlumberger/Total CO2 geological storage program for funding. H.G.M. Eggenkamp has received funding from the European Union's Horizon 2020 research and innovation programme under the Marie Skłodowska-Curie Actions (grant agreement N°702001, BRISOACTIONS). This is IPGP contribution # 3867.

References

Ader, M., Coleman, M. L., Doyle, S. P., Stroud, M., & Wakelin, D. (2001). Methods for the stable isotopic analysis of chlorine in chlorate and perchlorate compounds. *Analytical chemistry*, 73(20), 4946-4950.

Ader, M., Chaudhuri, S., Coates, J. D., and Coleman, M. (2008). Microbial perchlorate reduction: a precise laboratory determination of the chlorine isotope fractionation and its possible biochemical basis. Earth and Planetary Science Letters, 269(3):605–613.

Bernstein, A., Shouakar-Stash, O., Ebert, K., Laskov, C., Hunkeler, D., Jeannottat, S., Sakaguchi-Söder, K., Laaks, J., Jochmann, M.A., Cretnik, S., Jager, J., Haderlein, S.B., Schmidt, T.C., Aravena, R. and Elsner, M. (2011) Compound-specific chlorine analysis: A comparison isotope of Gas Chromatographic/Isotope Spectrometry and Ratio Mass Gas Chromatography/Quadrupole Mass Spectrometry methods in an interlaboratory study. Anal. Chem 83, 7624-7634.

Bigeleisen, J., & Mayer, M. G. (1947). Calculation of equilibrium constants for isotopic exchange reactions. *The Journal of Chemical Physics*, *15*(5), 261-267.

Blais, J. M., Schindler, D. W., Muir, D. C., Kimpe, L. E., Donald, D. B., and Rosenberg, B. (1998). Accumulation of persistent organochlorine compounds in mountains of western canada. Nature, 395(6702):585–588.

Blei, E., Heal, M.R. and Heal, K.V. (2011) Long-term CH_3Br and CH_3Cl flux measurments in temperate salt marshes. Biogeosciences 7, 3657-3668

Czarnacki, M. and Hałas, S. (2012). Isotope fractionation in aqua-gas systems: Cl_2 -HCl-Cl⁻, Br_2 -HBr-Br⁻ and H_2S -S²⁻. Isotopes in environmental and health studies, 48(1):55–64.

Dasgupta, P. K., Martinelango, P. K., Jackson, W. A., Anderson, T. A., Tian, K., Tock, R. W., and Rajagopalan, S. (2005). The origin of naturally occurring perchlorate: the role of atmospheric processes. Environmental Science & Technology, 39(6):1569–1575.

Eggenkamp, H. (1994). δ^{37} Cl: The geochemistry of chlorine isotopes, volume 116. Faculteit Aardwetenschappen, Universiteit Utrecht (Utrecht).

Farley, K. A., Martin, P., Archer, P. D., Atreya, S. K., Conrad, P. G., Eigenbrode, J. L., ... & Mahaffy, P. R. (2016). Light and variable 37Cl/35Cl ratios in rocks from Gale Crater, Mars: Possible signature of perchlorate. *Earth and Planetary Science Letters*, 438, 14-24.

Hanley, J., Chevrier, V.F., Berget, D.J. and Adams, R.D. (2012) Chlorate salts and solutions on Mars. Geophys Res. Letters, 39, L08201.

Hecht, M. H., Kounaves, S. P., Quinn, R. C., West, S. J., Young, S. M. M., Ming, D. W., ... & DeFlores, L. P. (2009). Detection of perchlorate and the soluble chemistry of martian soil at the Phoenix lander site. *Science*, *325*(5936), 64-67.

Hoering, T. and Parker, P. (1961). The geochemistry of the stable isotopes of chlorine. Geochimica et Cosmochimica Acta, 23(3):186–199.

Kaufmann, R., Long, A., Bentley, H., and Davis, S. (1984). Natural chlorine isotopes variations. Nature, 309(5966):338–340.

Keller, J. M., Boynton, W. V., Karunatillake, S., Baker, V. R., Dohm, J. M., Evans, L. G., and Kerry, K. E. (2006). Equatorial and midlatitude distribution of chlorine measured by Mars Odyssey GRS. *Journal of Geophysical Research: Planets*, *111*(E3).

Keppler, F., Harper, D., Röckmann, T., Moore, R., and Hamilton, J. (2005). New insight into the atmospheric chloromethane budget gained using stable carbon isotope ratios. Atmospheric Chemistry and Physics, 5(9):2403–2411.

Kounaves, S. P., Stroble, S. T., Anderson, R. M., Moore, Q., Catling, D. C., Douglas, S., McKay, C. P., Ming, D. W., Smith, P. H., Tamppari, L. K., et al. (2010). Discovery of natural perchlorate in the antarctic dry valleys and its global implications. Environmental science & technology, 44(7):2360–2364.

Long, A., Kaufmann, R., Martin, J., Wirt, L., Finley, J., et al. (1993). Highprecision measurement of chlorine stable isotope ratios. Geochimica et cosmochimica acta, 57(12):2907–2912.

Rhew, R. C., Miller, B. R., and Weiss, R. F. (2000). Natural methyl bromide and methyl chloride emissions from coastal salt marshes. Nature, 403(6767):292–295.

Richet, P., Bottinga, Y., and Janoy, M. (1977). A review of hydrogen, carbon, nitrogen, oxygen, sulphur, and chlorine stable isotope enrichment among gaseous molecules. Annual Review of Earth and Planetary Sciences, 5:65–110. Schauble, E. A., Rossman, G. R., and Taylor, H. (2003). Theoretical estimates of equilibrium chlorine-isotope fractionations. Geochimica et Cosmochimica Acta, 67(17):3267–3281.

Sharp, Z., Barnes, J., Fischer, T., and Halick, M. (2010). An experimental determination of chlorine isotope fractionation in acid systems and applications to volcanic fumaroles. Geochimica et Cosmochimica Acta, 74(1):264–273.

Simonich, S. L. and Hites, R. A. (1995). Global distribution of persistent organochlorine compounds. Science, 269(5232):1851–1854.

Skudaev, V., Solomonov, A., Morozovskii, A., and Isakov, N. (2008). Oxidation of hydrogen chloride with hydrogen peroxide in aqueous solution. Russian Journal of Applied Chemistry, 81(1):14–16.

Sturchio, N.C., Böhlke, J.K., Gu, B.H., Hatzinger, P.B. and Jackson, W.A. (2011) Isotopic tracing of perchlorate in the environment. In: Baskaran, M. (ed.) Handbook of environmental isotope geochemistry. Advances in isotope geochemistry. Springer, Berlin.

Urey, H. C. (1947). The thermodynamic properties of isotopic substances. J. chem. Soc., pages 562–581.

Urey, H.C. and Greiff, L.J. (1935) Isotope exchange equilibria. J. Amer. Chem Soc. 57, 321-327

Wolff, M. S., Toniolo, P. G., Lee, E.W., Rivera, M., and Dubin, N. (1993). Blood levels of organochlorine residues and risk of breast cancer. Journal of the National Cancer Institute, 85(8):648–652.

Trap (min)	CI conc. (mmol/L)	Volume (mL)	CI content (mmol)	Cumul. Product (mmol)	Flux/Producti on (mmol/min)	δ37Cl (vs SMOC) ‰	Remaining fraction f
0				. ,	,		
5	183.1	10	1.8	1.8	0.37	2.99	
15	734.9	10	7.3	9.2	0.73	3.24	
30	234.3	10	2.3	11.5	0.16	3.08	
45	67.6	10	0.7	12.2	0.05	3.11	
60	39.4	10	0.4	12.6	0.03	3.05	
Cumul. Prod				12.6		3.16	0.79*
	11749**	5	58.7			0.18	
	12489**	5	62.4			0.19	
HCI res.							
Average	12119		60.6			0.18	
Residual Cl	n.m	6	n.m			-0.78	
Trap	CI conc. (mmol/L)	Volume (mL)	Cl content (mmol)	Cumul. Product (mmol)	Flux/Producti on (mmol/min)	δ37Cl (vs SMOC) ‰	Remaining fraction f
T1	574.16	13.2	7.6	7.6	n.m	2.94	
Т2	65.93	11	0.7	8.3	n.m	3.04	
Cumul. Prod				8.3		2.95	0.77*
	12614**	3	37.8			-0.16	
	12282**	3	36.8			-0.13	
HCl res. Average	12448		37.3			-0.15	
Residual Cl	n.m	3.6	n.m			-1.56	

* The remaining fraction of the initial reservoir f, is calculated based on the CI-content in the cumulated product and the CI-content in the initial reservoir

n.m: non measured

<u>Table 1:</u> Results for Experiment 1 (conducted at 22° C) and Experiment 2 (conducted at 0° C).