

# Estuarine food web structure and relative importance of organic matter sources for fish in a highly connected Northeastern Brazil ecotone

Latifa Pelage, Valdimere Ferreira, Flávia Lucena-Frédou, Guilherme V. B. Ferreira, Júlio Guazzelli Gonzalez, Andréa Pontes Viana, Alex Souza Lira, Jean-Marie Munaron, Thierry Frédou, Frédéric Ménard, et al.

# ▶ To cite this version:

Latifa Pelage, Valdimere Ferreira, Flávia Lucena-Frédou, Guilherme V. B. Ferreira, Júlio Guazzelli Gonzalez, et al.. Estuarine food web structure and relative importance of organic matter sources for fish in a highly connected Northeastern Brazil ecotone. Estuarine, Coastal and Shelf Science, 2022, 275, 10.1016/j.ecss.2022.107972. insu-03779802

# HAL Id: insu-03779802 https://insu.hal.science/insu-03779802

Submitted on 11 Mar 2024  $\,$ 

**HAL** is a multi-disciplinary open access archive for the deposit and dissemination of scientific research documents, whether they are published or not. The documents may come from teaching and research institutions in France or abroad, or from public or private research centers. L'archive ouverte pluridisciplinaire **HAL**, est destinée au dépôt et à la diffusion de documents scientifiques de niveau recherche, publiés ou non, émanant des établissements d'enseignement et de recherche français ou étrangers, des laboratoires publics ou privés.

# Estuarine food web structure and relative importance of organic matter sources for fish in a highly connected Northeastern Brazil ecotone

Pelage Latifa <sup>1, \*</sup>, Ferreira Valdimere <sup>1</sup>, Lucena-Frédou Flávia <sup>1</sup>, Ferreira Guilherme V.B. <sup>1</sup>, Gonzalez Júlio Guazzelli <sup>1</sup>, Viana Andréa Pontes <sup>1</sup>, Souza Lira Alex <sup>4</sup>, Munaron Jean-Marie <sup>2</sup>, Frédou Thierry <sup>1</sup>, Ménard Frédéric <sup>3</sup>, Le Loch Francois <sup>2</sup>

 <sup>1</sup> Laboratório de Impactos Antrópicos na Biodiversidade Marinha e Estuarina, Universidade Federal Rural de Pernambuco, Rua Dom Manuel de Medeiros, 52171-900, Recife, Brazil
<sup>2</sup> IRD, Univ Brest, CNRS, Ifremer, LEMAR, F-29280, Plouzane, France
<sup>3</sup> Aix Marseille Univ, Université de Toulon, CNRS, IRD, MIO, Marseille, France
<sup>4</sup> Universidade Federal de Sergipe (UFS), Departamento de Pesca e Aquicultura, São Cristovão, Sergipe, Brazil

\* Corresponding author : Latifa Pelage, email address : latifa.pelage3@gmail.com

#### Abstract :

The lack of knowledge about highly anthropised tropical ecosystems poses a problem for their conservation. Using carbon and nitrogen stable isotopes, we studied the food web structure of the estuarine ecotone of the Santa Cruz Channel (SCC), which constitutes a critical habitat for many socioeconomically important species in northeast Brazil. Therefore, we assessed the spatial (estuary/coast) and seasonal (dry/rainy) isotopic variation of basal food sources, invertebrates and fishes. We also used Bayesian mixing models to trace the origin (estuary vs coast) of the organic matter sources supporting SCC fishes food webs according to their feeding habits. We found a wide range of δ13C and δ15N values for basal sources, invertebrates, and fish in coastal and estuarine environments, but isotopic compositions showed greater variability in the estuary. This illustrated the heterogeneity of primary producers and sources in estuaries, intensified by SCC morphology, as both accesses to the sea provide strong mixing between riverine and marine inputs. Additionally, we found differences between fish isotope compositions according to their guilds. Coastal basal sources significantly support zoobenthivorous, piscivorous and zooplanktivorous fish estuarine food webs. Conversely, detritivores are supported by enriched sources of organic matter, especially during the dry season, which may be derived from terrestrial inputs. As contaminated land-based inputs can affect food webs and coastal fisheries, developing a management plan that includes all interconnected habitats is necessary.

1

#### Highlights

► Coastal basal sources support estuarine fish food webs in the study area. ► Carbon sources supporting fish communities varied according to their trophic guild. ► Estuarine geomorphology may influence food web structure.

Keywords : Trophic guild, Tropical estuary, Bayesian mixing models, Basal sources

## **1. INTRODUCTION**

Coastal biomes contribute substantially to the total economic value of the planet by providing essential ecosystem services (Costanza et al., 2014). For example, the estuarine ecotone constitutes a critical ecosystem for commercially important fish migrating along the succession of coastal and marine habitats (Nagelkerken et al., 2015; Sheaves et al., 2015), carrying out essential ecological functions as feeding, development and nursery grounds for many fish species (Blaber, 2013; Campos et al., 2015; Elliott et al., 2007; Whitfield, 2017). In these complex ecosystems, embodying the transition between coastal and terrestrial environments, food webs can be supported by the large variety of estuarine primary producers or by organic matter derived from adjacent coastal and riverine environments (Choy et al., 2009; Selleslagh et al., 2015). Knowledge of the relative contribution of autotrophic sources to a given food web is fundamental to understanding the relationship between consumers and primary producers (Deines et al., 2015). Moreover, it is essential to have a temporal and spatial understanding of the autotrophic sources that support secondary production to develop effective management policies in dynamic ecotones (Melville and Connolly, 2005). The lack of knowledge regarding the functioning of these ecosystems, some highly anthropised, is expected to be a challenge for their conservation, raising a need for holistic approaches addressing the complexity of their dynamics (Crowe and Frid, 2015).

Stable isotope compositions of carbon ( $\delta^{13}$ C) and nitrogen ( $\delta^{15}$ N) are widely used to depict food web structure, trophic niche of coastal and marine organisms (Faye et al., 2011; Abrantes et al., 2014; Schalk et al., 2017), fishing impacts on the food webs (Funes et al., 2019) and connectivity between areas (Carlier et al., 2015; Claudino et al., 2015). Since  $\delta^{13}$ C values differ significantly among some primary producers (*e.g.*, mangrove trees, marine macroalgae and microphytobenthos), carbon isotope compositions can provide valuable information on the organic matter origin supporting organisms (Peterson and Fry, 1987). In contrast,  $\delta^{15}$ N values indicate the relative trophic position of the individuals within the food web (Post, 2002). Therefore, Stable Isotope Analyses (SIA) can help reconstruct trophic interactions within a system and determine the feeding ground for a wide range of organisms (Fry, 2006; Herzka, 2005).

SIA contributed to deepening the understanding of coastal and marine ecosystem functioning worldwide (Mancinelli and Vizzini, 2015; Kurle and McWhorter, 2017). However, studies characterising the functioning of tropical coastal ecosystems are scarce (Giarrizzo et al., 2011; Pereira et al., 2020). These areas have been understudied despite beeing subject to rapid human population growth, poor marine spatial planning and weak mitigation of anthropogenic impacts (Blaber and Barletta, 2016). Thereby, tropical Small-Scale fisheries (SSFs), responsible for the source of income and food of many coastal nations, are likely being threatened by those changes (Lira et al., 2021a; Wenger et al., 2017).

The Northeastern Brazil coast comprises a vast area and a myriad of habitats exploited by several SSFs. However, studies characterising the functioning of tropical coastal ecosystems are scarce. Except for the studies published by Lira et al. (2021b) and (Pereira et al., 2020), those available are monospecific (Gonzalez et al., 2019; Soares et al. 2020, Pelage et al. 2021) or only focus on the relative importance of basal food sources to macroconsumers (Claudino et al., 2015).

Located in the Northeastern region of Brazil, the Santa Cruz Channel (SCC) encompasses the largest estuarine complex of the Pernambuco state. The SCC region constitutes the main fishing hub of the state, providing an essential source of income and food for the surrounding communities (Quinamo, 2006). In addition, the SCC is impacted by various anthropic activities (Pelage et al., 2019; Justino et al., 2021). The SCC is

composed of a mosaic of coastal habitats (mangrove and coral reefs), and its geomorphology provides high connectivity between them (Guimarães et al., 2010; Pelage et al., 2021b). Thereby, SCC exhibits higher biodiversity than the surrounding estuaries (Merigot et al., 2017; Silva-Júnior et al., 2017) due to the intricate migratory patterns of many species moving through the interconnected habitats (Vasconcelos Filho et al., 2003). These peculiarities make the region an appropriate model system of a complex tropical estuarine ecotone with high connectivity.

The study investigates the food web structure of a complex tropical estuarine ecotone constituting a key habitat for commercial species. For this purpose, we propose to 1) assess the spatiotemporal variations of isotope compositions of basal food sources, invertebrates, and fishes and 2) trace the origin of the organic matter sources supporting SCC fishes food webs according to their feeding habit.

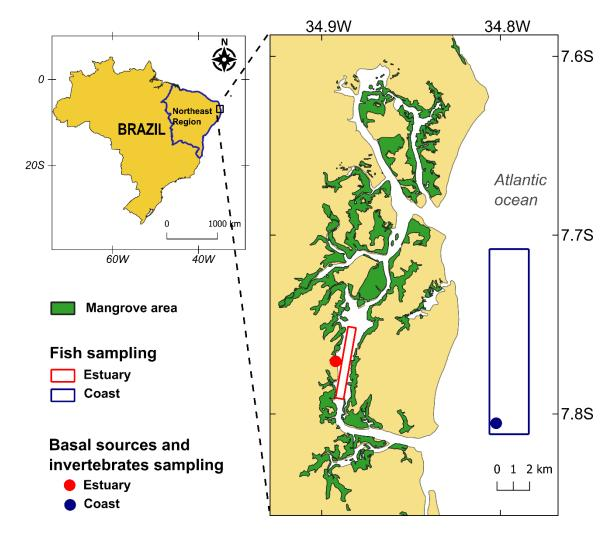
# 2. MATERIALS AND METHODS

## 2.1. Study area

The Santa Cruz Channel (SCC) is located in the tropical Southwestern Atlantic. The estuarine environment of the SCC is flooded by seawater and connected with the Atlantic Ocean by the Catuama and Orange entrances (Fig. 1). In this estuary, water temperature ranges between 25°C and 31°C and the salinity between 18 and 34 (Macedo et al., 1998). The river discharges are the main source of nutrients, followed by sediment resuspension, mangrove litter, waste input, terrestrial runoff and atmospheric input (Flores Montes et al., 1998).

In the adjacent coastal environment of SCC, discontinuous sandstone ridges, reefs, and sandbanks near the north (Catuama) and south (Orange) inlets form a semi-open elongated lagoon-like coastal environment (Fig. 1). This configuration leads to limited water exchange between the SCC and offshore ecosystems (Medeiros and Kjerfve, 1993). In this adjacent coastal area, the water temperature varies between 27 and 31°C (Manso et al., 2003), and the mean salinity is 31.2 (Gonzalez et al., 2019). The adjacent coastal area is delimited by a reef barrier parallel to the coast, 4 km from the ocean beach (Kempf, 1970).

The major freshwater inflow comes from the northern part of the SCC system (94% during the dry period and 70% during the wet period) (Medeiros et al., 2001). In general, the water flow is directed towards the two inlets from the middle of the channel. However, in periods of higher freshwater inflow from the rivers and during neap tides, the channel has a residual circulation towards the northern entrance. On the other hand, during periods of lower freshwater input, water masses from the marine environment enter through the northern entrance but not through the southern entrance (Medeiros et al., 2001). The combined flow of the rivers feeding the Santa Cruz Channel varies from 1 m<sup>3</sup>s-1 in dry periods to 56m<sup>3</sup>s-1 in wet periods (Medeiros and Kjerfve, 1993). The SCC is part of the Marine Protected Area of Santa Cruz (Northeastern Brazil). The area is highly impacted by industrial effluents, shrimp farming and fishing activity (Gondim et al., 2015; Guimarães et al., 2010; Pelage et al., 2019).



**Fig. 1.** Study area and location of the sampling sites in the estuary and coast of the Santa Cruz Channel, Pernambuco, Brazil.

# 2.2. Data collection

Food web components were sampled during the dry (February and March) and rainy (August and September) seasons of 2015 in the SCC estuarine and adjacent coastal environments. They comprised different sources of organic matter and consumers within the food web. The main basal food sources available in the system comprehended particulate organic matter suspended in the water column (POM) and in the sediment (SOM), mangrove leaves, seagrass (*Halodule wrightii*), microphytobenthos (i.e. benthonic microalgae) and macroalgae (*Ulva sp*). The mangrove, macroalgae and seagrass were manually collected at low tide.

The microphytobenthos was sampled from the sediment surface at low tide and extracted in the laboratory, following the adapted methodology of Riera et al. (1996): sediment samples (2 mm deep) were placed into clear plastic pans and recovered by a nylon screen (63  $\mu$ m mesh), then a 2 mm thick layer of combusted sand was deposited in the nylon screen. The pans remained under the natural light until the first dense brown mats appeared on the surface (usually between 4 to 6 h). The dense brown mat was removed and filtered on 47 mm pre-combusted GF-3 filters. The POM was obtained by filtering between 0.5 to 1 L of water through a 63  $\mu$ m mesh to remove zooplankton and detritus, and the remaining suspended matter was collected on 47 mm pre-combusted GF-3 filters. The SOM was collected with a tube core (2 cm diameter), and 2 mm of surface sediment was removed for analysis.

Samples of oyster (Crassostrea rhizophorae), zooplankton (copepods), macrocrustaceans (crab and shrimp) and fish species were collected to represent the consumers. Consumer species were selected according to their ecological role and commercial value (Table1).

The zooplankton was sampled with a plankton net (300  $\mu$ m mesh) hauled horizontally for 10 minutes at the subsurface. In the estuary, fishes and shrimps were captured with seine (10 mm mesh) and block nets (50 mm mesh) and, in the coast, with gill nets (25, 30 and 40 mm of mesh size) and fixed traps (70 mm mesh). The crabs and oysters were sampled manually. Samples were preserved on ice and transported to the laboratory, where they were processed. Fishes (standard length - cm), oysters and crustaceans (shell width - cm) were measured to the nearest mm.

**Table 1**. Ecological and economic importance for compartments captured in the Itapissuma/Itamaracá Complex. Functional guild: ES, estuarine species; MM, marine migrants; MS, marine stragglers; Trophic guild: HV, herbivore; DV, detritivore; OV, omnivore; PV, piscivore; ZB, zoobenthivore; ZP, zooplanktivore; IR, relative importance based on the abundance and frequency of species: 1, abundant and frequent; 2, abundant and infrequent; 4, less abundant and infrequent. \*Ecological role information obtained by (Ferreira et al., 2019); (Lira et al., 2021b); (Gonzalez et al., 2019). \*\*Economic role information obtained by (ESTATPESCA, 2006; Lira et al., 2010). (-) represents the absence of information about the group. (-) This group does not occur in this environment.

		Ecologica	l role		Economic role		
Group/species	Trophic guild*	Functional guild*	Abund an freque	d	Use/trade**	Economic importance**	
			Estuary	Coast			
Crassostrea rhizophorae	ZP	ES	-	-	Commercial	Yes	
Copepoda	-	-	-	-	-	-	
Callinectes danae	OV	MS	-	-	Bycatch/Commercial	Yes	
Farfantepenaeus subtilis	OV	MM	-	-	Commercial	Yes	
Sparisoma axillare	HV	MS	4	4	Bycatch/Commercial	Yes	
Gobionellus oceanicus	DV	ES	1		Bycatch	No	
Gobionellus stomatus	DV	ES	1		Bycatch	No	
Mugil curema	DV	MM	2	4	Commercial	Yes	
Atherinella brasiliensis	OV	ES	4		Bycatch	No	
Achirus lineatus	ZB	ES	4		Bycatch	No	
Citharichthys spilopterus	ZB	MM	4		Bycatch	No	
Diapterus auratus	ZB	MM	2	2	Bycatch/Commercial	Yes	
Eucinostomus argenteus	ZB	MM	1	4	Bycatch/Commercial	Yes	
Lutjanus analis	ZB	MS	4	4	Commercial	Yes	
Micropogonias furnieri	OV	MS	-	-	Commercial	Yes	
Opisthonema oglinum	ZP	MS	4	2	Commercial	Yes	
Bairdiella ronchus	ZB	MM	4		Bycatch/Commercial	Yes	
Caranx hippos	PV	MS	4	2	Commercial	Yes	
Centropomus parallelus	PV	MM	4		Commercial	Yes	
Centropomus undecimalis	PV	MM	4	4	Commercial	Yes	

## **2.3.** Stable isotope analysis (SIA)

Samples were processed following Garcia et al. (2007) protocol. The dorsal muscle tissue of fish specimens, the oysters' adductor muscles, and the abdomen muscle tissue of shrimps and crabs were extracted. For the zooplankton, several entire organisms of the subclass Copepoda were manually selected and gathered for SIA. All samples were oven-dried at 60 °C for 48 h. Dried samples were ground to a fine powder with a mortar and pestle, then stored in clean Eppendorf tubes. Samples of POM, SOM and zooplankton, were duplicated. One of the samples was acidified to remove all carbonates (Ryba and Burgess, 2002), whereas a raw sample was analysed for the measurement of

 $\delta^{15}$ N values to avoid any bias of acidification on  $\delta^{15}$ N values (Pinnegar and Polunin, 1999).

Carbon and nitrogen isotope compositions were determined considering a CN analyser (Flash 2000, Thermo Scientific) interfaced with an isotope ratio mass spectrometer (Delta V Plus with a Conflo IV interface, Thermo Scientific). The results are expressed in the delta notation as deviations from standards (Vienna Pee Dee Belemnite for  $\delta^{13}$ C, N2 in the air for  $\delta^{15}$ N) with  $\delta X = [(Rsample/Rstandard) - 1] * 1000$ , where X is <sup>13</sup>C, or <sup>15</sup>N and R is the corresponding ratio, <sup>13</sup>C/<sup>12</sup>C or <sup>15</sup>N/<sup>14</sup>N.

Reference materials of known  $\delta^{15}N$  and  $\delta^{13}C$  were analysed: USGS61, USGS62 and USGS63. The recommended values of the standards were reproduced within the confidence limits. The analytical precision, based on the standard deviation of repeated measurements of an internal laboratory standard (Thermo Acetanilide), was  $\pm 0.07\%$  for  $\delta^{15}N$  and  $\pm 0.11\%$  for  $\delta^{13}C$ .

# 2.4. Data analysis

#### 2.4.1. Spatiotemporal variability

Carbon and nitrogen isotope compositions of basal food sources and consumers were represented on boxplots to investigate seasonal (dry and rainy seasons) and spatial (estuary and coastal environments) variability. Non-parametric Mann-Whitney tests were performed to verify spatiotemporal differences in isotopic compositions. Fish sizes differences between the coast and the estuary were also investigated with Mann-Whitney tests. Moreover, fish were divided into trophic guilds (herbivores, detritivores, zoobenthivores, omnivores, zooplanktivores and piscivores) according to Elliott et al. (2007) (see Ferreira et al (2019) for species guild assignment according to literature). The seasonal differences of the carbon and nitrogen isotope compositions were tested for each guild in each environment. The tests results were shown on the boxplots. Kruskal-Wallis and Dunn post hoc tests were performed to investigate differences in carbon isotope compositions between guilds for each season and environment.

#### 2.4.2. Organic matter supporting fish food

As fish feeding habits can influence the incorporation of organic matter into food webs, Kruskal-Wallis and Dunn post hoc tests were performed to investigate differences in isotope compositions between guilds for each season and environment. Bayesian stable isotope mixing models were built using the MixSiar package (Stock and Semmens, 2018) to investigate the origin of the organic matter supporting fish food webs. These models were only run in the estuary since estuarine food webs can be supported by the large variety of estuarine primary producers or by organic matter derived from adjacent coastal and riverine environments (Choy et al., 2009; Selleslagh et al., 2015). MixSiar allows the inclusion of a covariate to understand better the variance among both consumer and source tracer values without the need to perform separate models (Stock and Semmens, 2018). We chose to add the factor "season" for both the fish and the basal sources to obtain the contributions of each source during the dry and the rainy season.

Mixing models are highly influenced by selecting a proper trophic enrichment factor (TEF) (Parnell et al., 2010). The TEF consists of isotopic fractionation from source to consumer (Post, 2002) and varies with diet and habitat (Bunn et al., 2013). The input data for the model were the carbon and nitrogen isotopic compositions of fish, the respective means and standard deviations of basal sources for a given season, and the TEF.

A model for second-level consumers (zooplanktivorous, zoobenthivorous, and piscivorous fish) was elaborated after checking that these three guilds did not differ in isotopic compositions (nitrogen and carbon). We applied an appropriate TEF to identify basal sources (primary producers) supporting second-degree consumers inhabiting in

estuaries:  $2.0 \pm 0.6\%$  and  $5.6 \pm 1.5\%$  for  $\delta^{13}$ C and  $\delta^{15}$ N, respectively (see Kostecki et al., 2012; Selleslagh et al., 2015)

We built another model for detritivorous fish using a TEF of  $1.0 \pm 0.6\%$  and  $2.5 \pm 1.5\%$  for  $\delta^{13}$ C and  $\delta^{15}$ N, respectively adequated for the isotopic discrimination between primary consumers and primary producers (see Kostecki et al., 2012; Selleslagh et al., 2015). As few herbivorous fish were sampled, no model was run for this guild.

The isotopic compositions of the sources after application of the TEF and the isotope compositions of the consumers were represented on dual plots to verify a geometric prerequisite for the execution of Mixsiar. The mixing models were only run when the consumer isotope compositions were within the mixing polygon bounded by the basal source isotopic compositions representing the trophic limits of the system (Phillips and Gregg, 2003).

Mixing models can also be biased when too many sources allow a single solution. To overcome this problem, sources can be removed (by selecting those most relevant to the system) or combined when ecologically relevant (Phillips et al., 2014). Due to many sources in our models, we combined the POM and SOM into a single source in the estuary and on the coast. Our objective was to determine the origin of organic matter; this simplification, which provides more precise results, should not unduly bias our results.

#### **3. RESULTS**

#### 3.1. Spatiotemporal variability

Carbon and nitrogen isotope compositions were determined for five basal sources, four invertebrates, and 16 fish species in the Santa Cruz Channel (Table 2). A total of 200 samples were analysed from the estuarine (fish = 78, invertebrate = 24, basal source = 34) and the coastal environments (fish = 43, invertebrate = 9, basal source = 12) (see Table 2).

10

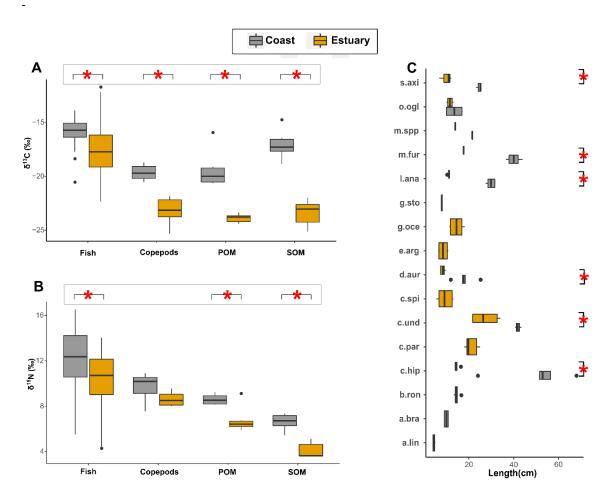
A wide range of carbon and nitrogen isotope compositions was measured in both environments (Table 2). In the estuary, the overall  $\delta^{13}$ C of the community ranged from – 26.1 ‰ (*Rhizophora mangle*) to -11.7‰ (*Gobionellus oceanicus*), while the  $\delta^{15}$ N varied from 1.10‰ (*Rhizophora mangle*) to 14.00‰ (*Bairdiella ronchus*) (Table 2). In contrast, the coastal environment had a lower variability in  $\delta^{13}$ C, ranging from -20.62‰ (POM) to -13.9‰ (*Mugil curema*), and  $\delta^{15}$ N ranging from 6.1‰ (SOM) to 16.5‰ (*Micropogonias furnieri*).

**Table 2.** Samples code ,mean (±Standard Deviation) values of stable isotope compositions of carbon ( $\delta^{13}$ C) and nitrogen ( $\delta^{15}$ N) and sample number (n) of basal food sources and consumers from the Santa Cruz Channel, Northeastern Brazil, during dry and rainy seasons.

		Estuary						Coast					
			<u>Dry</u>			Rainy			Dry		-	Rainy	
Group/species		δ <sup>13</sup> C (‰)	δ <sup>15</sup> N (‰)	n	δ <sup>13</sup> C (‰)	δ <sup>15</sup> N (‰)	n	δ <sup>13</sup> C (‰)	δ <sup>15</sup> N (‰)	n	δ <sup>13</sup> C (‰)	δ <sup>15</sup> N (‰)	n
Basal sources													
Particulate organic matter	POM	-24.1±0.4	7.2±1.7	3	-23.2±0.3	6.4±0.3	3	-20.5±0.1	8.2±0.1	3	-18.2±2.0	9.0±0.2	3
Sedimentary organic matter	SOM	-24.0±3.0	5.0±0.3	3	-24.1±1.0	3.6±0.1	3	-18.0±0.7	6.1±0.6	3	-16.1±1.2	7.1±0.4	3
Microphytobenthos	m.fit	-20.3±0.2	3.9±0.0	3	-19.6±2.8	2.7±0.4	3						
Rhizophora mangle	r.man	-26.1±0.6	3.9±0.5	6	-28.3±0.9	2.7±1.9	6						
Ulva sp.	ulva	-23.4±0.4	8.9±0.2	3	-23.0±0.4	6.3±0.2	3						
Seagrass		-18.4±0.1	-1.2±0.3	3	-16.5±0.3	1.5±0.5	3						
Invertebrate													
Crassostrea rhizophorae	c.rhi	-23.0±0.2	7.6±0.4	3	-22.5±0.1	8.3±0.2	3						
Pelagic copepods	cop	-24.2±1.0	8.1±0.1	3	-22.2±0.6	9.2±0.4	3	-19.9±0.8	10.7±0.2	3	-19.4±0.7	8.8±1.2	3
Callinectes danae	c.dan	-17.1±1.3	8.5±0.5	3	-16.7±0.6	10.4±0.9	3						
Farfantepenaeus subtilis	f.sub	-16.4±0.6	8.0±0.1	3	-19.5±0.1	10.1±0.1	3						
Fish													
Herbivores													

Sparisoma axillare	s.axi				-21.1±0.1	10.8±0.5		-16.2±0.0	12.4±0.2	3	-16.9±0.7	6.1±0.7	3
Detritivores													
Gobionellus oceanicus	g.oce	-12.2±0.6	5.8±0.2	3	-16.2±0.5	7.1±0.7	3						
Gobionellus stomatus	g.sto	-13.4±0.5	4.5±0.3	3	-14.9±0.8	7.5±0.8	3						
Mugil curema	m.spp				-14.7±0.8	7.7±0.4	3				-14.6±0.9	8.7±1.8	3
Omnivores													
Atherinella brasiliensis	a.bra							-14.9±0.4	15.2±0.2	3	-14.8±0.2	15.1±0.2	3
Zoobenthivores													
Achirus lineatus	a.lin	-18.0±0.9	9.6±0.6	3	-19.2±1.0	8.9±1.2	3						
Bairdiella ronchus	b.ron	-19.7±0.3	12.9±0.3	3	-19.6±1.1	13.8±0.2	3						
Citharichthys spilopterus	c.spi	-17.8±0.5	10.4±0.8	3	-16.7±0.5	10.4±0.4	3						
Diapterus auratus	d.aur	-17.6±1.6	9.7±1.2	3	-19.3±0.9	9.7±2.2	3	-18.1±2.5	11.7±1.3	3	-16.5±1.1	13.1±1.1	3
Eucinostomus argenteus	e.arg	-16.17±1.31	9.48±0.44	3	-17.05±0.34	11.56±0.85	3						
Lutjanus analis	l.ana	-16.6±1.1	10.4±0.6	3	-18.4±1.1	12.7±0.5	3	-14.9±0.8	9.6±0.7	3	-15.5±0.3	10.7±0.7	3
Micropogonias furnieri	m.fur	-19.5±0.1	11.8±0.6	3			3	-15.7±0.3	16.0±0.7	3	-15.3±1.3	14.3±0.5	3
Zooplanktivores													
Opisthonema oglinum	o.ogl	-17.4±2.4	12.0±1.1	3	-18.2±1.9	12.1±0.5	3	-16.4±0.2	10.4±0.3	3	-16.5±0.3	12.2±0.3	3
Piscivores													
								1					

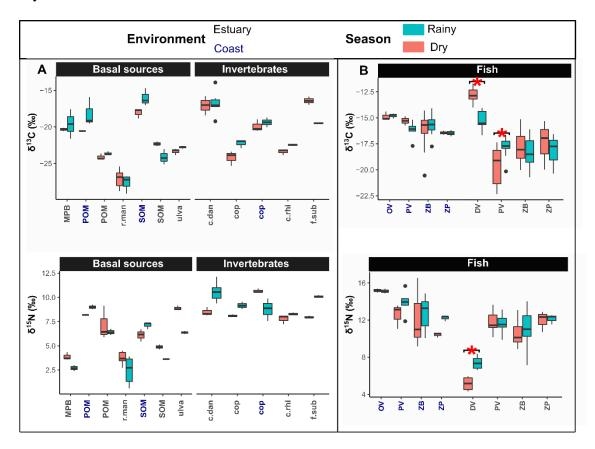
Caranx hippos	c.hip	-18.5	11.1	1	-17.7±1.0	11.7±0.4	3	-15.3±0.4	12.6±1.3	3	-16.0±0.2	13.1±1.7	3
Centropomus parallelus	c.par	-22.5±2.1	13.1±0.5	3	-18.1±0.5	10.9±0.5	3						
Centropomus undecimalis	c.und	-19.5±2.8	11.1±1.2	3	-17.5±0.7	11.9±0.8	3				-16.4±1.2	14.4±1.1	3



**Fig. 2.** Spatial variability of A) carbon compositions of fish copepods, POM and SOM, B) carbon compositions of fish copepods, POM and SOM, and C) fish sizes in the estuary and adjacent coastal area of the SCC. Fish species acronyms are defined in Table 2. The red arterisks indicate the significant differences between estuary and coast (Mann-Whitney tests).

Spatial differences in isotopic compositions were observed (Fig. 2). The carbon isotopic compositions of fish, copepods, POM and SOM, were significantly higher on the coast than in the estuary (Fig. 2A). Similarly, the nitrogen isotopic compositions of fish, POM and SOM were significantly higher on the coast (Fig. 2B). Most of the fishes sampled in both environments exhibited a larger size at the coast than in the estuary (Fig. 2C).

No seasonal patterns were observed for basal sources or invertebrates in terms of carbon and nitrogen isotopic compositions (Fig. 3). Conversely, the isotopic compositions of detritivorous fish varied seasonally. During the dry season, detritivores exhibited higher  $\delta^{13}$ C values and lower  $\delta^{15}$ N values. Piscivore fish had lower  $\delta^{13}$ C values during the dry season.



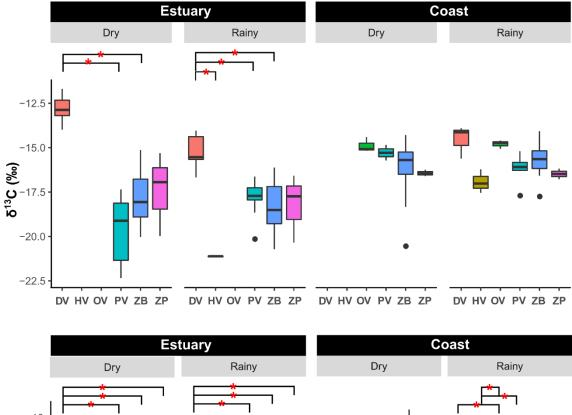
**Fig. 3.** Seasonal variability of A) carbon and nitrogen compositions of basal sources and invertebrates, B) carbon and nitrogen compositions of fish guilds in the estuary (with black font) and adjacent coastal area

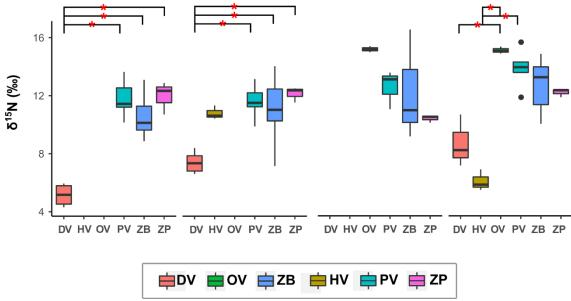
(with blue font) of the SCC. Species acronyms are defined in Table 2. Trophic guild: HV, herbivore; DV, detritivore; OV, omnivore; PV, piscivore; ZB, zoobenthivore; ZP, zooplanktivore. The red arterisks indicate the significant differences between seasons (Mann-Whitney tests).

#### **3.2.** Organic matter supporting fish food webs

In the estuary,  $\delta^{13}$ C and  $\delta^{15}$ N values varied significantly according to trophic guilds (p < 0.05) (Fig. 4). In both seasons, there were no significant differences between piscivores, herbivores, zooplanktivores and zoobenthivores (Dunn's test, p > 0.05 for each season) in terms of  $\delta^{13}$ C and  $\delta^{15}$ N values. However, detritivores exhibited higher  $\delta^{13}$ C and lower  $\delta^{15}$ N values than the other guilds (Dunn's test, p < 0.05) during both seasons. The differences between detritivores and the other guild were exacerbated during the dry season for  $\delta^{13}$ C and  $\delta^{15}$ N values.

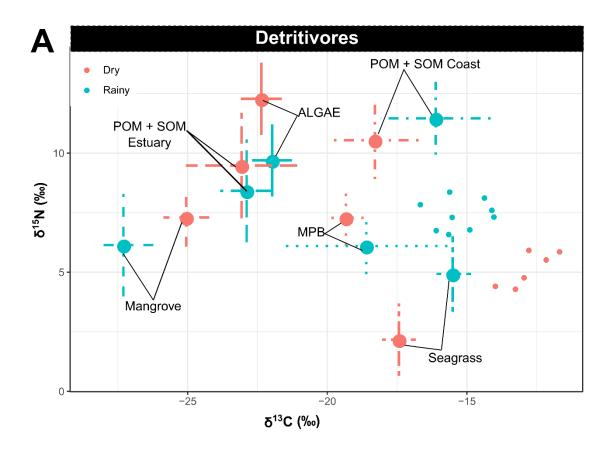
On the coast, during both the dry and rainy seasons, there was no difference in carbon isotopic compositions between the guilds. However, there were differences in nitrogen isotopic compositions. Detritivores showed lower  $\delta^{15}N$  values than omnivores, while herbivores exhibited significantly lower  $\delta^{15}N$  values than piscivores and omnivores during the rainy season.





**Fig. 4.** Differences of carbon and nitrogen compositions between fish guilds in the estuary and adjacent coastal area of the SCC during the dry and rainy seasons. Trophic guild: HV, herbivore; DV, detritivore; OV, omnivore; PV, piscivore; ZB, zoobenthivore; ZP, zooplanktivore. The red arterisks indicate the significant differences between guilds (Dunn's tests).

In both seasons, several estuarine basal sources showed overlapping isotopic compositions (Fig. 5). Indeed, the isotopic compositions of macroalgae were similar to those of estuarine POM+ SOM in both seasons, and seagrasses showed isotopic compositions close to those of microphytobenthos in the rainy season. During both seasons, most of the detritivorous fish isotopes compositions displayed on the dual plot were outside the mixing polygon delimited by the basal sources. This pattern suggests that the selected sources were not appropriate to adequately describe the organic matter that supports detritivores diet. Thus, the MixSiar model was run only for the zoobenthivorous/piscivorous/Zooplanktivorous (ZB/PV/ZP) fishes whose isotopic compositions were within the polygon.



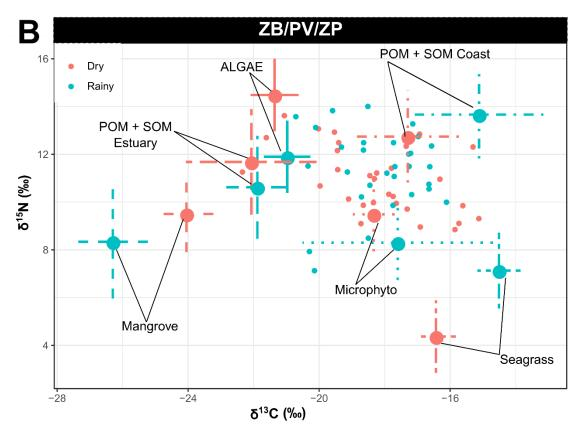
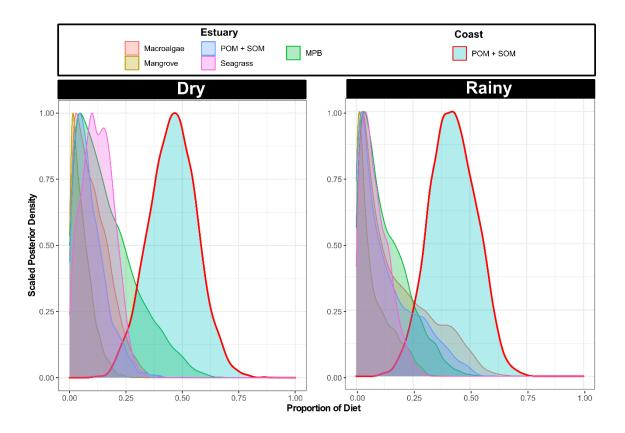


Fig. 5. Dual plots of the sources (represented by the squares and whiskers showing mean values  $\pm$  SD of the  $\delta^{13}$ C and  $\delta^{15}$ N) and the consumers (represented by the points) after applying the trophic enrichment factor to the basal sources A) for the detritivores and B) The Zoobenthivorous / Zooplanktivores and Piscivores. (ZB/PV/ZP). SOM: Sedimentary organic matter; POM: Particulate organic matter; mangrove: mangrove leaves; MPB: microphytobenthos.

In both seasons, the coastal SOM+POM was the source with the largest contribution, accounting for more than 40% of the ZB/PV/ZP fishes diet, while the mangrove contribution was low (6/7%) (Fig. 6). During the dry season, the contribution of the SOM+POM from the coast was slightly higher (46%) than in the rainy season(43%). Moreover, the contribution of the POM+SOM of the estuary was slightly lower during the dry season(9%) than during the rainy season(13%).



**Fig. 6.** Density plots representing the seasonal proportion of the basal sources in the diet of ZB/ZP/PV fish at the Santa Cruz Channel. SOM: Sedimentary organic matter; POM: Particulate organic matter; mangrove: mangrove leaves; MPB: microphytobenthos.

#### 4. DISCUSSION

# 4.1. A spatiotemporal dynamic shaped by SCC morphology

A wide range of isotopic compositions was observed in both estuarine and coastal environments, but  $\delta^{13}$ C and  $\delta^{15}$ N composition showed greater variability in the estuarine part of the SCC. This estuarine heterogeneity was expected and is probably induced by the balance between marine and freshwater inputs (Warry et al., 2016), which results in a wide variety of primary producers and sources of organic matter from terrestrial, estuarine, and marine systems (Selleslagh et al., 2015). The morphology of the SCC intensifies the heterogeneity potential, as the two entrances to the sea provide strong mixing between riverine and marine inputs, resulting in a great diversity of habitats and food resources (Mérigot et al., 2017).

Most of the sampled fish species occurred in both estuarine and coastal environments. These species undertake ontogenetic migrations and depend on the estuary as a feeding ground and/or a nursery for their juveniles (Pelage et al., 2021a). Indeed, SCC morphological characteristics promote a fish assemblage consisting primarily of species that migrate between the estuary and the coastal zone, feeding on different grounds (Ferreira et al., 2019). The fish exhibited higher carbon and nitrogen compositions values and larger body sizes on the coast than in the estuary, suggesting that fish in both environments use different basal sources and prey on other trophic levels.

The lack of seasonal differences in basal sources signatures could also be related to the SCC geomorphology and hydrology. Since the SCC is a large estuary affected by an important discharge of organic matter from different rivers (CPRH, 2003), it does not have the same marked seasonality observed in small tropical estuaries. In such ecotones, freshwater inputs are intermittent, and seasonal nutrient inputs from terrestrial systems are favoured and have a greater effect on the isotopic compositions of organic matter (Abrantes et al., 2015). In this study, the lack of seasonal differences in invertebrate  $\delta^{13}$ C values is consistent with that hypothesis.

However, fishes exhibited seasonal differences. Detritivores showed higher  $\delta^{13}$ C values and lower  $\delta^{15}$ N values of detritivores during the dry season, suggesting a seasonal shift in their diet. As detritivores depend on organic detritus available in the estuary, seasonal changes are expected to have a greater impact on this guild than others (Abrantes et al., 2013; Lin et al., 2007). This result supports the hypothesis that this guild, which is usually dominant in abundance in estuaries, is the most likely to integrate and be affected by seasonal changes, including those caused by humans (Baptista et al., 2015).

# 4.2. Organic matter sources supporting fish food webs

On the coast, the differences in isotopic composition between fish guilds were exclusively for nitrogen, confirming that the trophic level of detritivores and herbivores is lower than that of second-degree consumers. Conversely, estuarine fish showed differences between guilds in their  $\delta^{13}$ C and  $\delta^{15}$ N values during both seasons, suggesting that different sources of organic matter support fish food webs. Therefore, tracing the origin of organic matter for estuarine fish food webs using Bayesian models was important to illustrate the complexity of trophic pathways in the SCC.

Bayesian models allowed the distinction between coastal and estuarine sources. Despite the need for careful parameterisation, this analysis remains the best method for quantifying the relative contributions of sources to a diet (Parnell et al., 2010). As the selected TEF was measured in the laboratory for second-level consumers living in estuaries (Kostecki et al., 2012), our results should adequately reflect the relative contribution of coastal and estuarine sources. Mixing models lack accuracy in environments where several sources have overlapping isotopic compositions, typically in estuaries (Phillips et al., 2014). Nevertheless, as we aimed to investigate the origin of organic matter supporting food webs, uncertainties in distinguishing the contribution of overlapping estuarine sources are not an issue.

After the TEF was applied, detritus-feeding fish were not found in the polygon that is supposed to delineate the trophic boundaries of the system (Phillips et al., 2014). This hampered the execution of the model and signalled the non-inclusion of a source with high  $\delta^{13}$ C values, essential for supporting detritivore food webs in the SCC. This missing source could be derived from terrestrial primary producers. For instance, terrestrial C4 plants have enriched carbon, and the importance of terrestrial producers for detritus feeders has already been reported in other tropical estuaries (Abrantes et al., 2014, 2013; Prado et al., 2020).

In this highly anthropised ecotone, there is a need to further explore the trophic pathways of detritivores for management purposes. The integration of terrestrial inputs into the food webs of detritus feeders may allow polluted effluents to affect fisheries' resources. In particular, the SCC has suffered from mercury contamination since the mid-60s (Albuquerque et al., 2019). In addition, high microplastic contamination was observed for detritivorous fish sampled in the SCC (Justino et al., 2021). Within the mosaic of connected habitats forming the SCC, the contribution of terrestrial inputs to fish diets could promote a greater spatial extent of the impact of estuarine anthropogenic activities. For instance, the detritivore *M. curema* contributes to coastal fisheries yields and is an essential source of protein for coastal predators (Pelage et al., 2021a). In this regard, the ingestion of contaminated terrestrial detritus by *M. curema* could affect coastal food webs and fisheries.

This study highlighted the importance of coastal organic matter contribution for zoobenthivorous, piscivorous, and zooplanktivorous fish (Gonzalez et al., 2019; Pelage et al., 2021b). The predominance of coastal sources was already observed for the zoobenthivorous fish E. argenteus (Pelage et al., 2021b). Indeed, most of the nondetritivorous species are migratory. Nevertheless, the individuals sampled are likely to feed in the estuary since their juveniles reside there and their adults are not found in the estuary (Centropomidae, Carangidae) or use it as a feeding ground (Gerreidae) (Gonzalez, 2021; Gonzalez et al., 2019; Ramos et al., 2016). Although the high contribution of coastal organic matter may have been enhanced by migration, this pattern is more likely induced by marine intrusion facilitated by the morphology of the SCC. Methods using only stable isotopes cannot separate the effect of fish movements from marine intrusion. However, coastal organic matter can support estuarine food webs, and marine intrusion can even affect resident organisms with limited mobility (Selleslagh et al., 2015). Estuarine sources also contributed significantly, especially during the rainy season, indicating that species inhabiting the SCC estuary use a mixture of organic matter from several environments.

#### **5. CONCLUSION**

This study provides a better understanding of food webs in a tropical ecotone where several anthropogenic activities coexist (fisheries, industries, agriculture). It highlighted that habitat connectivity, which offers the possibility to diversify niches and enhance biodiversity, could also facilitate the incorporation of terrestrial and coastal inputs into estuarine fish food webs. Therefore, an efficient management plan of highly connected systems should focus on mitigating anthropogenic impacts in all interconnected habitats.

# 6. ACKNOWLEDGEMENTS

The second author thanks the Coordenação de Aperfeiçoamento de Pessoal de Nível

Superior (CAPES) for the graduate scholarship and CNPq (Conselho Nacional de

Desenvolvimento Científico) for the Sandwich Ph.D. scholarship. We thank the

members of BIOIMPACT Laboratory for their efforts on field campaigns and sampling

procedures.. This article is a contribution to the LMI TAPIOCA

(https://www.tapioca.ird.fr). This work was financially supported by CAPES-

COFECUB (Process 88881.142689/2017-01), CNPq and Instituto Nacional de Ciência

e Tecnologia - Ambientes Marinhos Tropicais (CNPq Process 565054).

#### 7. REFERENCES

Abrantes, K.G., Barnett, A., Baker, R., Sheaves, M., 2015. Habitat-specific food webs and trophic interactions supporting coastal-dependent fishery species: an Australian case study. Rev Fish Biol Fisheries 25, 337–363. https://doi.org/10.1007/s11160-015-9385-y

Abrantes, K.G., Barnett, A., Bouillon, S., 2014. Stable isotope-based community metrics as a tool to identify patterns in food web structure in east A frican estuaries. Functional ecology 28, 270–282.

Abrantes, K.G., Barnett, A., Marwick, T.R., Bouillon, S., 2013. Importance of terrestrial subsidies for estuarine food webs in contrasting East African catchments. Ecosphere 4, 1–33.

Albuquerque, P.T., Frédou, T., Arruda, G.N., Silva Filho, C.A., Nascimento, A.F., da Silva, M.J., De França, E.J., 2019. Tracking Hg historical inputs by Pb-210 geochronology for the Itapessoca

Estuarine Complex, Pernambuco, Brazil. Journal of Radioanalytical and Nuclear Chemistry 321, 875–883.

Baptista, J., Martinho, F., Nyitrai, D., Pardal, M.A., Dolbeth, M., 2015. Long-term functional changes in an estuarine fish assemblage. Marine Pollution Bulletin 97, 125–134.

Blaber, S.J.M., 2013. Fishes and fisheries in tropical estuaries: the last 10 years. Estuarine, Coastal and Shelf Science 135, 57–65.

Blaber, S.J.M., Barletta, M., 2016. A review of estuarine fish research in South America: what has been achieved and what is the future for sustainability and conservation? Journal of Fish Biology 89, 537–568.

Bunn, S.E., Leigh, C., Jardine, T.D., 2013. Diet-tissue fractionation of  $\delta$ 15N by consumers from streams and rivers. Limnology and Oceanography 58, 765–773.

Campos, D.M. de A.R., Silva, A.F. da, Sales, N. dos S., Oliveira, R.E.M.C.C., Pessanha, A.L.M., 2015. Trophic relationships among fish assemblages in a mudflat within Brazilian marine protected area. Brazilian Journal of Oceanography 63, 135–146.

Carlier, A., Chauvaud, L., Van Der Geest, M., Le Loc'h, F., Le Duff, M., Vernet, M., Raffray, J., Diakhaté, D., Labrosse, P., Wagué, A., 2015. Trophic connectivity between offshore upwelling and the inshore food web of Banc d'Arguin (Mauritania): New insights from isotopic analysis. Estuarine, Coastal and Shelf Science 165, 149–158.

Choy, E.J., Richard, P., Kim, K.-R., Kang, C.-K., 2009. Quantifying the trophic base for benthic secondary production in the Nakdong River estuary of Korea using stable C and N isotopes. Journal of Experimental Marine Biology and Ecology 382, 18–26.

Claudino, M.C., Pessanha, A.L.M., Araújo, F.G., Garcia, A.M., 2015. Trophic connectivity and basal food sources sustaining tropical aquatic consumers along a mangrove to ocean gradient. Estuarine, Coastal and Shelf Science 167, 45–55.

Costanza, R., De Groot, R., Sutton, P., Van der Ploeg, S., Anderson, S.J., Kubiszewski, I., Farber, S., Turner, R.K., 2014. Changes in the global value of ecosystem services. Global environmental change 26, 152–158.

CPRH, 2003. Diagnóstico socioambiental do litoral norte de Pernambuco. Recife: Agência Estadual do Meio Ambiente.

Crowe, T.P., Frid, C., 2015. Marine ecosystems: human impacts on biodiversity, functioning and services. Cambridge University Press.

De Macedo, S.J., DE JESUS FLORES-MONTES, M., Koening, M.L., CORREIA LINS, I., 1998. Phytoplankton Nyctemeral Variation at the Santa Cruz Channel, Itamaraca-Pernambuco, Brazil. Anais da Academia Brasileira de Ciências 70, 857–871.

Deines, A.M., Bunnell, D.B., Rogers, M.W., Beard, T.D., Taylor, W.W., 2015. A review of the global relationship among freshwater fish, autotrophic activity, and regional climate. Reviews in Fish Biology and Fisheries 25, 323–336.

Elliott, M., Whitfield, A.K., Potter, I.C., Blaber, S.J., Cyrus, D.P., Nordlie, F.G., Harrison, T.D., 2007. The guild approach to categorizing estuarine fish assemblages: a global review. Fish and fisheries 8, 241–268.

ESTATPESCA, 2006. Monitoramento da atividade pesqueira no litoral nordestino– Projeto ESTATPESCA. Tamandaré.

Faye, D., Tito de Morais, L., Raffray, J., Sadio, O., Thiaw, O.T., Le Loc'h, F., 2011. Structure and seasonal variability of fish food webs in an estuarine tropical marine protected area (Senegal): Evidence from stable isotope analysis. Estuarine, Coastal and Shelf Science 92, 607–617. https://doi.org/10.1016/j.ecss.2011.02.017

Ferreira, V., Le Loc'h, F., Ménard, F., Frédou, T., Frédou, F.L., 2019. Composition of the fish fauna in a tropical estuary: the ecological guild approach. Scientia Marina 83, 133. https://doi.org/10.3989/scimar.04855.25a

Flores Montes, M. de J., Macêdo, S.J., Koening, M.L., Correia, I.L., 1998. Variação nictemeral do fitoplâncton e elementos nutrientes no Canal de Santa Cruz, Itamaracá-PE-Brasil. Trabalhos Oceanográficos da Universidade Federal de Pernambuco 26, 13–26.

Fry, B., 2006. Stable isotope ecology. Springer.

Funes, M., Marinao, C., Galván, D.E., 2019. Does trawl fisheries affect the diet of fishes? A stable isotope analysis approach. Isotopes in environmental and health studies 55, 327–343.

Garcia, A.M., Hoeinghaus, D.J., Vieira, J.P., Winemiller, K.O., 2007. Isotopic variation of fishes in freshwater and estuarine zones of a large subtropical coastal lagoon. Estuarine, Coastal and Shelf Science 73, 399–408.

Giarrizzo, T., Schwamborn, R., Saint-Paul, U., 2011. Utilization of carbon sources in a northern Brazilian mangrove ecosystem. Estuarine, Coastal and Shelf Science 95, 447–457.

Gondim, J.E.R.G., Pereira, S.V., Neto, P.J.D., 2015. Análise exploratória dos diferentes impactos antropogênicos nos estuários de Pernambuco (PhD Thesis). Ph. D Thesis. Universidade Federal Rural de Pernambuco, Brasil. unpublished ....

Gonzalez, J.G., 2021. Estuaries as nursery habitats for the horse-eye jack (Caranx latus) in North-Eastern Brazil (PhD Thesis). Université Montpellier; Museu de malacologia (Recife, Brésil).

Gonzalez, J.G., Ménard, F., Le Loc'h, F., Agrelli de Andrade, H., Viana, A.P., Ferreira, V., Frédou, F.L., Lira, A.S., Munaron, J.-M., Frédou, T., 2019. Trophic resource partitioning of two snook fish species (Centropomidae) in tropical estuaries in Brazil as evidenced by stable isotope analysis. Estuarine, Coastal and Shelf Science 226, 106287. https://doi.org/10.1016/j.ecss.2019.106287

Guimarães, A.S., Travassos, P., Souza Filho, P.W.M.E., Gonçalves, F.D., Costa, F., 2010. Impact of aquaculture on mangrove areas in the northern Pernambuco Coast (Brazil) using remote sensing and geographic information system. Aquaculture Research 41, 828–838.

Herzka, S.Z., 2005. Assessing connectivity of estuarine fishes based on stable isotope ratio analysis. Estuarine, Coastal and Shelf Science 64, 58–69.

Justino, A.K., Lenoble, V., Pelage, L., Ferreira, G.V., Passarone, R., Frédou, T., Frédou, F.L., 2021. Microplastic contamination in tropical fishes: An assessment of different feeding habits. Regional Studies in Marine Science 101857.

Kempf, M., 1970. Nota preliminar sobre os fundos costeiros da região de Itamaracá (Norte do Estado de Pernambuco, Brasil). Trabalhos Oceanográficos da Universidade Federal de Pernambuco 9, 95–110.

Kostecki, C., Roussel, J.M., Desroy, N., Roussel, G., Lanshere, J., Le Bris, H., Le Pape, O., 2012. Trophic ecology of juvenile flatfish in a coastal nursery ground: contributions of intertidal primary production and freshwater particulate organic matter. Marine Ecology Progress Series 449, 221–232.

Kurle, C.M., McWhorter, J.K., 2017. Spatial and temporal variability within marine isoscapes: implications for interpreting stable isotope data from marine systems. Marine Ecology Progress Series 568, 31–45.

Lira, A.S., Lucena-Fredou, F., Le Loc'h, F., 2021a. How the fishing effort control and environmental changes affect the sustainability of a tropical shrimp small scale fishery. Fisheries Research 235, 105824.

Lira, A.S., Lucena-Frédou, F., Ménard, F., Frédou, T., Gonzalez, J.G., Ferreira, V., Filho, J.S.R., Munaron, J.-M., Le Loc'h, F., 2021b. Trophic structure of a nektobenthic community exploited by a multispecific bottom trawling fishery in Northeastern Brazil. PloS one 16, e0246491.

Lira, L., Mesquita, B., Souza, M.M.C., Leite, C.A., Leite, Ana Paula de Almeida Farias, A.M., Galvão, C., 2010. Diagnóstico socioeconômico da pesca artesanal do litoral de Pernambuco, Instituto. ed. Instituto Oceanário de Pernambuco, Recife. https://doi.org/10.1017/CBO9781107415324.004

Mancinelli, G., Vizzini, S., 2015. Assessing anthropogenic pressures on coastal marine ecosystems using stable CNS isotopes: State of the art, knowledge gaps, and community-scale perspectives. Estuarine, Coastal and Shelf Science 156, 195–204.

Manso, V. do A.V., Correa, I.C.S., GUERRA, N., 2003. Morfologia e sedimentologia da plataforma continental interna entre as Praias Porto de Galinhas e Campos-Litoral Sul de Pernambuco, Brasil. Pesquisas em geociências 30, 17–25.

Medeiros, C., Kjerfve, B., 1993. Hydrology of a tropical estuarine system: Itamaracá, Brazil. Estuarine, Coastal and Shelf Science 36, 495–515.

Melville, A.J., Connolly, R.M., 2005. Food webs supporting fish over subtropical mudflats are based on transported organic matter not in situ microalgae. Marine Biology 148, 363–371.

Merigot, B., Frédou, F.L., Viana, A.P., Ferreira, B.P., Junior, E. do N.C., da Silva Júnior, C.B., Frédou, T., 2017. Fish assemblages in tropical estuaries of northeast Brazil: A multi-component diversity approach. Ocean & coastal management 143, 175–183.

Nagelkerken, I., Sheaves, M., Baker, R., Connolly, R.M., 2015. The seascape nursery: a novel spatial approach to identify and manage nurseries for coastal marine fauna. Fish and Fisheries 16, 362–371.

Parnell, A.C., Inger, R., Bearhop, S., Jackson, A.L., 2010. Source partitioning using stable isotopes: coping with too much variation. PloS one 5.

Pelage, L., Bertrand, A., Ferreira, B.P., Lucena-Frédou, F., Justino, A.K., Frédou, T., 2021a. Balanced harvest as a potential management strategy for tropical small-scale fisheries. ICES Journal of Marine Science.

Pelage, L., Domalain, G., Lira, A.S., Travassos, P., Frédou, T., 2019. Coastal land use in Northeast Brazil: mangrove coverage evolution over three decades. Tropical Conservation Science 12, 1940082918822411.

Pelage, L., Gonzalez, J.G., Leloch, F., Ferreira, V., Munaron, J.-M., Lucena-Frédou, F., Frédou, T., 2021b. Importance of estuary morphology for ecological connectivity with their adjacent coast: A case study in Brazilian tropical estuaries. Estuarine, Coastal and Shelf Science 107184.

Pereira, S.E., Vinicius, C.M., Alcântara, S.A.C., Marquez, A.H., Silva, G.A.F., Garcia, A.M., 2020. Spatio-Temporal Changes in Basal Food Source Assimilation by Fish Assemblages in a Large Tropical Bay in the SW Atlantic Ocean. Estuaries and Coasts 43, 894–908.

Peterson, B.J., Fry, B., 1987. Stable isotopes in ecosystem studies. Annual review of ecology and systematics 18, 293–320.

Phillips, D.L., Gregg, J.W., 2003. Source partitioning using stable isotopes: coping with too many sources. Oecologia 136, 261–269.

Phillips, D.L., Inger, R., Bearhop, S., Jackson, A.L., Moore, J.W., Parnell, A.C., Semmens, B.X., Ward, E.J., 2014. Best practices for use of stable isotope mixing models in food-web studies. Canadian Journal of Zoology 92, 823–835.

Pinnegar, J.K., Polunin, N.V.C., 1999. Differential fractionation of  $\delta$ 13C and  $\delta$ 15N among fish tissues: implications for the study of trophic interactions. Functional ecology 13, 225–231.

Post, D.M., 2002. Using stable isotopes to estimate trophic position: models, methods, and assumptions. Ecology 83, 703–718.

Prado, M.R. do, Carvalho, D.R. de, Alves, C.B.M., Moreira, M.Z., Pompeu, P.S., 2020. Convergent responses of fish belonging to different feeding guilds to sewage pollution. Neotropical Ichthyology 18.

Quinamo, T. dos S., 2006. Pesca artesanal e meio ambiente em áreas de manguezais no complexo estuarino-costeiro de Itamaracá, Pernambuco: o caso de Itapissuma.

Ramos, J.A.A., Barletta, M., Dantas, D.V., Costa, M.F., 2016. Seasonal and spatial ontogenetic movements of Gerreidae in a Brazilian tropical estuarine ecocline and its application for nursery habitat conservation. Journal of fish biology 89, 696–712.

Riera, P., Richard, P., 1996. Isotopic Determination of Food Sources of Crassostrea gigas Along a Trophic Gradient in the Estuarine Bay of Marennes-Ol éron. Estuarine, Coastal and Shelf Science 42, 347–360.

Ryba, S.A., Burgess, R.M., 2002. Effects of sample preparation on the measurement of organic carbon, hydrogen, nitrogen, sulfur, and oxygen concentrations in marine sediments. Chemosphere 48, 139–147.

Schalk, C.M., Montaña, C.G., Winemiller, K.O., Fitzgerald, L.A., 2017. Trophic plasticity, environmental gradients and food-web structure of tropical pond communities. Freshwater Biology 62, 519–529.

Selleslagh, J., Blanchet, H., Bachelet, G., Lobry, J., 2015. Feeding habitats, connectivity and origin of organic matter supporting fish populations in an estuary with a reduced intertidal area assessed by stable isotope analysis. Estuaries and coasts 38, 1431–1447.

Sheaves, M., Baker, R., Nagelkerken, I., Connolly, R.M., 2015. True value of estuarine and coastal nurseries for fish: incorporating complexity and dynamics. Estuaries and Coasts 38, 401–414.

Silva-Júnior, C.A.B., Mérigot, B., Lucena-Frédou, F., Ferreira, B.P., Coxey, M.S., Rezende, S.M., Frédou, T., 2017. Functional diversity of fish in tropical estuaries: A traits-based approach of communities in Pernambuco, Brazil. Estuarine, Coastal and Shelf Science, ECSA 55 Unbounded boundaries and shifting baselines: estuaries and coastal seas in a rapidly changing world 198, 413–420. https://doi.org/10.1016/j.ecss.2016.08.030

Soares, A., Lira, A.S., Gonzalez, J.G., Eduardo, L.N., Lucena-Frédou, F., Le Loc'h, F., Ferreira, B.P., Frédou, T., 2020. Feeding habits and population aspects of the spotted goatfish, Pseudupeneus maculatus (Perciformes: Mullidae), on the continental shelf of northeast Brazil. Scientia Marina 84, 119–131.

Stock, B.C., Semmens, B.X., 2018. MixSIAR GUI user manual: version 1.0. 2013.

Vasconcelos Filho, A.L., Neumann-Leitão, S., Eskinazi-Leça, E., Schwamborn, R., Oliveira, A.M.E., Paranaguá, M.N., 2003. Trophic interactions between fish and other compartment communities in a tropical estuary in Brazil as indicator of environmental quality. WIT Transactions on Ecology and the Environment 63.

Warry, F.Y., Reich, P., Cook, P.L., Mac Nally, R., Thomson, J.R., Woodland, R.J., 2016. Nitrogen loads influence trophic organization of estuarine fish assemblages. Functional Ecology 30, 1723–1733.

Wenger, A.S., Harvey, E., Wilson, S., Rawson, C., Newman, S.J., Clarke, D., Saunders, B.J., Browne, N., Travers, M.J., Mcilwain, J.L., 2017. A critical analysis of the direct effects of dredging on fish. Fish and Fisheries 18, 967–985.

Whitfield, A.K., 2017. The role of seagrass meadows, mangrove forests, salt marshes and reed beds as nursery areas and food sources for fishes in estuaries. Reviews in Fish Biology and Fisheries 27, 75–110.

# Supplementary Material

Variable	Compartment	p-value		
δ <sup>13</sup> C	Fish	1.457e-06*		
	Copepods	0.002165*		
	POM	0.002165*		
	SOM	0.004329*		
$\delta^{15}N$	Fish	0.0003268*		
	Copepods	0.132		
	POM	0.04113*		
	SOM	0.004329*		
Size	Car.hip	0.01587*		
	Lut.ana	0.004847*		
	Dia.aur	0.004922*		
	c.und	0.02381*		
	Mug.spp	0.0722		
	s.axi	0.01235*		
	o.ogl	0.9372		
	m.fur	0.04		

	Estuary		Coast	
Compartment	δ <sup>13</sup> C	$\delta^{15}N$	δ <sup>13</sup> C	$\delta^{15}N$
MPB	0.1	0.1	-	-
POM	0.4	1	0.1	0.1
SOM	0.2	0.2	0.1	0.2
Ulva	0.4	0.1	-	-
c.dan	0.02381	1	-	-
Сор	0.1	0.1	0.1	0.1
r.man	0.3939	0.1797	-	-
c.rhi	0.1	0.1	-	-
f.sub	0.1	0.1	-	-
DV	0.001463	0.0003996	-	-
0V	-	-	0.5127	0.7
PV	0.03901	0.1	0.1429	0.1429
ZB	0.3347	0.1668	0.8884	0.3704
ZP	0.5127	1	1	0.1

	DV		HV		PV		ZB		
	δ <sup>13</sup> C	$\delta^{15}N$							
ΗV	0.0000*	0.1547							
PV	0.0000*	0.0000*	0.2755	1.0000					
ZB	0.0000*	0.0000*	0.1466	0.9424	0.9838	0.5016			
ZP	0.0402*	0.0000*	0.1409	1.0000	1.0000	1.0000	0.6449	0.4215	

	111/	0) (		70
DV	HV	OV	PV	ZB
DV	110	01	FV	20

	δ <sup>13</sup> C	$\delta^{15}N$								
HV	0.0758	0.5805								
0V	0.8806	0.0109*	0.0374*	0.0010*						
PV	0.4675	0.1700	0.5765	0.0335*	0.3561	0.7267				
ZB	0.5287	0.5376	0.5092	0.1074	0.3059	0.1057	1.0000	1.0000		
ZP	0.0500*	0.6959	1.0000	0.6891	0.0118*	0.0362*	0.6852	0.6054	0.5397	0.9287

Supplementary material 2: Mean and standard deviation of the relative contributions of the organic matter sources in each of the estuaries during the rainy and the dry season.

Season	Basal source	Mean	Standard
		contribution	deviation
Dry	Algae	0.10	0.07
Dry	Mangrove	0.06	0.05
Dry	Microphytobenthos	0.17	0.13
Dry	POM+SOM Coast	0.46	0.11
Dry	POM+SOM Estuary	0.10	0.07
Dry	Seagrass	0.13	0.07
Rainy	Algae	0.16	0.15
Rainy	Mangrove	0.07	0.07
Rainy	Microphytobenthos	0.13	0.10
Rainy	POM+SOM Coast	0.43	0.10
Rainy	POM+SOM Estuary	0.13	0.12
Rainy	Seagrass	0.09	0.06