

## Modeling the Martian HDO cycle with a Global Climate Model during the "dusty" season

Margaux Vals, Franck Montmessin, Loïc Rossi, Ashwin Braude, Franck Lefèvre, Francisco Gonzalez-Galindo, Jean-Yves Chaufray, Anna Fedorova, Juan Alday, François Forget, et al.

### ▶ To cite this version:

Margaux Vals, Franck Montmessin, Loïc Rossi, Ashwin Braude, Franck Lefèvre, et al.. Modeling the Martian HDO cycle with a Global Climate Model during the "dusty" season. Europlanet Science Congress 2022, Sep 2022, Granada, Spain. pp.EPSC2022-451, 10.5194/epsc2022-451. insu-03840870

## HAL Id: insu-03840870 https://insu.hal.science/insu-03840870

Submitted on 6 Nov 2022

**HAL** is a multi-disciplinary open access archive for the deposit and dissemination of scientific research documents, whether they are published or not. The documents may come from teaching and research institutions in France or abroad, or from public or private research centers. L'archive ouverte pluridisciplinaire **HAL**, est destinée au dépôt et à la diffusion de documents scientifiques de niveau recherche, publiés ou non, émanant des établissements d'enseignement et de recherche français ou étrangers, des laboratoires publics ou privés.



EPSC Abstracts Vol. 16, EPSC2022-451, 2022 https://doi.org/10.5194/epsc2022-451 Europlanet Science Congress 2022 © Author(s) 2022. This work is distributed under the Creative Commons Attribution 4.0 License.



# Modeling the Martian HDO cycle with a Global Climate Model during the "dusty" season

**Margaux Vals**<sup>1</sup>, Franck Montmessin<sup>1</sup>, Loïc Rossi<sup>1</sup>, Ashwin Braude<sup>1</sup>, Franck Lefèvre<sup>1</sup>, Francisco Gonzalez-Galindo<sup>2</sup>, Jean-Yves Chaufray<sup>1</sup>, Anna Fedorova<sup>3</sup>, Juan Alday<sup>4,5</sup>, François Forget<sup>6</sup>, Ehouarn Millour<sup>6</sup>, Oleg Korablev<sup>3</sup>, Alexander Trokhimovskiy<sup>3</sup>, and Alexey Shakun<sup>3</sup>

<sup>1</sup>CNRS, Laboratoire ATmosphères, Milieux, Observations Spatiales, Paris, Guyancourt, France (margaux.vals@lmd.jussieu.fr) <sup>2</sup>Instituto de Astrofisica de Andalucia-CSIC, Granada, Spain

<sup>3</sup>Space Research Institute (IKI), Moscow, Russia

<sup>4</sup>AOPP, Oxford University, Oxford, UK

<sup>5</sup>School of Physical Sciences, The Open University, Milton Keynes, UK

<sup>6</sup>Laboratoire de Météorologie Dynamique, Paris, France

#### Abstract

The D/H ratio measured in the Martian atmosphere gives an estimation of the planet's water escape rate. We present here a global circulation model including the water isotope HDO and the main physical processes of fractionation. Modeling the D/H cycle accompanies the recent measurements from the ACS spectrometer onboard the orbiter TGO. The comparison between the model outputs and the TGO/ACS observations reveal some discrepancies, in particular during the second half of the martian year, when the escape is supposed to be the most efficient. The present work aims at studying these main differences.

#### Introduction

The high value of the Martian D/H ratio, derived from the HDO/H<sub>2</sub>O abundance ratio, in comparison to that of the Earth's oceans[1],[2],[3],[4], is an indicator of the large escape of water from Mars over time. Apart from the mass difference between both isotopes, the differential escape of H and D comes from the preferential photolysis of H<sub>2</sub>O over HDO[5] and the preferential condensation of HDO over H<sub>2</sub>O [6],[7],[8]. The NOMAD and ACS instruments onboard ExoMars Trace Gas Orbiter (TGO) have recently provided unprecedented observations of vertical variations in HDO abundance and D/H ratio in the martian atmosphere [9],[10],[11],[12], motivating model development [13],[14]. In particular, TGO data cover the second half ("dusty season") of martian year (MY) 34, which includes a Global Dust Storm (GDS) (Ls 180°-230°) and a regional dust storm (Ls 315°-330°). These dust events have been proven to be of particular importance in the hydrogen escape inventory [12],[15],[16],[17],[18].

#### **HDO modeling**

The D/H ratio measured in the Martian atmosphere gives an estimation of the planet's water escape rate. We present here a global circulation model including the water isotope HDO and the main physical processes of fractionation. Modeling the D/H cycle accompanies the recent measurements

from the ACS spectrometer onboard the orbiter TGO. The comparison between the model outputs and the TGO/ACS observations reveal some discrepancies, in particular during the second half of the martian year, when the escape is supposed to be the most efficient. The present work aims at studying these main differences. Based on Montmessin et al. 2005[19], Rossi et al. 2021[13] have introduced the HDO cycle in the Mars Planetary Climate Model (Mars PCM), formely known as the LMD Mars Global Climate Model[20]. Vals et al. 2022[21] have recently adapted these implementations to the complete representation of the water ice clouds, including the radiative effect of clouds[22] and microphysics, the latter allowing the modeling of supersaturation[23]. The effect of kinetics in the fractionation by condensation has also been included, as has the photodissociation of HDO and the photochemical reactions of the deuterated species [24],[25],[26]. Rossi et al. 2022[27] have used the improved model to compare with TGO/ACS/MIR retrievals of D/H profiles[28] and revealed some discrepancies, which account for the challenge of reproducing the D/H cycle, depending on key components of the Martian atmosphere such as the water and dust cycles.

#### **Preliminary results**

By comparing the simulations and the observations, we particularly notice an overestimation by the model of water vapor above  $\Box 60$  km occuring near the GDS in MY34, and an underestimation near perihelion in the southern hemisphere (see Figure 1). The difference in water vapor vertical distribution has a direct impact on the D/H profiles (see Figures 2 and 3). In this work, we want to analyse these differences to eventually propose some model improvements. Further comparisons and results for MY34 and 35 will be shown at the conference.

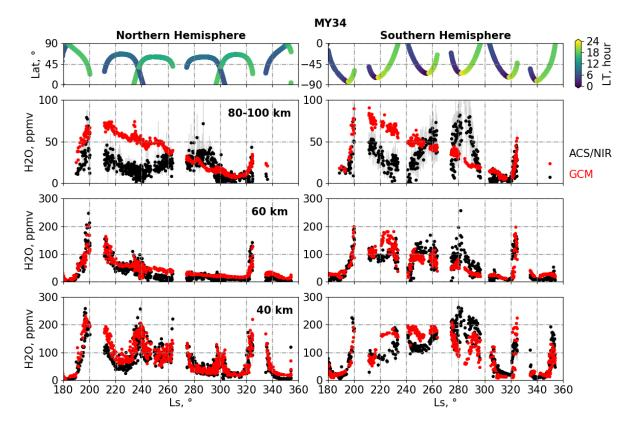


Figure 1: Water vapor volume mixing ratio in ppmv as measured by TGO/ACS/NIR[16] (black) and as computed by the model (red) at different altitude ranges.

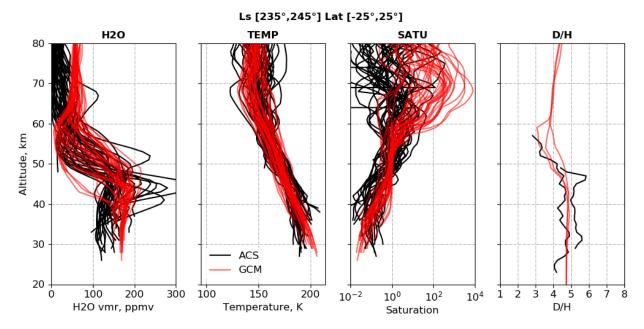


Figure 2: Water vapor volume mixing ratio, temperature and saturation as measured by TGO/ACS/NIR[16], and D/H profiles as measured by TGO/ACS/MIR[28] (black) and as computed by the model (red) during MY34 between solar longitudes 235°, 245° and latitudes -25°N, 25°N.

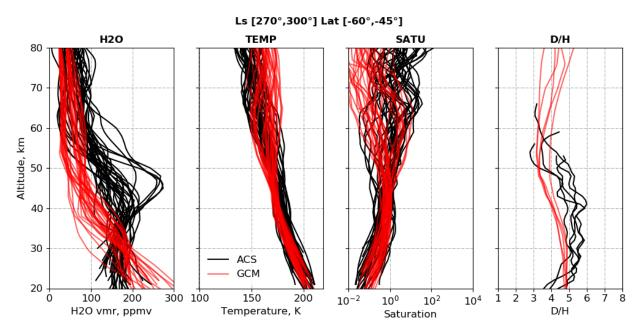


Figure 3: Same layout as Figure 2 between solar longitudes 270°, 300° and latitudes -60°N, 45° N.

#### References

- [1] Owen et al.: Science, 240 (4860), 1767-1770, 1988
- [2] Encrenaz et al.: A&A, 612 , A112, 2018.
- [3] Krasnopolsky: Icarus, 257, 377 386, 2015
- [4] Villanueva et al.: Science, 348 (6231), 218-221, 2015.
- [5] Cheng et al.: Geophysical Research Letters, 26 (24), 3657-3660, 1999

- [6] Krasnopolsky: Icarus, (2), 597-602, 2000.
- [7] Fouchet et al.: Icarus, 144 , 114-123, 2000.
- [8] Bertaux et al.: Journal of Geophysical Research: Planets, 106 (E12), 32879-32884, 2001.
- [9] Vandaele et al.: Space Science Reviews, 214 (5), 80, 2018.
- [10] Vandaele et al.: Nature, 568 (7753), 521-525, 2019.
- [11] Korablev et al.: Space Science Reviews, 214, 7, 2018.
- [12] Korablev et al.: Nature, 568 (7753), 517-520, 2019.
- [13] Rossi et al.: grl , 48 (7), e90962, 2021.
- [14] Daerden et al.: Journal of Geophysical Research (Planets), 127 (2), e07079, 2022.
- [15] Aoki et al.: Journal of Geophysical Research (Planets), 124 (12), 3482-3497, 2019.
- [16] Fedorova et al.: Science, 367 (6475), 297-300, 2020.
- [17] Neary et al.: Geophysical Research Letters, 47 (7), e84354, 2020.
- [18] Chaffin et al.: Nature Astronomy, 5, 1036-1042, 2021.
- [19] Montmessin et al.: Journal of Geophysical Research, 2005.
- [20] Forget et al.: JGR, 104:24,155-24,176, 1999.
- [21] Vals et al.: Journal of Geophysical Research (Planets), under revision, 2022.
- [22] Madeleine et al. : Geophys. Res. Lett., 39 , 23202, 2012.
- [23] Navarro et al.: Journal of Geophysical Research (Planets), 2014.
- [24] Lefèvre et al.: Journal of Geophysical Research (Planets), 126 (4), 2021.
- [25] Cheng et al.: Journal of Chemical Physics, 120 (1), 224-229, 2004.
- [26] Chung et al.: Nuclear Instruments and Methods in Physics Research A, 467 (2002), 1572-1576, 2001.
- [27] Rossi et al.: Journal of Geophysical Research (Planets), under revision, 2022.
- [28] Alday et al.: Nature Astronomy, 5, 943-950, 2021.